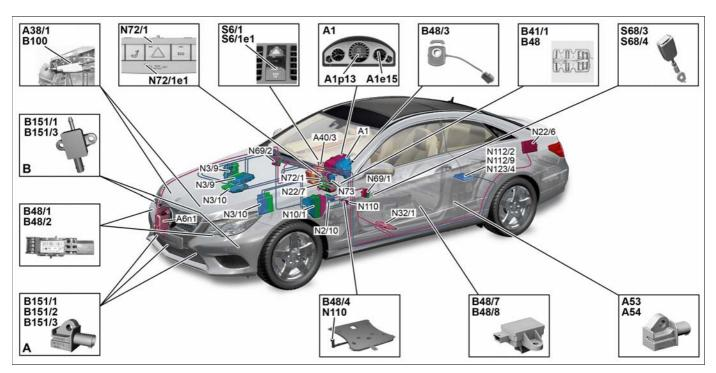
## Model 207.3/4

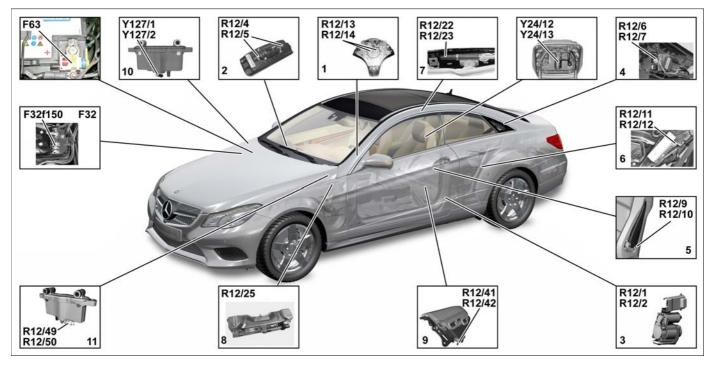


P91.60-5078-79

## Shown here is model 207.3

| A1     | Instrument cluster  | N3/9    | CDI control unit (with diesel engine, with engine 642 positioned on right, with engine 651 positioned at center)                                 |
|--------|---|---------|--|
| A1e15  | Supplemental restraint system indicator lamp  | N3/10   | ME-SFI [ME] control unit (with gasoline engine, with engine 271, 274, 276 located at left, with engine 272, 273, 278 located at center)          |
| A1p13  | Multifunction display   | N10/1   | Front SAM control unit with fuse and relay module  |
| A6n1   | Stationary heater control unit (with CODE 228 (Stationary heater))  | N22/6   | Rear control unit  |
| A38/1  | Pedestrian protection Hall sensor + ATA [EDW] engine<br>hood switch (with CODE U60 (Active engine hood<br>(Pedestrian protection)))             | N22/7   | Automatic air conditioning control and operating unit  |
| A40/3  | COMAND controller unit (with code 347 (Mercedes-<br>Benz emergency call system))  | N32/1   | Driver seat control unit (with code (275) Memory package)  |
| A53    | Left sidebag sensor   | N69/1   | Left front door control unit   |
| A54    | Right sidebag sensor  | N69/2   | Right front door control unit  |
| B41/1  | Front passenger seat occupancy recognition (except CODE U18 (Automatic child seat recognition ACSR [AKSE]) and except CODE U10 (Automatic front | N72/1   | Upper control panel control unit   |
|        | passenger airbag shutoff))  |         |  |
| B48    | Front passenger seat occupied recognition and ACSR [AKSE] (with CODE U18 (Automatic child seat recognition (ACSR [AKSE]))                       | N72/1e1 | Automatic child seat recognition warning lamp (as of 01.06.2013)   |
| B48/1  | Left frontal acceleration sensor  | N73     | Electronic ignition switch control unit  |
| B48/2  | Right frontal acceleration sensor   | N110    | Weight sensing system (WSS) control unit (with CODE U10 (Automatic front passenger airbag shutoff))  |
| B48/3  | Belt tension sensor (with code U10 (Automatic front passenger airbag shutoff))  | N112/2  | Telematics services communications module (with CODE 350 (eCall Europe emergency call system))   |
| B48/4  | Seat occupied recognition pressure sensor (with code U10 (Automatic front passenger airbag shutoff)) (up to 31.05.2013)                         | N112/9  | HERMES control unit (with code 360 (HERMES UMTS) or with code 362 (HERMES LTE))  |
| B48/7  | Left front door pressure sensor   | N123/4  | Emergency call system control unit (with code 359 (TELEAID emergency call system) (up to 31.05.2013) or code 348 (Emergency call/assist system)) |
| B48/8  | Right front door pressure sensor  | S6/1    | Instrument panel switch group (up to 31.05.2013)   |
| B100   | Pedestrian protection Hall sensor (with CODE U60  | S6/1e1  | Automatic child seat recognition warning lamp (up to   |
| 2,00   | (Active engine hood (Pedestrian protection)))   | 30/101  | 31.05.2013)  |
| B151/1 | Left front bumper pedestrian protection sensor (with CODE U60 (Active engine hood (Pedestrian protection)))                                     | S68/3   | Driver seat belt buckle restraint system switch  |

| B151/2 | Center front bumper pedestrian protection sensor (with code U60 (Active engine hood (Pedestrian protection))) (up to 31.05.2013) | S68/4 | Front passenger seat belt buckle restraint system switch                    |
|--------|--|-------|---|
| B151/3 | Right front bumper pedestrian protection sensor (with CODE U60 (Active engine hood (Pedestrian protection)))                     | Α     | With code U60 (Active engine hood (pedestrian protection)) up to 31.05.2013 |
| N2/10  | Supplemental restraint system control unit   | В     | With code U60 (Active engine hood (pedestrian protection)) as of 01.06.2013 |

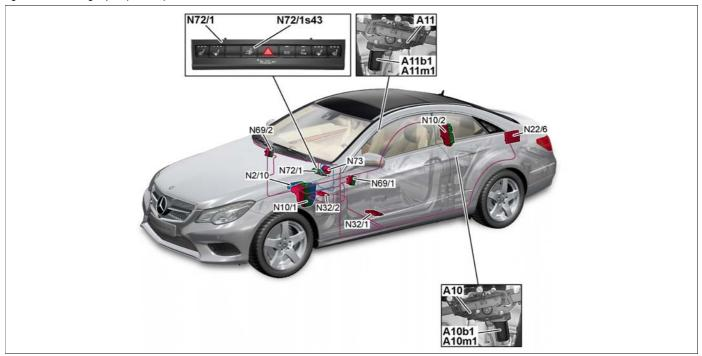


P91.60-4450-79

# Shown here is model 207.3

| 1       | Driver airbag   | R12/7  | Right rear emergency tensioning retractor squib  |
|---------|---|--------|--|
| 2       | Front passenger airbag  | R12/9  | Driver sidebag squib (model 207.3)   |
| 3       | Front ETR   | R12/10 | Front passenger sidebag squib (model 207.3)  |
| 4       | Rear emergency tensioning retractor   | R12/11 | Left rear sidebag squib (with code 293 (Sidebags in rear))   |
| 5       | Sidebag (model 207.3)   | R12/12 | Right rear sidebag squib (with code 293 (Sidebags in rear))  |
| 6       | Rear sidebag unit (with code 293 (Sidebags in rear))  | R12/13 | Driver airbag squib 1  |
| 7       | Windowbag unit (model 207.3)  | R12/14 | Driver airbag squib 2  |
| 8       | Kneebag unit  | R12/22 | Left windowbag squib (model 207.3)   |
| 9       | Pelvis airbag unit (with code 291 (PELVIS AIRBAG<br>(PELVISBAG)))                                     | R12/23 | Right windowbag squib (model 207.3)  |
| 10      | Engine hood lifter unit (with code U60 (Active engine hood (pedestrian protection)) up to 31.05.2013) | R12/25 | Driver kneebag squib   |
| 11      | Engine hood lifter unit (with code U60 (Active engine hood (pedestrian protection)) as of 01.06.2013) | R12/41 | Driver pelvis airbag squib (with code 291 (PELVIS<br>AIRBAG (PELVISBAG)))                                    |
| F32     | Front electrical prefuse box  | R12/42 | Front passenger pelvis airbag squib (with code 291 (PELVIS AIRBAG (PELVISBAG)))                              |
| F32f150 | Pyrofuse 150 (except code B03 (ECO start/stop function))  | R12/49 | Left active engine hood squib (with code U60 (Active engine hood (Pedestrian protection)) as of 01.06.2013)  |
| F63     | Pyrofuse (with CODE B03 (ECO start/stop function))  | R12/50 | Right active engine hood squib (with code U60 (Active engine hood (Pedestrian protection)) as of 01.06.2013) |
| R12/1   | Driver ETR [GUS] squib  | Y24/12 | Driver seat NECK-PRO head restraint solenoid   |
| R12/2   | Front passenger ETR [GUS] squib   | Y24/13 | Front passenger seat NECK-PRO head restraint solenoid  |
| R12/4   | Front passenger airbag squib 1  | Y127/1 | Left rear engine hood lifter (with code U60 (Active engine hood (pedestrian protection)) up to 31.05.2013)   |
| R12/5   | Front passenger airbag squib 2  | Y127/2 | Right rear engine hood lifter (with code U60 (Active engine hood (pedestrian protection)) up to 31.05.2013)  |
| R12/6   | Left rear emergency tensioning retractor squib  |        |  |

i Model 207.4 Instead of the sidebag units and the windowbag units, the head/ thoraxbag units are installed with the left head/thoraxbag squib (R12/39) and the right head/thoraxbag squib (R12/40). Roll bars are integrated into the rear head restraints. These are extended by the ignition of the left roll bar airbag squib (R12/45) and right roll bar airbag squib (R12/46).



P91.45-2032-79

## Belt extender, shown on model 207.3

| A10   | Seat belt extender on left                        | N22/6    | Rear control unit                       |
|-------|---|----------|---|
| A10b1 | Left belt extender Hall sensor                    | N32/1    | Driver seat control unit                |
| A10m1 | Left belt extender electric motor                 | N32/2    | Front passenger seat control unit       |
| A11   | Seat belt extender on right                       | N69/1    | Left front door control unit            |
| A11b1 | Right belt extender Hall sensor                   | N69/2    | Right front door control unit           |
| A11m1 | Right belt extender electric motor                | N72/1    | Upper control panel control unit        |
| N2/10 | Supplemental restraint system control unit        | N72/1s43 | Belt extender button                    |
| N10/1 | Front SAM control unit with fuse and relay module | N73      | Electronic ignition switch control unit |
| N10/2 | Rear SAM control unit with fuse and relay module  |          |   |

| Component description for instrument cluster | A1                               | GF54.30-P-6000CA |
|--|----------------------------------|------------------|
| Stationary heater control unit, component    | Model 207.3/4                    | GF83.70-P-4066CA |
| description                                  | with code 228 (Auxiliary heater) |                  |
| ·  | A6n1                             |                  |

|  | T  |  |
|--|--|--|
| Component description for COMAND controller unit   | Model 207 as of 9/1/14 up to 3/1/15 up to model year 2016 with code 347 (Mercedes-Benz emergency call system)                        | GF82.85-P-3136CAB                      |
|  | with code 526 (COMAND with single DVD drive (without navigation)) Model 207 up to 3/1/15 as of model year 2013 up to model year 2016 |  |
|  | with code 347 (Mercedes-Benz emergency call system) with code 512 (COMAND APS with DVD   |  |
|  | changer) Model 207 up to 3/1/15  |  |
|  | as of model year 2013 up to model year 2016 with code 347 (Mercedes-Benz emergency   |  |
|  | call system) with code 527 (COMAND APS with single DVD drive (with navigation)) Model 207 up to 8/31/14                              |  |
|  | as of model year 2013<br>with code 347 (Mercedes-Benz emergency<br>call system)<br>with code 528 (COMAND with DVD changer)           |  |
|  | A40/3 Model 207 as of 3/2/15   | GF82.85-P-3136CAC                      |
|  | as of model year 2016 with code 347 (Mercedes-Benz emergency call system)  | GF02.03-F-3130CAC                      |
|  | with code 531 (COMAND APS) A40/3   |  |
| Supplemental restraint system control unit, component description  | N2/10  | GF91.60-P-4080CAM                      |
| Component description for CDI control unit   | Model 207.3/4 with engine 642.8<br>N3/9  | GF07.16-P-6000OG                       |
| Component description for ME-SFI (ME)  | Model 207.3/4 with engine 651.9<br>N3/9<br>Model 207.3/4 with engine 271.8   | GF07.16-P-6000OM<br>GF07.61-P-6000MG   |
| control unit   | N3/10 Model 207.3/4 with engine 272.9 (except  | GF07.61-P-6000MI                       |
|  | 272.984)<br>N3/10  |  |
|  | Model 207.3/4 with engine 272.984<br>N3/10   | GF07.61-P-6000MIE                      |
|  | Model 207.3/4 with engine 273.9<br>N3/10   | GF07.61-P-6000ML                       |
|  | Model 207.3/4 with engine 274.9<br>N3/10<br>Model 207.3/4 with engine 276.8  | GF07.61-P-6000MRB<br>GF07.61-P-6000MMP |
|  | as of model year 2014<br>N3/10   | CI O7.011 GOODININI                    |
|  | Model 207.3/4 with engine 276.9<br>N3/10   | GF07.61-P-6000MM                       |
|  | Model 207.3/4 with engine 278.9<br>N3/10   | GF07.61-P-6000MMA                      |
| Component description for front SAM control unit with fuse and relay module  | N10/1  | GF54.21-P-6070CA                       |
| Component description for rear SAM control unit with fuse and relay module  Rear control unit, component description | N10/2<br>N22/6   | GF54.21-P-6030CA<br>GF54.21-P-4134CA   |
| Component description for automatic air  | Model 207.3/4  | GF83.40-P-3000CAA                      |
| conditioning control and operating unit  | except code 581 (Automatic air conditioning)<br>N22/7<br>Model 207.3/4   | GF83.40-P-3000CAB                      |
|  | with code 581 (Automatic air conditioning) N22/7   |  |
| Component description for driver seat control unit   | Model 207.3/4<br>with code 275 (Memory package)<br>N32/1   | GF91.29-P-5231CA                       |
| Component description for front passenger seat control unit  | Model 207.3/4<br>with code 242 (Front passenger seat,<br>electrically adjustable with memory function)<br>N32/2                      | GF91.29-P-5241CA                       |
| Component description for left front door control unit   | N69/1  | GF72.29-P-6001CA                       |
| Component description for right front door control unit  | N69/2  | GF72.29-P-6009CA                       |
| Upper control panel control unit, component description  Component description for the electronic                    | N72/1<br>N73   | GF54.21-P-6040CA<br>GF80.57-P-6001CA   |
| ignition lock control unit   | IN/ U  | GI-00.97-P-000TCA                      |

|  | with code U10 (Automatic seat occupancy recognition and child seat recognition) N110       |   |
|--|--|---|
| Telematics services communications module, component description | Model 207 up to model year 2017 with code 350 (Ecall emergency call system, Europe) N112/2 | GF82.85-P-0220CAM   |
| HERMES control unit, component description                       | Model 207 with code 360 (HERMES UMTS) Model 207 with code 362 (HERMES LTE) N112/9          | GF82.85-P-0221CA  |
| Component description for emergency call system control unit     | with code 348 (Emergency call/assistant  | GF82.95-P-3212CAU<br>GF82.95-P-3212CAV  |
| Table of contents for function description of                    | N123/4   | GF91.60-P-0996CAM   |
|  | HERMES control unit, component description  Component description for emergency call       | component description  up to model year 2017 with code 350 (Ecall emergency call system, Europe) N112/2  HERMES control unit, component description with code 360 (HERMES UMTS) Model 207 with code 362 (HERMES LTE) N112/9  Component description for emergency call system control unit  Model 207 with code 362 (HERMES LTE) N112/9  Model 207 up to model year 2013 with code 359 (TELE AID emergency call system) N123/4 Model 207 as of model year 2013 up to model year 2017 with code 348 (Emergency call/assistant system) N123/4  Table of contents for function description of |