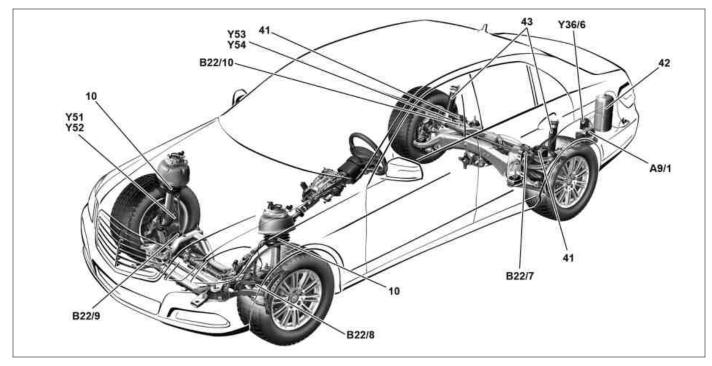
MODEL 212

with CODE 488 (Steel/air suspension)

with CODE 489 (AIRMATIC (air suspension with continuous damper adjustment))



P32.22-2459-09

Shown on model 212 with code (489) AIRmatic (air suspension with continuous damper adjustment)


A9/1

Y36/6

- 41 Air spring
- 42 Central reservoir (pressure reservoir)

AIRMATIC compressor AIRMATIC valve unit

- 6 Steering knuckle
- 8 Top screw/bolt
- 9 Screws/bolts
- 10 Cover
- 40 Air suspension strut
- 40a Pressure line



- 3
- Brake caliper Spring control arm 6

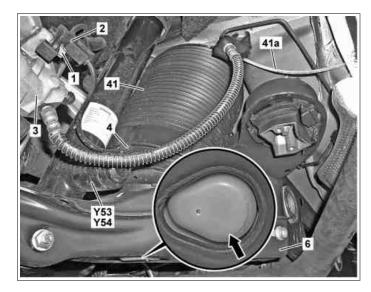
Central reservoir (pressure reservoir) Pressure line connection Nuts

Air spring 41


42

42a 42b

41a Pressure line



P32.22-2461-11



P32.22-2464-01

XX	Remove/install		
i	Notes on AIRmatic		AH32.22-P-1000-02EW
1	Open engine hood and raise to vertical position		
2	Remove cover (10) over suspension strut tower	i Wait for approximately 10 to 15 minutes after spraying the leakage detection spray. This allows smaller leaks to be detected (bubbles form). Larger leaks can be seen immediately.	
	Check		
3	Check pressure line connections (40a) on front air suspension struts (40)	Leak detection spray for USA	*BR00.45-Z-1004-03A
		Leak detection spray	*BR00.45-Z-1002-03A
		Mm Pressure line to front suspension strut/ valve unit	*BA32.22-P-1011-03E
		🕱 Knife	*000589122800
		Socket wrench bit	
		Use leakage detection spray to check for leakages, if necessary:	
		↓	
		Repair AIRmatic pressure line connection.	AR32.22-P-2001-02SX
4	Raise vehicle using the vehicle lift and secure in place		AR00.60-P-0100EWS
4	Check		
5	Check pressure line connections (41a) on air springs (41)	Leak detection spray for USA	BR00.45-Z-1004-03A
		Leak detection spray	BR00.45-Z-1002-03A
		Mm Pressure line to air suspension/valve unit	*BA32.22-P-1010-03E
		Socket wrench bit	
		S Knife	*000589122800
		Use leakage detection spray to check for leakages, if necessary:	

		Repair AIRmatic pressure line connection.	
			AR32.22-P-2001-02SX
6	Create access to central reservoir (42) for leak test		AR32.22-P-2017EW
4	Check		
7	Check pressure line connection (42a) on central reservoir (42)	Leak detection spray for USA	BR00.45-Z-1004-03A
		Leak detection spray	BR00.45-Z-1002-03A
		M Pressure line, pressure reservoir to pressure reservoir	*BA32.22-P-1008-03E
		S Knife	*000589122800
		Socket wrench bit	
		Use leakage detection spray to check for	
		leakages, if necessary:	
		↓ Repair AIRmatic pressure line connection.	
			AR32.22-P-2001-02SX
8	Create access to AIRMATIC compressor (A9/1) for leak test		AR32.22-P-2001EW
4	Check		
9	Check pressure line connections on AIRMATIC compressor (A9/1)	Leak detection spray for USA	BR00.45-Z-1004-03A
		Leak detection spray	BR00.45-Z-1002-03A
		M Pressure line to compressor/valve unit	*BA32.22-P-1007-03E
		Socket wrench bit	
		S Knife	*000589122800
		Use leakage detection spray to check for leakages, if necessary:	
		↓ Repair AIRmatic pressure line connection.	
			AR32.22-P-2001-02SX
10	Create access to AIRmatic valve unit (Y36/6) for leak test		AR32.22-P-2015EW
4	Check		
11	Check pressure line connections on AIRMATIC valve unit (Y36/6)	Leak detection spray for USA	BR00.45-Z-1004-03A
		Leak detection spray	BR00.45-Z-1002-03A
		Mm Pressure line, pressure reservoir to valve	*BA32.22-P-1009-03E
		unit	
		S Knife	*000589122800
		Socket wrench bit	
		Use leakage detection spray to check for leakages, if necessary:	
		↓ Repair AIRmatic pressure line connection.	
			AR32.22-P-2001-02SX
12	Install in the reverse order		

Nm Air suspension

Number	Designation	MODEL 212
BA32.22-P-1007-03E	Pressure line to compressor/valve unit Nm	3,5 (±0,5)

Nm Air suspension

Number	Designation	MODEL 212
BA32.22-P-1011-03E	Pressure line to front suspension strut/valve unit Nm	2 (+0,5)

Nm Air suspension

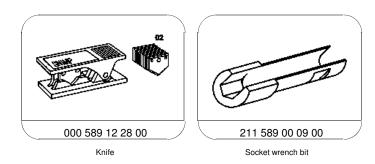
Number	Designation	MODEL 212
BA32.22-P-1008-03E	Pressure line, pressure reservoir to pressure reservoir Nm	5 (+0,5)

Nm Air suspension

Number	Designation		MODEL 212
BA32.22-P-1009-03E	Pressure line, pressure reservoir to valve unit Nn	n	2 (+0,5)

Nm Air suspension

Number	Designation	MODEL 212
BA32.22-P-1010-03E	Pressure line to air suspension/valve unit Nm	2 (+0,5)



Repair materials

Number	Designation	Order number	
BR00.45-Z-1002-03A	Leak detection spray	Christof Fischer GmbH, Augsburger Strasse 289-293, 70327 Stuttgart Germany Tel. +49 711 30502-0 Fax +49 711 30502-10 www.kaeltefischer.de	
BR00.45-Z-1004-03A	R00.45-Z-1004-03A Leakage detection spray for USA	LIQUI MOLY Gary Boyd 1820 Clark Avenue Long Beach, CA 90815 USA Phone +1 562 5975519 Fax: +1 562 5975269 www.liqui-moly.com	