MODEL 212.0/1

with CODE 488 (Steel/air suspension)

MODEL 212.0/1

with CODE 489 (AIRMATIC)

MODEL 212.2 MODEL 218

with CODE 488 (Steel/air suspension)


MODEL 218


with CODE 489 (AIRMATIC)

7 Electrical connector

8 Nuts9 Bracket10 Cover

Y36/6 AIRmatic valve unit

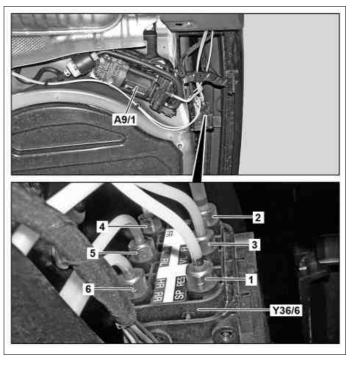




P61.45-2050-01 P32.22-2467-01

Pressure line connections

1	Pressure line connection
2	Pressure line connection
3	Pressure line connection
4	Pressure line connection
5	Pressure line connection
6	Pressure line connection
A9/1	AIRmatic compressor
Y36/6	AIRmatic valve unit



P32.22-2460-12

⚠ Danger!		No parts of the body or limbs should be within the operating range of the mechanism when moving components.	AS00.00-Z-0009-01A
⚠ Danger!	Risk of death caused by vehicle slipping or toppling off of the lifting platform.	Align vehicle between vehicle lift columns and position the four support plates at the vehicle lift support points specified by the vehicle manufacturer.	AS00.00-Z-0010-01A
(1)	Notes on AIRmatic		AH32.22-P-1000-02EW
XX	Remove/install		
1	Drain AIRmatic or steel/air suspension using diagnostic system		
⊯ AD			AD00.00-P-2000-04A

	D (40)	NODEL 040 0/4	
2	Remove cover (10)	MODEL 212.0/1 with CODE 488 (Steel/air suspension) MODEL 212.0/1	
		with CODE 489 (AIRMATIC) MODEL 212.2	
		MODEL 218.3	
		with CODE 488 (Steel/air suspension) MODEL 218.3	
		with CODE 489 (AIRMATIC)	
3	Detach electrical connection (7) from AIRmatic valve unit (Y36/6)		
4	Detach pressure lines to pressure line connections (1, 2, 3, 4, 5, 6) from AIRmatic	(1)	
	valve unit (Y36/6)	Note assignment and color coding on pressure line connections (1, 2, 3, 4, 5, 6) and the	
		AIRmatic valve unit (Y36/6). Otherwise, the AIRmatic or the steel/air	
		suspension function may be impaired.	
		Pressure line to compressor/valve unit	*BA32.22-P-1007-03E
		Pressure line, pressure reservoir to valve unit	*BA32.22-P-1009-03E
		Nm Pressure line to air suspension/valve unit	*BA32.22-P-1010-03E
		Nm Pressure line to front suspension strut/	*BA32.22-P-1011-03E
		valve unit Socket wrench bit	*211589000900
			*140589000300
5	Line quitable etch pluge to each off proceure	Box wrench bit	140303000300
5	Use suitable stop plugs to seal off pressure line connections (1, 2, 3, 4, 5, 6) of pressure lines		
6	Unscrew nuts (8) and remove AIRmatic valve unit (Y36/6)	Nut, valve unit bracket to body	*BA32.22-P-1004-03E
7	Remove bracket (9) from AIRmatic valve unit (Y36/6)	When replacing the AIRmatic valve unit (Y36/6).	
		Bolt, valve unit bracket to valve unit	*BA32.22-P-1003-03E
8	Install in the reverse order		
9	Read out fault memory using the diagnostic system and delete if necessary		
⊯ AD	System and delete ii meededary		AD00.00-P-2000-04A
4	Check		
10	Check AIRmatic or steel/air suspension for leaktightness	MODEL 212 with CODE 488 (Steel/air suspension) MODEL 212 with CODE 489 (AIRMATIC)	AR32.22-P-8100EW
		MODEL 218 with CODE 488 (Steel/air suspension) MODEL 218 with CODE 489 (AIRMATIC)	AR32.22-P-8100EL
⚠ Danger!	Risk of accident from vehicle starting off by itself when engine running. Risk of injury (bruises and burns) resulting from working on the engine while it is being started or when it is running.	Secure vehicle to prevent it from starting off by itself. Wear closed and snug-fitting work clothes. Do not touch hot or rotating parts.	AS00.00-Z-0005-01A
11	Perform engine test run and check AIRmatic or steel/air suspension for proper operation		

Nm Air suspension

Number	Designation		MODEL 212	MODEL 218
BA32.22-P-1003-03E	Bolt, valve unit bracket to valve unit	٧m	4	4

Nm Air suspension

Number	Designation		MODEL 212	MODEL 218
BA32.22-P-1004-03E	Nut, valve unit bracket to body	1	5	6

Nm Air suspension

Number	Designation	MODEL 212	MODEL 218
BA32.22-P-1007-03E	Pressure line to compressor/valve unit Nm	$3,5 (\pm 0,5)$	3,5 (±0,5)

Nm Air suspension

Number	Designation	MODEL 212	MODEL 218
BA32.22-P-1009-03E	Pressure line, pressure reservoir to valve unit Nm	2 (+0,5)	2 (+0,5)

Nm Air suspension

Number	Designation		MODEL 212	MODEL 218
BA32.22-P-1010-03E	Pressure line to air suspension/valve unit	Nm	2 (+0,5)	2 (+0,5)

Nm Air suspension

Number	Designation	MODEL 212	MODEL 218
BA32.22-P-1011-03E	Pressure line to front suspension strut/valve unit Nm	2 (+0,5)	2 (+0,5)

