
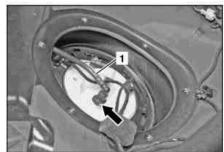
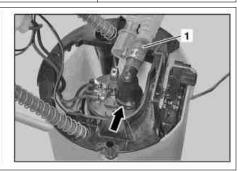
AR47.20-P-5510-01EW	Disconnect fuel line, stick together		
⚠ Danger!	Risk of explosion caused by fuel igniting, risk of poisoning caused by inhaling and swallowing fuel and risk of injury to eyes and skin caused by contact with fuel	No fire, sparks, open flames or smoking. Pour fuels only into suitable and appropriately marked containers. Wear protective clothing when handling fuel.	AS47.00-Z-0001-01A









P47.25-2100-07

## Vehicle with gasoline engine







P47.25-2101-07

## Vehicle with diesel engine Detach fuel line (1)

i Before removal, the work environment must be carefully cleaned.

Press lock for fuel line (1) by hand or with a screwdriver in the direction of the arrow and detach fuel line (1) from fitting or fuel line.

## 1 Fuel pipeInstall fuel line (1)

Fuel pipe

Place fuel line (1) on fitting or fuel line.

Check for correct locking by pulling on the connector.