2022 E-Class Wagon Order Guide



Table of Contents

1	General Information
2	What's New
3	Models
4	Equipment
4.1	Standard Equipment
4.2	Exterior Paint Colors
4.3	Wheels
4.4	Interior Upholstery
4.6	Interior Trims
4.7	Packages
4.8	Options
4.9	Specifications
5	Options In Detail
6	Gallery

General Information

Important Note

The information presented in this guide is based on the most current information available and is intended for internal use only. Mercedes-Benz reserves the right to make changes at any time, without notice, to colors, materials, equipment, special specifications and models.

Pricing may not yet be finalized for some models or options.

Due to variances among monitors and printers the colors that appear on your screen and printouts may not be exact.

For illustrative purposes, some images may show vehicles with European Specification.

Revision History

Date	Description
02/23/2021	Initial draft published

What's New

General Updates

• All-Terrain model replaces previous wagon

Models



E450S4 (213.260)

- MSRP: TBD
- Automatic Transmission: 9G-TRONIC 9-Speed Automatic Transmission
- Acceleration 0-60 mph (sec): TBD
- Engine: 3.0L inline-6 turbo w/ EQ Boost
- Power (hp): 362
- Torque (lb-ft): 369
- Launch Date: Late 2021

Standard Equipment

E450S4

Performance & Handling			
• 3.0L Inline-6 Turbo Engine w/ EQ Boost	• 9G-TRONIC 9-Speed Automatic Transmission		
• 19" Mercedes-Benz Wheels	• DYNAMIC SELECT Driving Programs w/ "Offroad" and "Offroad +"		
• AIR BODY CONTROL Adaptive Air Suspension is now standard	Driving Modes		
	 U29 Perforated front brake discs & front brake calipers w/ "Mercedes- Benz" lettering 		
Comfort & Convenience			
• 115V AC Power Outlet	• 12.3" Center Display w/ Touchscreen		
• 12.3" Digital Instrument Cluster now standard	• 64-Color Ambient Lighting		
Auto-Dimming Driver-Side and Rearview Mirrors	Bluetooth Connectivity		
Dual-Zone Automatic Climate Control	 Folding Rear-Facing 3rd Row Seats 		
HomeLink® Garage door opener	• KEYLESS-GO® Comfort Package (including: HANDS-FREE ACCESS		
• KEYLESS START	(delayed) and KEYLESS-GO)		
Mercedes me connect	 Memory Package (Driver & Passenger Seat) 		
 Power front seats with 3-position memory and 4-way lumbar support 	Power folding mirrors		
Rearview camera	Power Tilt/Sliding Sunroof		
• Split folding rear seats (40/20/40)	 Smartphone integration with Apple CarPlay[™] & Android Auto 		
Power liftgate	Storage Package		
 New Generation Steering Wheel with Capacitive Touch Control Buttons 	 MBUX Infotainment System with Navigation and "Hey Mercedes" functionality 		
 Heated front seats now standard 	New Generation Touchpad		
• 2 USB-C Ports	USB-C Adapter Cable		
Safety & Security			

• Active Brake Assist

• ATTENTION ASSIST®

- Blind Spot Assist
- Crosswind Assist
- Parking Damage Detector
- PRE-SAFE Sound

• Car-to-X-Communication

• LED Headlamps and Taillamps

• **PRE-SAFE**®

• Tire pressure monitoring system




2022 E-Class Wagon 03/23/2021 17:12:07

6

Paint


Non-Metallic Paints




040 - Black

149 - White

Metallic Paints



197 - Obsidian Black





922 - Cirrus Silver

992 - Selenite Grey


595 - Nautical Blue

designo Paints



996 - designo Cardinal Red

799 - designo Diamond White



297 - designo Selenite Grey Magno

Code	Description	Availability	Price
040	Black	All Models	\$0
149	White	All Models	\$0
197	Obsidian Black	All Models	\$750
922	Cirrus Silver	All Models	\$750
992	Selenite Grey	All Models	\$750
595	Nautical Blue	All Models	\$750
859	Mojave Silver	All Models	\$750
831	Graphite Grey	All Models	\$750
996	designo Cardinal Red	All Models	\$1,080
799	designo Diamond White	All Models	\$1,515
297	designo Selenite Grey Magno	All Models	\$3,950

Wheels





15R - 19" Twin Multi-Spoke 19" R02, R66 Not available with Night Package (DC1) 245/45 R 19 tires on 8.0 J x 19 ET 38 **RTG - 19" AMG 5-Spoke Wheel w/** Black Accents 19" R02, R66 245/45 R 19 tires on 8 J x 19 ET 38



RRR - 20" AMG Twin 5-Spoke Wheel w/ Black Accents 20" R01, R06, R66 245/40 R 20 tires on 8.5 J x 20 ET 40 wheels (front) and 275/35 R 20 tires on 9.5 J x 20 ET 50 wheels (rear)

Code	Wheel Size	Description	Wheel Dimensions	Mobility	Availability	MSRP
15R	19"	Not available with Night Package (DC1)	245/45 R 19 tires on 8.0 J x 19 ET 38	R02, R66	All Models	\$0
RTG	19"		245/45 R 19 tires on 8 J x 19 ET 38	R02, R66	All Models	\$700
RRR	20"		245/40 R 20 tires on 8.5 J x 20 ET 40 wheels (front) and 275/35 R 20 tires on 9.5 J x 20 ET 50 wheels (rear)	R01, R06, R66	All Models	\$1,550

E450S4 Notes: R02: All-Season Tires R66: Extended Mobility (MOE) Tires R01: High-Performance Tires



Upholstery

MB-Tex



121 - Black MB-Tex Includes Neva Grey (88U) or Black headliner (51U)



124 - Nut Brown/Black MB-Tex Includes Black headliner (51U) (not pictured). Note: Rear-facing third row will be Black.



125 - Macchiato Beige/Black MB-Tex Includes Macchiato Beige (55U) or Black Headliner (51U) When selecting AMG Line, headliner is always Black (51U) Note: Seat pattern will be vertical



128 - Neva Grey/Magma Grey MB-Tex Includes Neva Grey headliner (88U) Note: Seat pattern will be vertical (leather upholstery pictured for color reference only); neva grey headliner not pictured



105 - Macchiato Beige/Magma Grey MB-Tex

Includes Macchiato Beige (55U) or Black headliner (51U) Requires luxury interior styling (P22)

Leather



201 - Black Leather Includes Neva Grey (58U) or Black headliner (51U)



214 - Nut Brown/Black Leather Includes Black headliner (51U). Note: Rearfacing third row will be Black.



215 - Macchiato Beige/Black Leather Includes Macchiato Beige (55U) or Black headliner (51U). Note: Rear-facing third row will be Black.



208 - Neva Grey/Magma Grey Leather Includes Neva Grey headliner (88U) (not pictured)

Nappa Leather



801 - Black Nappa Leather Requires luxury styling interior (P22) Includes Neva Grey (88U) or Black headliner (51U)



804 - Nut Brown/Black Nappa Leather Requires luxury styling interior (P22) Includes Black headliner (51U)



805 - Macchiato Beige/Magma Grey Nappa Leather

Requires luxury styling interior (P22) Includes Macchiato Beige headliner (55U)

designo® Nappa Leather



975 - designo Macchiato Beige/Saddle Brown Nappa leather

Requires designo Package (DD2) & Power Rear-Window Sunshade (540) Includes Macchiato Beige DINAMICA headliner (65U)



Code	Description	Availability	Price
121	Black MB-Tex	All Models	\$0
124	Nut Brown/Black MB-Tex	All Models	\$0
125	Macchiato Beige/Black MB-Tex	All Models	\$0
128	Neva Grey/Magma Grey MB-Tex	All Models	\$0
105	Macchiato Beige/Magma Grey MB-Tex	All Models	\$0
201	Black Leather	All Models	\$1,620
214	Nut Brown/Black Leather	All Models	\$1,620
215	Macchiato Beige/Black Leather	All Models	\$1,620
208	Neva Grey/Magma Grey Leather	All Models	\$1,620
801	Black Nappa Leather	All Models	\$2,990
804	Nut Brown/Black Nappa Leather	All Models	\$2,990
805	Macchiato Beige/Magma Grey Nappa Leather	All Models	\$2,990
975	designo Macchiato Beige/Saddle Brown Nappa leather	All Models	\$4,900

Code	Upholstery	Seats	Floor Mats	<i>Upper</i> Dash/Lower Dash	Seat Belts	Steering Wheel	Headliner
121	Black MB-Tex	Black	Black	Black/Black	Black	Black	Neva Grey (88U) or Black (51U)
124	Nut Brown/Black MB-Tex	Nut Brown	Black	Black/ Nut Brown	Black	Black	Black (51U)
125	Macchiato Beige/Black MB-Tex	Macchiato Beige	Black	Black/Macchiato Beige	Black	Black	Macchiato Beige (55U) or Black (51U)
128	Neva Grey/Magma Grey MB-Tex	Neva Grey	Magma Grey	Magma Grey/Neva Grey	Magma Grey	Magma Grey	Neva Grey (88U)
105	Macchiato Beige/Magma Grey MB-Tex	Macchiato Beige	Magma Grey	Magma Grey/Macchiato Beige	Magma Grey	Magma Grey	Macchiato Beige (55U)
201	Black Leather	Black	Black	Black/Black	Black	Black	Neva Grey (88U) or Black (51U)
214	Nut Brown/Black Leather	Nut Brown	Black	Black/Nut Brown	Black	Black	Black (51U)
215	Macchiato Beige/Black Leather	Macchiato Beige	Black	Black/Macchiato Beige	Black	Black	Macchiato Beige (55U) or Black (51U)
208	Neva Grey/Magma Grey Leather	Neva Grey	Magma Grey	Magma Grey/Neva Grey	Magma Grey	Magma Grey	Neva Grey (88U)
801	Black Nappa Leather	Black	Black	Black/Black	Black	Black	Neva Grey (88U) or Black (51U)
804	Nut Brown/Black Nappa Leather	Nut Brown	Black	Black/Nut Brown	Black	Black	Black (51U)
805	Macchiato Beige/Magma Grey Nappa Leather	Macchiato Beige	Magma Grey	Magma Grey/Macchiato Beige	Magma Grey	Magma Grey	Macchiato Beige (55U)
975	designo Macchiato Beige/Saddle Brown Nappa leather	Macchiato Beige/Saddle Brown	Macchiato Beige	Saddle Brown/Macchiato Beige	Macchiato Beige	Macchiato Beige	Macchiato Beige DINAMICA (55U)



Trims



H29 - Burl Walnut Wood Trim Includes matching Burl Walnut wood center console (784)



H06 - Brown Ash Wood trim Includes matching Brown Ash wood center console (656)



H09 - Natural Grain Brown Ash wood trim

Includes matching Natural Grain Brown Ash wood center console (730)




736 - Natural Grain Black Ash wood trim

Includes matching Natural Grain Black Ash wood center console (737)



H32 - Natural Grain Grey Ash wood trim

Includes matching Natural Grain Grey Ash wood center console (764)



H16 - designo Black Piano Lacquer Flowing Lines wood trim

Includes Black Piano Lacquer center console (728)



656 - Center Console in Brown Ash wood Requires Brown Ash Wood Trim (H06)



728 - Center Console in Black Piano Lacquer Requires 739 or H16



730 - Center Console in Natural Grain Brown Ash wood



737 - Center Console in Natural Grain Black Ash wood



764 - Center Console in Natural Grain Grey Ash wood



784 - Center Console in Burl Wanut wood

Requires Natural Grain Black Ash wood trim (736) Requires Natural Grain Grey Ash wood trim (H32)

Requires Burl Walnut wood trim (H29)

Code	Description	Availability	Price
H29	Burl Walnut Wood Trim Includes matching Burl Walnut wood center console (784)	All Models	\$0
H06	Brown Ash Wood trim Includes matching Brown Ash wood center console (656)	All Models	\$0
H09	Natural Grain Brown Ash wood trim Includes matching Natural Grain Brown Ash wood center console (730)	All Models	\$0
736	Natural Grain Black Ash wood trim Includes matching Natural Grain Black Ash wood center console (737)	All Models	\$0
H32	Natural Grain Grey Ash wood trim Includes matching Natural Grain Grey Ash wood center console (764)	All Models	\$0
H16	designo Black Piano Lacquer Flowing Lines wood trim Includes Black Piano Lacquer center console (728)	All Models	\$1,300
656	Center Console in Brown Ash wood Requires Brown Ash Wood Trim (H06)	All Models	\$0
728	Center Console in Black Piano Lacquer Requires 739 or H16	All Models	\$0
730	Center Console in Natural Grain Brown Ash wood Requires Natural Grain Brown Ash wood trim (H09)	All Models	\$0
737	Center Console in Natural Grain Black Ash wood Requires Natural Grain Black Ash wood trim (736)	All Models	\$0
764	Center Console in Natural Grain Grey Ash wood Requires Natural Grain Grey Ash wood trim (H32)	All Models	\$0
784	Center Console in Burl Wanut wood Requires Burl Walnut wood trim (H29)	All Models	\$0



Packages

Code	Packages	Availability	MSRP
DP1	 Premium Package 235 - PARKTRONIC w/ Active Parking Assist P47 - Parking Package Code 536 - SiriusXM Radio with 6-month All Access Plan trial 871 - HANDS-FREE ACCESS 810 - Burmester® Surround Sound System 501 - Surround View System 	All Models	\$2,290
DA4	 Exterior Lighting Package 640 - LED Intelligent Light System P35 - Lighting Package Code 	All Models	TBD
DB9	 Sun Protection Package P09 - Sun Protection Package Code 313 - Manual rear-side window sunshades 	All Models	\$380
DB0 (Delayed)	 Warmth & Comfort Package Not available w/ heated front seats (873). Requires DA2 package. 902 - Rapid Heating Functionality for Front Seats 443 - Heated Steering Wheel 906 - Heated Armrest P68 - Warmth & Comfort Package Code 	All Models	\$1,050
DA2	 Driver Assistance Package Not with Blind Spot Assist (234) or Active Brake Assist (258); Requires Premium Package (DP1) Extended Restart in Stop-&-Go Traffic for up to 1 minute* (*only i.c.w. DP1 Pkg) 269 - Active Brake Assist w/ Cross Traffic Function Active Emergency Stop Assist, Evasive Steering Assist, Active Blind Spot Assist w/ Vehicle Exit Warning Function and Active Lane Keeping Assist 546 - Active Speed Limit Assist 266 - Active Steering Assist P20 - Driver Assistance Plus Package Code 233 - Active Distance Assist DISTRONIC® name 253 - PRE-SAFE PLUS Rear-End Collision Protection K32 - Active Lane Change Assist K34 - Route-Based Speed Adaptation w/ End-of Traffic-Jam Function 292 - PRE-SAFE® Impulse Side 	All Models	\$1,950
DC1	 Night Package High-gloss black elements: front splitter, grille trim, rear bumper trim, side mirrors, window trim P55 - Night Package Code Wheel Choice of: RTG- 19" AMG 5-Spoke Wheels w/ Black Accents with all-season, run-flat tires (+\$0) or RRR- 20" AMG Twin 5-Spoke Wheels w/ Black Accents with high-performance, run-flat tires (+\$500) 	All Models	\$200
DD2	 designo Macchiato Beige/Saddle Brown Nappa Leather U38 - Upper dashboard and doors in designo Saddle Brown Nappa leather with contrasting topstitching U04 - designo floor mats 975 - designo Macchiato Beige/Saddle Brown Nappa leather seats in diamond quilt design, with contrast topstitching, and designo badge on backrests of front seats 65U - designo Macchiato Beige DINAMICA headliner Door and center console armrests in designo Macchiato Beige Nappa leather 	All Models	\$4,900



Options

Factory Options

Code	Options	Availability MSRP
401	Heated and Ventilated Front Seats Requires Leather (2xx) or Nappa Leather (8xx) Upholstery; Not available with heated front seats (873)	\$450
413	Panorama Sunroof	\$1,000
432 (Delayed)	Active Multicontour Front Seats w/ Massage Feature Not available with heated front seats (873)	\$1,320
443 (Delayed)	Heated Steering Wheel Not available with Warmth and Comfort Package (DB0); included in DB0 package.	\$250
463	Head-Up Display	\$1,100
581	3-Zone Climate Control	\$760
883	Soft-Close Doors	\$550
L2D (Delayed)	Wood/leather steering wheel Requires Burl Walnut wood trim (H29) or designo Black Piano Lacquer Flowing Lines trim (H16); Requires Heated Steering Wheel (443)	\$600
U25	Illuminated door sills with "Mercedes-Benz" lettering	\$350
U09	MB-Tex Dashboard w/ contrast stitching Required with Macchiato Beige/Magma Grey MB-Tex and Nappa Leather Upholsteries; Optional with 121, 124, 201, and 214 upholsteries.	\$350
872	Heated Rear Seats Requires one of the following: 873, 401, 432 or DB0 and Leather (2xx) or Nappa leather (8xx) (9xx) upholstery	\$580
DC5	Acoustic Comfort Package Provides "next-class" comfort in terms of wind noise, tire noise, surrounding noises, etc. Includes increased cabin insulation, windshield and side windows with acoustic and heat absorbing membrane.	\$1,100
293	Rear Seat Side Airbags	\$700
U82	2 USB-C Ports in Rear Not available with U80	\$0
77B	Interior Assistant	\$200
21U	Dashcam Requires Augmented Video for Navigation (U19)	\$200
U19	Augmented Video for Navigation	\$350
897	Wireless Charing w/ NFC Pairing	\$200
P21	Air Balance	\$350
608	Adaptive Highbeam Assist	\$0





VPC Installed Options

Code	Options	Availability	MSRP
D07	Wheel Locking Bolts		\$150
D08	Chrome Door Handle Inserts (set of 4)		\$100
D12	Mirror Housing Cover, Black n/a with Night Package (DC1) or paint codes 040 or 197		\$250
D16	LED Logo Projectors (set of 2)		\$275
D33	All-Season Front Floor Mats, Black Rubber		\$120

Specifications

E450S4

Drivetrain	
Automatic Transmission	9G-TRONIC 9-Speed Automatic Transmission
Drive configuration	All-wheel drive
Engine	
Engine	3.0L inline-6 turbo w/ EQ Boost
Power (hp)	362
Torque (lb-ft)	369
Compression ratio	10.5:1
Fuel Requirement (Octane)	91
Fuel Tank Size (gallons)	21.1
Displacement (cc)	2,996
Valves Per Cylinder	4
Performance	
Acceleration 0-60 mph (sec)	TBD
Top Speed (mph)	130
Fuel Economy	
Fuel Economy (Cty/Hwy/Comb)	TBD
Exterior Dimensions	
Interior Dimensions	

Options In Detail

Headlamps



LED Headlamps (632)

Standard

- All functions feature LED technology
- Excellent illumination of the road
- Distinctive look during day and night
- Integrated LED daytime running lamps
- Projector LED low-beam and reflective LED high-beam technology
- LED taillamps
- Low energy consumption
- Much longer bulb life

LED Intelligent Light System (640)

Optional; Included in Exterior Lighting Package (DA4) All functions of the standard LED headlamps plus:

- Automatic high-beam control by Adaptive Highbeam Assist
- Automatically activated cornering lights
- Active light function for significantly better illumination in bends



Steering Wheels



3-Spoke multifunction steering wheel (L2B)

Standard

- New-generation 3-spoke multifunction steering wheel in nappa leather with Capacative touch functionality that can detect when driver's hands are on steering wheel
- Capacative Touch Control Buttons to directly control the instrument cluster and functions of the multimedia system
- Galvanized steering wheel shift paddles (431)
- Optional Active Distance Assist DISTRONIC® or standard cruise control is controlled via capacative buttons on steering wheel



Wood/leather steering wheel (L2D)

Optional; Requires Burl Walnut wood trim (H29) or Black Piano Lacquer Flowing Lines Trim (H16); Requires Heated Steering Wheel (443) or Warmth & Comfort Package (DB0)

- The combination of highquality leather in the grip area and fine wood inserts at the top and bottom make this steering wheel a visual and tactical highlight.
- Galvanized steering wheel shift paddles (431)

(Delayed Availability)



Heated Steering Wheel (443) Optional

- On cold days, the heated 3spoke steering wheel rim very quickly warms the grip area of the steering wheel to around 95°F to ensure pleasantly warm hands.
- The function is switched on and off by turning the control lever for adjusting the multifunction steering wheel.

(Delayed Availability)



AIR BODY CONTROL (489) Now Standard

In normal mode the E-Class All-Terrain already boasts a vehicle level increased by 15 mm with the AIR BODY CONTROL air suspension. For excursions in light terrain you also have access to the "All-Terrain" mode with increased ground clearance of a further 20 mm. Once the vehicle speed exceeds 35 km/h, the suspension lowers the body to the normal level again. Another advantage is that when driving on the motorway, the suspension reduces the ground clearance by a further 15 mm – for reduced wind resistance and therefore also lower fuel consumption. Continuous electronically controlled adjustable damping supplements the multi-chamber air suspension. It adjusts the damping at each individual wheel to the current driving conditions and road condition – and naturally follows your drive program selection via DYNAMIC SELECT.



Burmester® Surround Sound System (810)

Included in Premium Package (DP1)

- 13 high-performance speakers precisely configured for the vehicle interior to ensure well-balanced and very dynamic music reproduction
- 9-channel DSP amplifier with a total output of 590 watts (7 x 50 W and 2 x 120 W) for maximum sound quality with very high volume reserves
- Frontbass® technology with woofers integreated into the dash for vibrant bass reproduction
- Combination of digital and analogue filter elements for the unique Burmester® "feel-good sound"
- Sound optimization for the front and rear seats
- Noise compensation (VNC)
- Sound preset: surround function to generate virtual all-round sound
- Support for popular multi-channel formats such as Dolby Digital 5.1/DTS for example, for true surround sound

designo Macchiato Beige/Saddle Brown (DD2)

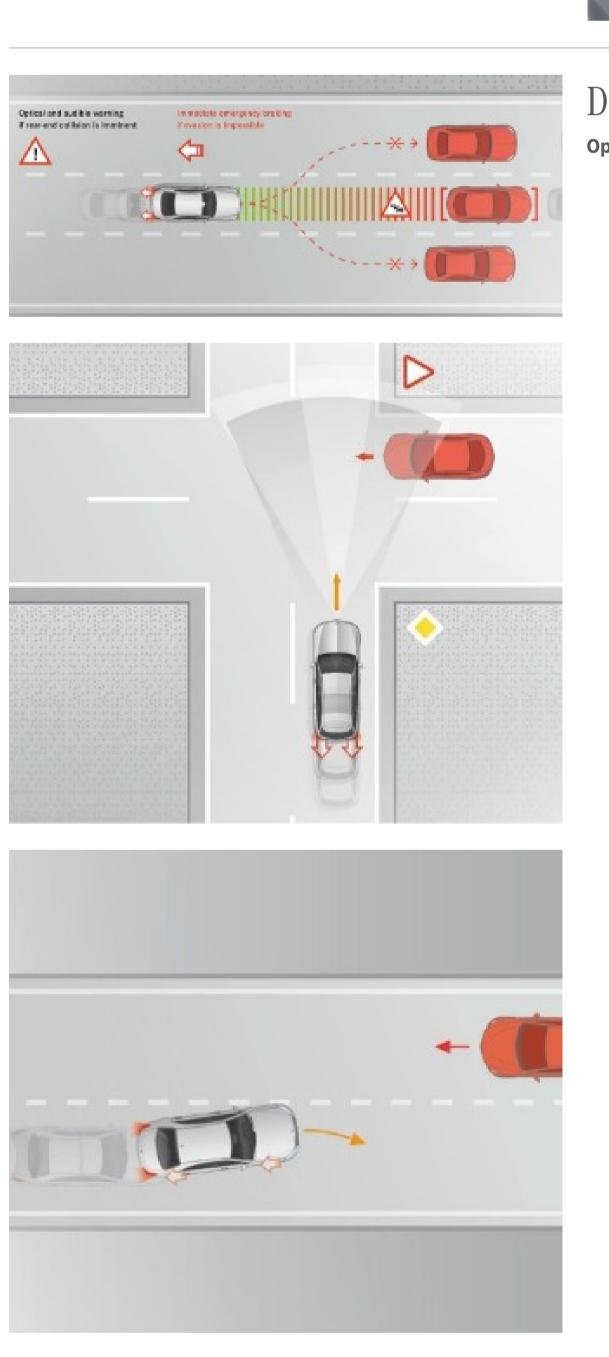


Panorama Sunroof (413)









Driver Assistance Package (DA2) Option price: TBD

- Active Distance Assist DISTRONIC® is able to follow a vehicle in front at a pre-selected distance at wider range of speeds.
- Active Steering Assist functions at a wider range of speeds and can now actively intervene even if road lines are unclear or non-existent at certain speeds; can now function in curves with a tighter radius.
- Active Emergency Stop Assist brakes the vehicle to a standstill in its lane if it detects that the driver is no longer actively driving the vehicle while it is on the move with Active Distance Assist DISTRONIC and Active Steering Assist engaged. Can now unlock the doors when the vehicle is stationary to allow first aid responders immediate access to the vehicle's interior.
- Active Lane Change Assist is a radar-and-camera-based system that aids the driver when changing lanes. When a turn is indicated, this feature will aid with steering into the adjacent lane if it detects the lane is empty.
- Active Speed Limit Assist can adapt vehicle speed to identified speed limits and can now adjust preemptively when speed limits are going to change.
- **Route-Based Speed Adaptation** the vehicle is now able to reduce the speed in anticipatory mode by referencing the COMAND map data ahead of bends, junctions, roundabouts, toll booths and exit roads.
- Active Brake Assist with Cross-Traffic Function
- **Evasive Steering Assist** assists by adding calculated steering torque to aid in steering wheel movement when a driver deliberately or instinctively performs an evasive maneuver around a pedestrian.
- Active Blind Spot Assist is active at a wider range of speeds and informs the driver to help avoid an imminent side impact by single-sided braking.
- Active Lane Keeping Assist is now active at a wider range of speeds.
- **PRE-SAFE**® **Impulse Side** moves the driver or passenger towards the center of the vehicle when a side impact is detected. This increases the distance between the occupant and the door.

Advanced Alarm System and Parking Damage Detection (Codes: 551, 852, and 08U)



Standard Equipment

This system combines a number of security features that improve protection for both your vehicle and any valuables in the interior. It gives an audible and visual warning when it detects a break-in, attempted theft, interior motion, unauthorized towing, and even damage while the vehicle is parked

An alert is then also sent to your mobile device for quick response. From the Mercedes me connect app, the user is made aware of the issue and is even able to turn off the alarm. Once back in the vehicle, a notification on the central display will detail what issue was detected.

1. The Advanced Alarm System is able to recognize unauthorized attempts to open the vehicle doors or trunk, along with detecting any motion inside the vehicle. The integrated tow-away protection is activated as soon as a change in the vehicle's position is detected and an alarm is triggered in this case as well.

•The vehicles interior is monitored via an ultrasound sensor located in the overheard control unit which will detect movement within the vehicle once the alarm is active (after the vehicle is locked)

•Contact sensors located in the vehicle's doors and trunk lid will detect any unauthorized access to the vehicle, triggering an alarm and a notification via the Mercedes me connect app and in the headunit

•Notifications are sent to the Mmc app when doors/trunk/hood are opened, movement is detected inside vehicle, or towing sensors are triggered

2. Parking Damage Detection can identify potential damages to a parked vehicle by measuring impacts with a accelerometer located in the overhead control unit. The customer will be notified about damage events through the Mercedes me connect app as well as in the central display once back in the vehicle.

•The trigger levels can be detected in different levels: minor, moderate, etc.

•The system is active when the vehicle is at a standstill and locked

•Notifications are sent to the Mmc app when parking damage is

Dashcam (21U)



Dashcam

Requires Augmented Video for Navigation (U19)

The dashcam films and saves what's happening on the road in front of your vehicle – and also records the time and speed. This can help you document the sequence of events in an accident, for example, and provide you with supporting evidence if necessary. Or you can use the dashcam to record landscapes and routes to create your own automotive travel diary.

Components

•Camera in the windshield


•Recording of videos with a resolution of 1280 x 720 pixels (720p) and a frame rate of 30 Hz

•Additional storage of speed and time embedded in the video signal

•Control menu in the media display

•Footage stored via USB stick using the Media Interface

•Video material can be viewed on a computer or the media display (only possible when vehicle is stationary) - for this the storage media must first be removed from the interface and reconnected



MBUX Interior Assistant (77B)

Enjoy contactless ease of operation: this innovative system detects and interprets your hand and arm movements. As such you can activate selected functions in a matter of seconds. As part of this, the system is able to differentiate between driver and front passenger – so that you reach precisely the menus you wish to use.

•3D camera in the overhead control panel, proximity sensors near the media display and touchpad

•The system detects and interprets hand movements and as part of this differentiates between the driver and front passenger

•Specifically highlights certain elements in the media display or enlarges them (media/radio, seat adjustment, navigation or Active Parking Assist)

•Activate reading lamp – by moving hand up and down beneath rear-view mirror

•Activate search light – stretch hand out towards the unoccupied front passenger seat

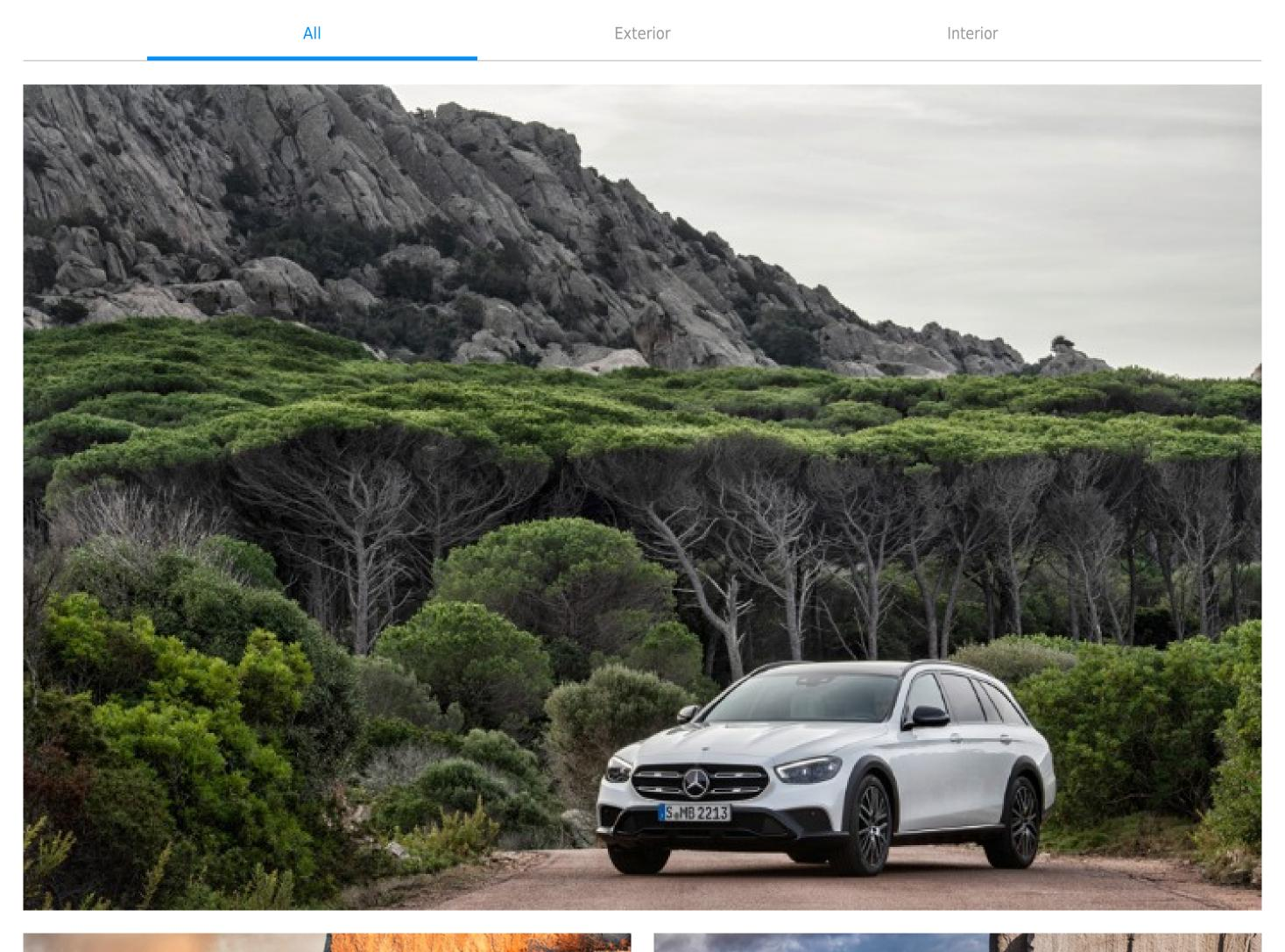
•Call up the personal favorites menu – defined gestures, form a "V" using index and middle fingers. This feature is customizable for both driver and passenger



MBUX Augmented Video for Navigation (U19)

To enable you to find your way in complex traffic situations, MBUX connects augmented reality for navigation with the real world. The technology incorporates graphical navigation instructions and traffic information into live images. You can get to your destination quickly, safely and stress-free. A camera in the windscreen films the area in front of the vehicle and this recording runs in the media display. Highlighted, superimposed information such as house numbers and street names facilitate orientation to the destination.

Gallery











2022 E-Class Wagon

03/23/2021 17:12:07 18