Model 205.2

with code 890 (EASY-PACK-tailgate)

Model 213.2


with code 890 (EASY-PACK-tailgate)

Model 253.1/9

with code 890 (EASY-PACK-tailgate)

Model 293

with code 890 (EASY-PACK-tailgate)



P72.20-3367-09

Shown on MODEL 205.2

- 1 Headliner
- 2 Cover3 Fuse
- 3 Fuse4 Tappet

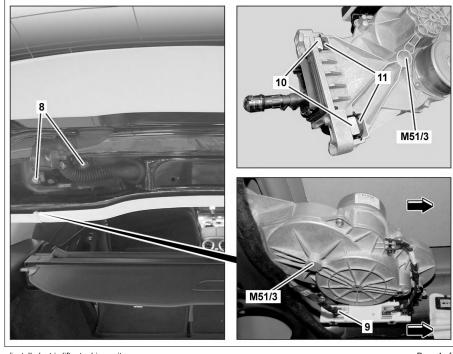
- 5 Ball head
- 6 Liftgate
- 7 Support

Shown on MODEL 205.2

8 Bolts

9 Electrical connector
10 Square nuts
11 Plastic clips

M51/3 Trunk lid/liftgate control drive unit



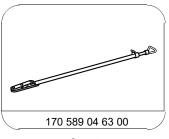
	Risk of injury caused by fingers being jammed or pinched when removing, installing or aligning hoods, doors, trunk lid/rear-end door or sliding roof.	No parts of the body or limbs should be within the operating area when the components are moving.	AS00.00-Z-0011-01A
Topical note	Information on preventing damage to electronic components due to electrostatic discharge		AH54.00-P-0001-01A
	Notes on HANDS-FREE ACCESS		AH80.61-P-0001-01A
XX	Remove/install		
1	Remove roof lining (1).		AR68.30-P-4300LWS
2	Unclip cover (2) and remove.		
3	Secure liftgate (6) with support (7).	Support	*170589046300
4	Lift retainer (3) with suitable screwdriver and remove tappet (4) of the trunk lid/liftgate control drive unit (M51/3) from the ball head (5).	Do not remove locking device (3). Otherwise, the retainer (3) preload can be lost Installation: Install plunger (4) on trunk lid liftgate control drive unit (M51/3) with installed retainer (3) on ball head (5).	
5	Remove screws (8).	Nm Bolt, drive for automatic liftgate to roof frame	*BA72.20-P-1006-02N
6	Detach electrical connection (9).		
7	Remove trunk lid/liftgate control drive unit (M51/3) in the direction of the arrow.	i Installation: Ensure that square nuts (10) and plastic clips (11) are seated correctly in trunk lid/liftgate control drive unit (M51/3).	
8	Install in the reverse order.	-	
9	Normalize trunk lid/liftgate control drive unit (M51/3) with vehicle diagnosis system.	When replacing trunk lid/liftgate control drive unit (M51/3).	
⊯ AD		Model 205.2, 213.2, 253.1/9 with code 890 (EASY-PACK-tailgate)	AD00.00-P-2000-04B
A D		Model 293 with code 890 (EASY-PACK-tailgate)	AD00.00-P-2000-06FR

Nm Liftgate

Number	Designation		Model 205.2	Model 213.2
BA72.20-P-1006-02N	Bolt, drive for automatic liftgate to roof frame	Nm	32	32

Nm Liftgate

Number	Designation		Model 253	Model 293
BA72.20-P-1006-02N	Bolt, drive for automatic liftgate to roof frame	Nm	32	32



Support