2025 EQE SUV Order Guide




Table of Contents

1	General Information
2	What's New
3	Models
4	Equipment
4.1	Standard Equipment
4.2	Exterior Paint Colors
4.3	Wheels
4.4	Interior Upholstery
4.6	Interior Trims
4.7	Packages
4.8	Options
4.9	Specifications
5	Options In Detail
6	Gallery

General Information

Important Note

The information presented in this guide is based on the most current information available and is intended for internal use only. Mercedes-Benz reserves the right to make changes at any time, without notice, to colors, materials, equipment, special specifications and models.

Pricing may not yet be finalized for some models or options.

Due to variances among monitors and printers the colors that appear on your screen and printouts may not be exact.

For illustrative purposes, some images may show vehicles with European Specification.

Revision History

Date	Description
04/25/2024	 AMG EQE SUV DOG Published EQE SUV DOG Published

What's New

EQE350X

Standard Equipment		
Center Airbag		
Options		
Soft Close Doors	Chrome Roof Spoiler Trim	
EQE350X4		~
Ctare dand Fautrom and		
Standard Equipment		
Center Airbag		
Options		
Soft Close Doors	Chrome Roof Spoiler Trim	
EQE500X4		~
Standard Equipment		
Center Airbag		
Options		

• Soft Close Doors

• Chrome Roof Spoiler Trim

MY25 Product Changes

• New Standard Equipment

- $^{\odot}$ Center Airbag
- Rear Headrest Pillows
- New Options, Product Improvements and Package Changes
 - Soft Close Doors (883) now orderable
 - Introduction of MANUFAKTUR Moonlight White Metallic (885)
 - Leather and Nappa Leather Upholsteries now feature rear pillows
 - Multicontour Front Seats now feature headrest pillows



Models



EQE350X (294.621)

- MSRP: TBD
- Powertrain: Rear Permanently Synchronous
 Electric Motor with 215 kW Output
- Power: 288 Horsepower
- Torque: 417 lb-ft of Torque
- Launch Date: TBA



EQE350X4 (294.612)

- MSRP: TBD
- Powertrain: Dual Permanently Synchronous
 Electric Motors with 215 kW Total Output
- Power: 288 Horsepower
- Torque: 564 lb-ft of Torque
- Launch Date: tba



EQE500X4 (294.622)

- MSRP: TBD
- Powertrain: Dual Permanently Synchronous
 Electric Motors with 300 kW Output
- Power: 402 Horsepower
- Torque: 633 lb-ft of Torque
- Launch Date: tba

Standard Equipment

EQE350X

Performance & Handling Adjustable Regenerative Braking with Steering Wheel Paddles Rear 215 kW Permanently Synchronous Electric Motor Gomfort Suspension with Selective Damping (485) DYNAMIC SELECT (B59) 9.6 kW AC Charging 20" Wheels Comfort & Conventence MBUX Multimedia System with 12.8" OLED Portrait Display & 12.3" Driver Display (PAI) MBUX EQ Navigation Services incl. Navi w/ Electric Intellgence, Active Range Monitoring & Charging Station Availability (130) MB-Tex Upholstery G4-Color Ambient Lighting (894) Power Front Seats with Contour Ambient Lighting & Memory (275, 241, 242) Fingerprint Scanner for MBUX Profile Authentication Fingerprint Scanner for MBUX Profile Authentication Front Wireless Smartphone Charger (897) Complementary Maintenance for 2 years / 20,000 Miles Storage Compartment Under Center Console (5B1) Storage Compartment Under Center Console (5B1) Static LED Headlamps w/ Adaptive Highbeam Assist (632, 608) Blind Spot Assist (234) Active Lane Keeping Assist (243)				
 96 kWh High Voltage Battery 97 kWh High Voltage Battery 98 kWh High Voltage Battery 99 kWh High Voltage Battery 99 kWh High Voltage Battery 99 kWh C Fast Charging 90 kW AC Charging 20" Wheels Comfort & Convenience MBUX Multimedia System with 12.8" OLED Portrait Display & 12.3" Driver Display (PAI) MBUX E Ravigation Services incl. Navi w/ Electric Intellgence, Active Range Monitoring & Charging Station Availability (130) MB-Tex Upholstery 64-Color Ambient Lighting (894) Power Front Seats with Contour Ambient Lighting & Memory (275, 241, 242) Fingerprint Scanner for MBUX Profile Authentication Fingerprint Scanner for MBUX Profile Authentication Firont Wireless Smartphone Charger (897) Complementary Maintenance for 2 years / 20,000 Miles Storage Compartment Under Center Console (581) Sufety & Security Complementary Maintenance for 2 years / 20,000 Miles Storage Compartment Under Center Console (581) 	Performance & Handling			
 DYNAMIC SELECT (B59) J70 kW DC Fast Charging 20" Wheels Comfort & Conventience MBUX Multimedia System with 12.8" OLED Portrait Display & 12.3" Driver Display (PAI) MBUX EQ Navigation Services Incl. Navi w/ Electric Intellgence, Active Range Monitoring & Charging Station Availability (13U) MB-Tex Upholstery G4-Color Ambient Lighting (894) Power Front Seats with Contour Ambient Lighting & Memory (275, 241, 242) Fingerprint Scanner for MBUX Profile Authentication Fingerprint Scanner for MBUX Profile Authentication SiriusXM Satellite Radio w/ Trial Period (536) Wireless Smartphone Charger (897) Complementary Maintenance for 2 years / 20,000 Miles Storage Compartment Under Center Console (5B1) Safety & Security Exterior Acoustic Pedestrian Protection Static LED Headlamps w/ Adaptive Highbeam Assist (632, 608) 	 Adjustable Regenerative Braking with Steering Wheel Paddles 	 Rear 215 kW Permanently Synchronous Electric Motor 		
 170 kW DC Fast Charging 20" Wheels Comfort & Convenience MBUX Multimedia System with 12.8" OLED Portrait Display & 12.3" Driver Display (PAI) MBUX EQ Navigation Services incl. Navi w/ Electric Intellgence, Active Range Monitoring & Charging Station Availability (130) MB-Tex Upholstery 64-Color Ambient Lighting (894) Power Front Seats with Contour Ambient Lighting & Memory (275, 241, 242) Fingerprint Scanner for MBUX Profile Authentication Heated Front Seats (873) Front Wireless Smartphone Charger (897) Complementary Maintenance for 2 years / 20,000 Miles Storage Compartment Under Center Console (5B1) Storage Compartment Under Center Console (5B1) Exterior Acoustic Pedestrian Protection Static LED Headlamps w/ Adaptive Highbeam Assist (632, 608) 	• 96 kWh High Voltage Battery	• Comfort Suspension with Selective Damping (485)		
Comfort & Convenience • MBUX Multimedia System with 12.8" OLED Portrait Display & 12.3" Driver Display (PAI) • MBUX Navigation (PBG) • MBUX EQ Navigation Services incl. Navi w/ Electric Intellgence, Active Range Monitoring & Charging Station Availability (13U) • MBUX Navigation (PBG) • MBUX EQ Navigation Services incl. Navi w/ Electric Intellgence, Active Range Monitoring & Charging Station Availability (13U) • MBUX EQ Navigation (PBG) • MBUX EQ Navigation Services incl. Navi w/ Electric Intellgence, Active Range Monitoring & Charging Station Availability (13U) • MBUX Savigation (PBG) • MBUX EQ Navigation Services incl. Navi w/ Electric Intellgence, Active Range Monitoring & Charging Station Availability (13U) • MBUX Savigation (PBG) • MBUX EQ Navigation Services incl. Navi w/ Electric Intellgence, Active Range Monitoring & Charging Station Availability (13U) • Burmester Sound System with EQ Sound Experience, Sound Personalization & Dolby Atmos (810) • MBUX EQ Navigation Services incl. Navi w/ Electric Intellgence, Active Range Monitoring & Charging Station Availability (13U) • Nower Titl/Sliding Panorama Roof (413) • MBUX EQ Navigation Services incl. Navie Services Services (P17) • Garage Door Opener (232) • Power Front Seats (873) • SiriusXM Satellite Radio w/ Trial Period (536) • Heated Front Seats (873) • Wireless Smartphone Integration (14U) • Storage Compartment Under Center Console (5B1) • Power Closing Trunklid (881)	• DYNAMIC SELECT (B59)	• 9.6 kW AC Charging		
 MBUX Multimedia System with 12.8" OLED Portrait Display & 12.3" Driver Display (PAI) MBUX EQ Navigation Services incl. Navi w/ Electric Intellgence, Active Range Monitoring & Charging Station Availability (13U) MB-Tex Upholstery G4-Color Ambient Lighting (894) Power Front Seats with Contour Ambient Lighting & Memory (275, 241, 242) Fingerprint Scanner for MBUX Profile Authentication Firont Wireless Smartphone Charger (897) Complementary Maintenance for 2 years / 20,000 Miles Storage Compartment Under Center Console (5B1) Safety & Security Exterior Acoustic Pedestrian Protection MBUX Navigation (PBG) Burmester Sound System with EQ Sound Experience, Sound Personalization & Dolby Atmos (810) Burmester Sound System with EQ Sound Experience, Sound Personalization & Dolby Atmos (810) Burmester Sound System with EQ Sound Experience, Sound Personalization & Dolby Atmos (810) Power Tilt/Sliding Panorama Roof (413) KEYLESS-GO Comfort Package w/ Seamless Door Handles & Hands- Free Access (P17) Garage Door Opener (232) 2-Zone Automatic Climate Control w/ Pre-Entry Climate Control (580) SiriusXM Satellite Radio w/ Trial Period (536) Wireless Smartphone Integration (14U) Power Closing Trunklid (881) Illuminated Door Sill Panels (U25) 	• 170 kW DC Fast Charging	• 20" Wheels		
Driver Display (PAI)Burmester Sound System with EQ Sound Experience, Sound• MBUX EQ Navigation Services incl. Navi w/ Electric Intellgence, Active Range Monitoring & Charging Station Availability (13U)• Burmester Sound System with EQ Sound Experience, Sound Personalization & Dolby Atmos (810)• MB-Tex Upholstery• Power Tilt/Sliding Panorama Roof (413)• MB-Tex Upholstery• KEYLESS-GO Comfort Package w/ Seamless Door Handles & Hands- Free Access (P17)• Power Front Seats with Contour Ambient Lighting & Memory (275, 241, 242)• Garage Door Opener (232) • 2-Zone Automatic Climate Control w/ Pre-Entry Climate Control (580)• Fingerprint Scanner for MBUX Profile Authentication• SiriusXM Satellite Radio w/ Trial Period (536)• Heated Front Seats (873)• Wireless Smartphone Integration (14U)• Front Wireless Smartphone Charger (897)• Ower Closing Trunklid (881)• Complementary Maintenance for 2 years / 20,000 Miles• Illuminated Door Sill Panels (U25)• Static LED Headlamps w/ Adaptive Highbeam Assist (632, 608)	Comfort & Convenience			
 MBUX EQ Navigation Services incl. Navi w/ Electric Intellgence, Active Range Monitoring & Charging Station Availability (13U) MB-Tex Upholstery 64-Color Ambient Lighting (894) Power Front Seats with Contour Ambient Lighting & Memory (275, 241, 242) Fingerprint Scanner for MBUX Profile Authentication Heated Front Seats (873) Front Wireless Smartphone Charger (897) Complementary Maintenance for 2 years / 20,000 Miles Storage Compartment Under Center Console (5B1) Storage Compartment Under Center Console (5B1) Static LED Headlamps w/ Adaptive Highbeam Assist (632, 608) 		 MBUX Navigation (PBG) 		
Range Monitoring & Charging Station Availability (13U)• Power Tilt/Sliding Panorama Roof (413)• MB-Tex Upholstery• Power Tilt/Sliding Panorama Roof (413)• MB-Tex Upholstery• KEYLESS-GO Comfort Package w/ Seamless Door Handles & Hands- Free Access (P17)• Power Front Seats with Contour Ambient Lighting & Memory (275, 241, 242)• Garage Door Opener (232) • 2-Zone Automatic Climate Control w/ Pre-Entry Climate Control (580)• Fingerprint Scanner for MBUX Profile Authentication• SiriusXM Satellite Radio w/ Trial Period (536)• Heated Front Seats (873)• Wireless Smartphone Integration (14U)• Front Wireless Smartphone Charger (897)• Power Closing Trunklid (881)• Complementary Maintenance for 2 years / 20,000 Miles• Illuminated Door Sill Panels (U25)• Storage Compartment Under Center Console (5B1)• Static LED Headlamps w/ Adaptive Highbeam Assist (632, 608)	Driver Display (PAI)	 Burmester Sound System with EQ Sound Experience, Sound 		
 MB-Tex Upholstery MB-Tex Upholstery 64-Color Ambient Lighting (894) Power Front Seats with Contour Ambient Lighting & Memory (275, 241, 242) Fingerprint Scanner for MBUX Profile Authentication Fingerprint Scanner for MBUX Profile Authentication Heated Front Seats (873) Front Wireless Smartphone Charger (897) Complementary Maintenance for 2 years / 20,000 Miles Storage Compartment Under Center Console (5B1) Safety & Security Exterior Acoustic Pedestrian Protection KEYLESS-GO Comfort Package w/ Seamless Door Handles & Hands-Free Access (P17) Garage Door Opener (232) 2-Zone Automatic Climate Control w/ Pre-Entry Climate Control (580) SiriusXM Satellite Radio w/ Trial Period (536) Wireless Smartphone Integration (14U) Power Closing Trunklid (881) Illuminated Door Sill Panels (U25) Static LED Headlamps w/ Adaptive Highbeam Assist (632, 608) 		Personalization & Dolby Atmos (810)		
 KEYLESS-GO Comfort Package W/ Seamless Door Handles & Hands- Free Access (P17) Power Front Seats with Contour Ambient Lighting & Memory (275, 241, 242) Fingerprint Scanner for MBUX Profile Authentication Heated Front Seats (873) Front Wireless Smartphone Charger (897) Complementary Maintenance for 2 years / 20,000 Miles Storage Compartment Under Center Console (5B1) Safety & Security Exterior Acoustic Pedestrian Protection KEYLESS-GO Comfort Package W/ Seamless Door Handles & Hands- Free Access (P17) Garage Door Opener (232) 2-Zone Automatic Climate Control W/ Pre-Entry Climate Control (580) SiriusXM Satellite Radio W/ Trial Period (536) Wireless Smartphone Integration (14U) Power Closing Trunklid (881) Illuminated Door Sill Panels (U25) Static LED Headlamps W/ Adaptive Highbeam Assist (632, 608) 		 KEYLESS-GO Comfort Package w/ Seamless Door Handles & Hands- 		
 Power Front Seats with Contour Ambient Lighting & Memory (275, 241, 242) Fingerprint Scanner for MBUX Profile Authentication Heated Front Seats (873) Front Wireless Smartphone Charger (897) Complementary Maintenance for 2 years / 20,000 Miles Storage Compartment Under Center Console (5B1) Safety & Security Exterior Acoustic Pedestrian Protection Garage Door Opener (232) Gorage Door Opener (232) Gorage Door Opener (232) Gorage Door Opener (230) Gorage Door Opener (230) Gorage Door Opener (230) Gorage Door Opener (2000 Miles Ultra door Sill Panels (U25) Static LED Headlamps w/ Adaptive Highbeam Assist (632, 608) 				
241, 242) • 2-Zone Automatic Climate Control w/ Pre-Entry Climate Control (580) • Fingerprint Scanner for MBUX Profile Authentication • SiriusXM Satellite Radio w/ Trial Period (536) • Heated Front Seats (873) • Wireless Smartphone Integration (14U) • Front Wireless Smartphone Charger (897) • Power Closing Trunklid (881) • Complementary Maintenance for 2 years / 20,000 Miles • Illuminated Door Sill Panels (U25) • Storage Compartment Under Center Console (5B1) • Static LED Headlamps w/ Adaptive Highbeam Assist (632, 608)				
 Fingerprint Scanner for MBUX Profile Authentication Heated Front Seats (873) Front Wireless Smartphone Charger (897) Complementary Maintenance for 2 years / 20,000 Miles Storage Compartment Under Center Console (5B1) Safety & Security Exterior Acoustic Pedestrian Protection Sirius XM Satellite Radio w/ Trial Period (536) Wireless Smartphone Integration (14U) Power Closing Trunklid (881) Illuminated Door Sill Panels (U25) Storage Compartment Under Center Console (5B1) 				
 Heated Front Seats (873) Front Wireless Smartphone Charger (897) Complementary Maintenance for 2 years / 20,000 Miles Storage Compartment Under Center Console (5B1) Safety & Security Exterior Acoustic Pedestrian Protection Wireless Smartphone Integration (14U) Power Closing Trunklid (881) Illuminated Door Sill Panels (U25) Static LED Headlamps w/ Adaptive Highbeam Assist (632, 608) 	 Fingerprint Scanner for MBUX Profile Authentication 			
 Front Wireless Smartphone Charger (897) Complementary Maintenance for 2 years / 20,000 Miles Storage Compartment Under Center Console (5B1) Bafety & Security Exterior Acoustic Pedestrian Protection Static LED Headlamps w/ Adaptive Highbeam Assist (632, 608) 	Heated Front Seats (873)			
 Complementary Maintenance for 2 years / 20,000 Miles Storage Compartment Under Center Console (5B1) Safety & Security Exterior Acoustic Pedestrian Protection Static LED Headlamps w/ Adaptive Highbeam Assist (632, 608) 	 Front Wireless Smartphone Charger (897) 			
Storage Compartment Under Center Console (5B1) Safety & Security Exterior Acoustic Pedestrian Protection Static LED Headlamps w/ Adaptive Highbeam Assist (632, 608)				
Safety & Security • Exterior Acoustic Pedestrian Protection • Static LED Headlamps w/ Adaptive Highbeam Assist (632, 608)		 Illuminated Door Sill Panels (U25) 		
• Exterior Acoustic Pedestrian Protection • Static LED Headlamps w/ Adaptive Highbeam Assist (632, 608)				
	Safety & Security			
Blind Spot Assist (234) Active Lane Keeping Assist (243)	Exterior Acoustic Pedestrian Protection	 Static LED Headlamps w/ Adaptive Highbeam Assist (632, 608) 		
	• Blind Spot Assist (234)	Active Lane Keeping Assist (243)		

- Parking Package with Surround View System and PARKTRONIC (P47, 501, 235)
- Power Folding Exterior Mirrors with Logo Projection & Automatic Dimming of Driver's Side and Interior Mirror (P49, 500, 249, 587)

- GUARD 360 Vehicle Protection Plus (P82)
- Active Brake Assist (258)
- TIREFIT Tire Sealing Compound and Air Compressor (B51) (Note -Deleted with R66)
- Center Airbag

• Rear LED Taillamps with Lightband and Helix Signature

• **PRE-SAFE System (299)**

• Tire Pressure Monitoring System



2025 EQE SUV 04/28/2024 12:28:17 6

Performance & Handling

Adjustable Regenerative Braking with Steering Wheel Paddles	 Dual Permanently Synchronous Electric Motors with 215 kW Total Output 				
• 90.56 kWh High Voltage Battery	 Comfort Suspension with Selective Damping (485) 9.6 kW AC Charging 				
• DYNAMIC SELECT (B59)					
• 170 kW DC Fast Charging	 20" Wheels 				
	• 20 wheels				
Comfort & Convenience					
• MBUX Multimedia System with 12.8" OLED Portrait Display & 12.3"	• MBUX Navigation (PBG)				
Driver Display (PAI)	 Burmester Sound System with EQ Sound Experience, Sound 				
 MBUX EQ Navigation Services incl. Navi w/ Electric Intellgence, Active Pange Menitoring & Charging Station Availability (1211) 	Personalization & Dolby Atmos (810)				
Range Monitoring & Charging Station Availability (13U)	 Power Tilt/Sliding Panorama Roof (413) 				
MB-Tex Upholstery	• KEYLESS-GO Comfort Package w/ Seamless Door Handles & Hands-				
• 64-Color Ambient Lighting (894)	Free Access (P17)				
 Power Front Seats with Contour Ambient Lighting & Memory (275, 241, 242) 	• Garage Door Opener (232)				
241, 242)	• 2-Zone Automatic Climate Control w/ Pre-Entry Climate Control (580)				
• Fingerprint Scanner for MBUX Profile Authentication	 SiriusXM Satellite Radio w/ Trial Period (536) 				
Heated Front Seats (873)	Wireless Smartphone Integration (14U)				
• Front Wireless Smartphone Charger (897)	• Power Closing Trunklid (881)				
 Complementary Maintenance for 2 years / 20,000 Miles 	Illuminated Door Sill Panels (U25)				
• Storage Compartment Under Center Console (5B1)					
Safety & Security					
Exterior Acoustic Pedestrian Protection	 Static LED Headlamps w/ Adaptive Highbeam Assist (632, 608) 				
• Blind Spot Assist (234)	• Active Lane Keeping Assist (243)				
 Parking Package with Surround View System and PARKTRONIC (P47, 501, 235) 	 Power Folding Exterior Mirrors with Logo Projection & Automatic Dimming of Driver's Side and Interior Mirror (P49, 500, 249, 587) 				
GUARD 360 Vehicle Protection Plus (P82)	 Rear LED Taillamps with Lightband and Helix Signature 				
• Active Brake Assist (258)	• PRE-SAFE System (299)				
 TIREFIT Tire Sealing Compound and Air Compressor (B51) (Note - Deleted with R66) 	• Tire Pressure Monitoring System				
Center Airbag					

2025 EQE SUV 04/28/2024 12:28:17 7

 λ


EQE500X4

Performance & Handling	
 Adjustable Regenerative Braking with Steering Wheel Paddles 	Dual Permanently Synchronous Electric Motors with 300 kW Output
• 96 kWh High Voltage Battery	• Comfort Suspension with Selective Damping (485)
• DYNAMIC SELECT (B59)	• 9.6 kW AC Charging
• 170 kW DC Fast Charging	• 20" Wheels
AMG Line Exterior Package	• 10-Degree Rear Axle Steering
Comfort & Convenience	
• MBUX Hyperscreen with 12.3" Driver Display, 17.7" Central Display &	• MBUX Navigation (PBG)
12.3" Passenger Display	 Burmester Sound System with EQ Sound Experience, Sound
 MBUX EQ Navigation Services incl. Navi w/ Electric Intellgence, Active Range Monitoring & Charging Station Availability (13U) 	Personalization & Dolby Atmos (810)
Leather Upholstery	 Power Tilt/Sliding Panorama Roof (413)
 64-Color Ambient Lighting (894) 	 KEYLESS-GO Comfort Package w/ Seamless Door Handles & Hands- Free Access (P17)
 • Our color Ambient Lighting (894) • Power Front Seats with Contour Ambient Lighting & Memory (275, 	 Garage Door Opener (232)
241, 242)	 2-Zone Automatic Climate Control w/ Pre-Entry Climate Control (580)
• Fingerprint Scanner for MBUX Profile Authentication	 SiriusXM Satellite Radio w/ Trial Period (536)
Heated Front Seats (873)	 Wireless Smartphone Integration (14U)
• Front Wireless Smartphone Charger (897)	 Power Closing Trunklid (881)
 Complementary Maintenance for 2 years / 20,000 Miles 	
• Storage Compartment Under Center Console (5B1)	 Illuminated Door Sill Panels (U25)
Safety & Security	
Exterior Acoustic Pedestrian Protection	 Static LED Headlamps w/ Adaptive Highbeam Assist (632, 608)
• Blind Spot Assist (234)	• Active Lane Keeping Assist (243)
 Parking Package with Surround View System and PARKTRONIC (P47, 501, 235) 	 Power Folding Exterior Mirrors with Logo Projection & Automatic Dimming of Driver's Side and Interior Mirror (P49, 500, 249, 587)
GUARD 360 Vehicle Protection Plus (P82)	• Rear LED Taillamps with Lightband and Helix Signature
• Active Brake Assist (258)	• PRE-SAFE System (299)
• TIREFIT Tire Sealing Compound and Air Compressor (B51) (Note -	• Tire Pressure Monitoring System

- TIREFIT Tire Sealing Compound and Air Compressor (B51) (Note Deleted with R66)
- Center Airbag

Paint

Non-Metallic Paints





040 - Black

149 - Polar White

Metallic Paints



197 - Obsidian Black Metallic



842 - Twilight Blue Metallic







922 - Cirrus Silver Metallic

989 - Emerald Green Metallic

MANUFAKTUR Paints





956 - MANUFAKTUR Alpine Grey

883 - MANUFAKTUR Moonlight White Metallic

Code	Description	Availability	Price
040	Black		\$0
149	Polar White		\$0
197	Obsidian Black Metallic		\$0
842	Twilight Blue Metallic		\$0
922	Cirrus Silver Metallic		\$0
989	Emerald Green Metallic		\$0
992	Selenite Grey Metallic		\$0
771	Sonoran Brown Metallic		\$0
956	MANUFAKTUR Alpine Grey		\$1,750
883 (New)	MANUFAKTUR Moonlight White Metallic		\$1,750

Wheels



29R - 20" Five-Spoke Wheels w/ Wave Pattern Print

Not with AMG Line Exterior Package (DG1) or Extended Mobility Tires (R66). Available with Range-Optimized Summer Tires (R01) or All-Season Tires (R02) 20" MO 255/45 R20 on 8.5J x 20 ET38.5



R61 - 20" Five-Spoke Wheels w/ Black Accents

Not with AMG Line Exterior Package (DG1) or Extended Mobility Tires (R66) Available with Range-Optimized Summer Tires (R01) or All-Season Tires (R02) 20" MO 255/45 R20 on 8.5J x 20 ET38.5



96R - 20" Five-Spoke Aero Wheel w/ Mercedes-Benz Star Pattern

Not with AMG Line Exterior Package (DG1) or Extended Mobility Tires (R66). Available with Range-Optimized Summer Tires (R01) or All-Season Tires (R02) 20" MO 255/45 R20 on 8.5J x 20 ET38.5



70R - 21" Five Quad-Spoke Wheels w/ Black Accents

Not with AMG Line Exterior Package (DG1). Available with Range-Optimized Summer Tires (R01) or All-Season Tires (R02) 21" MO or MOE (R66) 265/40 R21 on 9.5J x 21 ET41.5



RRT - 20" AMG Five-Spoke Wheels w/ Matte Grey Cladding

Requires AMG Line Exterior Package (DG1). Not with Extended Mobility Tires (R66). Available with Range-Optimized Summer Tires (R01) or All-Season Tires (R02) 20" MO 255/45 R20 tires on 8.5J x 20 ET38.5



RWX - 21" AMG Multispoke Wheels w/ Black Accents

Requires AMG Line Exterior Package (DG1). Available with Range-Optimized Summer Tires (R01) or All-Season Tires (R02) 21" MO or MOE (R66) 265/40 R21 on 9.5J x 21 ET41.5

Codo Whool

Decomintion

Wheel Dimensiona Mehility Augilability MCDI

Code	Wheel Size	Description	Wheel Dimensions	Mobility	Availability	MSRP
29R	20"	Not with AMG Line Exterior Package (DG1) or Extended Mobility Tires (R66). Available with Range-Optimized Summer Tires (R01) or All-Season Tires (R02)	255/45 R20 on 8.5J x 20 ET38.5	МО	EQE350X, EQE350X4	\$0
R61	20"	Not with AMG Line Exterior Package (DG1) or Extended Mobility Tires (R66) Available with Range-Optimized Summer Tires (R01) or All-Season Tires (R02)	255/45 R20 on 8.5J x 20 ET38.5	МО	EQE350X, EQE350X4	\$0
96R	20"	Not with AMG Line Exterior Package (DG1) or Extended Mobility Tires (R66). Available with Range-Optimized Summer Tires (R01) or All-Season Tires (R02)	255/45 R20 on 8.5J x 20 ET38.5	МО	EQE350X, EQE350X4	\$0
70R	21"	Not with AMG Line Exterior Package (DG1). Available with Range-Optimized Summer Tires (R02)	265/40 R21 on 9.5J x 21 ET41.5	MO or MOE (R66)	EQE350X, EQE350X4	\$1,100
RRT	20"	Requires AMG Line Exterior Package (DG1). Not with Extended Mobility Tires (R66). Available with Range-Optimized Summer Tires (R01) or All-Season Tires (R02)	255/45 R20 tires on 8.5J x 20 ET38.5	МО	All Models	\$0
RWX	21"	Requires AMG Line Exterior Package (DG1). Available with Range-Optimized Summer Tires (R02)	265/40 R21 on 9.5J x 21 ET41.5	MO or MOE (R66)	All Models	\$1,100



Upholstery

MB Tex



111 - Black / Space Grey MB-Tex



121 - Black / Sable Brown MB-Tex



131 - Black / Biscaya Blue MB-Tex



109 - Neva Grey / Sable Brown MB-Tex



119 - Neva Grey / Biscaya Blue MB-Tex





221 - Black / Biscaya Blue Leather

209 - Neva Grey / Sable Brown Leather



201 - Black / Space Grey Leather

219 - Neva Grey / Biscaya Blue Leather

Nappa Leather



801 - Black / Space Grey Nappa Leather

Requires Multicontour Front Seats (DB6)



211 - Black / Sable Brown Leather

804 - Sable Brown / Black Nappa Leather Requires Multicontour Front Seats (DB6)



821 - Black / Biscaya Blue Nappa Leather Requires Multicontour Front Seats Package (DB6)

Fabric Headliners







 51U - Black Headliner
 5

 Only with Black Upholsteries (111, 121, 131,201, 211, 221, 801, 804, 821)
 Only with 804, 821

59U - Neva Grey Headliner Only with Neva Grey Upholsteries (109, 119, 209, 219)

61U - Black Microfiber Headliner

Only with Black Leather or Nappa Upholsteries (201, 211, 221, 801, 804, 821)



2025 EQE SUV 04/28/2024 12:28:17 11

Code	Description	Availability	Price
111	Black / Space Grey MB-Tex	EQE350X, EQE350X4	\$0
121	Black / Sable Brown MB-Tex	EQE350X, EQE350X4	\$0
131	Black / Biscaya Blue MB-Tex	EQE350X, EQE350X4	\$0
109	Neva Grey / Sable Brown MB-Tex	EQE350X, EQE350X4	\$0
119	Neva Grey / Biscaya Blue MB-Tex	EQE350X, EQE350X4	\$0
201	Black / Space Grey Leather	All Models	\$1,620 (EQE350X, EQE350X4) \$0 (EQE500X4)
211	Black / Sable Brown Leather	All Models	\$1,620 (EQE350X, EQE350X4) \$0 (EQE500X4)
221	Black / Biscaya Blue Leather	All Models	\$1,620 (EQE350X, EQE350X4) \$0 (EQE500X4)
209	Neva Grey / Sable Brown Leather	All Models	\$1,620 (EQE350X, EQE350X4) \$0 (EQE500X4)
219	Neva Grey / Biscaya Blue Leather	All Models	\$1,620 (EQE350X, EQE350X4) \$0 (EQE500X4)
801	Black / Space Grey Nappa Leather	All Models	\$2,990 (EQE350X, EQE350X4) \$1,370 (EQE500X4)
804	Sable Brown / Black Nappa Leather	All Models	\$2,990 (EQE350X, EQE350X4) \$1,370 (EQE500X4)
821	Black / Biscaya Blue Nappa Leather	All Models	\$2,990 (EQE350X, EQE350X4) \$1,370 (EQE500X4)
51U	Black Headliner Only with Black Upholsteries (111, 121, 131,201, 211, 221, 801, 804, 821)	EQE350X	\$0
59U	Neva Grey Headliner Only with Neva Grey Upholsteries (109, 119, 209, 219)	EQE350X	\$0

61U

Black Microfiber Headliner

EQE350X

\$1,600

Only with Black Leather or Nappa Upholsteries (201, 211, 221, 801, 804, 821)

Code	Upholstery	Seats	Floor Mats	Upper Dash/Lower Dash	Seat Belts	Steering Wheel	Headliner
111	Black / Space Grey MB-Tex	Black	Black	Space Grey w/ Rose Gold Stitching, Black	Black	Black	Black (51U)
121	Black / Sable Brown MB-Tex	Black	Black	Sable Brown w/ Rose Gold Stitching, Black	Black	Black	Black (51U)
131	Black / Biscaya Blue MB-Tex	Black	Black	Biscaya Blue w/ Rose Gold Stitching, Black	Black	Black	Black (51U)
109	Neva Grey / Sable Brown MB-Tex	Neva Grey	Sable Brown	Sable Brown w/ Rose Gold Stitching, Neva Grey	Neva Grey	Neva Grey	Neva Grey (59U)
119	Neva Grey / Biscaya Blue MB-Tex	Neva Grey	Biscaya Blue	Biscaya Blue w/ Rose Gold Stitching, Neva Grey	Neva Grey	Neva Grey	Neva Grey (59U)
201	Black / Space Grey Leather	Black	Black	Space Grey / Black	Black	Black	Black (51U) or Black Microfiber (61U)
211	Black / Sable Brown Leather	Black	Black	Sable Brown / Black	Black	Black	Black (51U) or Black Microfiber (61U)
221	Black / Biscaya Blue Leather	Black	Black	Biscaya Blue w/ Rose Gold Stitching, Black	Black	Black	Black (51U) or Black Microfiber (61U)
209	Neva Grey / Sable Brown Leather	Neva Grey	Sable Brown	Sable Brown / Neva Grey	Neva Grey	Neva Grey	Neva Grey (59U)
219	Neva Grey / Biscaya Blue Leather	Neva Grey	Biscaya Blue	Biscaya Blue / Neva Grey	Neva Grey	Neva Grey	Neva Grey (59U)
801	Black / Space Grey Nappa Leather	Black	Black	Space Grey / Black	Black	Black	Black (51U) or Black Microfiber (61U)
804	Sable Brown / Black Nappa Leather	Sable Brown	Black	Sable Brown / Black	Black	Black	Black (51U) or Black Microfiber (61U)
821	Black / Biscaya Blue Nappa Leather	Black	Black	Biscaya Blue w/ Rose Gold Stitching, Black	Black	Black	Black (51U) or Black Microfiber (61U)
51U	Black Headliner						

51U Black Headliner

Only with Black Upholsteries (111, 121, 131,201,

211, 221, 801, 804, 821)

59UNeva Grey Headliner

Only with Neva Grey Upholsteries (109, 119, 209,

219)

61U Black Microfiber Headliner Only with Black Leather or Nappa Upholsteries (201, 211, 221, 801, 804, 821)



2025 EQE SUV 04/28/2024 12:28:17 12

Trims



51H+331 - Laser-Cut Backlit Trim with Mercedes-Benz Star Pattern



H08 - Natural Grain Anthracite Linden Wood



H20 - Natural Grain Brown Magnolia Wood w/ Mercedes-Benz Star Pattern



07H - Natural Grain "Yacht-Design" Norway Maple Wood



H67 - Anthracite 3D Relief-Optic Trim



H20+781 - Natural Grain Brown Magnolia w/ Aluminum Mercedes-Benz Stars EQE 500 4M Only



07H+689 - Natural Grain Yacht-Design Norway Maple Wood EQE 500 4M Only



H08+775 - Natural Grain Anthracite Linden Wood EQE 500 4M Only

Code	Description	Availability	Price
51H+331	Laser-Cut Backlit Trim with Mercedes-Benz Star Pattern	EQE350X, EQE350X4	\$0
H08	Natural Grain Anthracite Linden Wood	EQE350X, EQE350X4	\$0
H20	Natural Grain Brown Magnolia Wood w/ Mercedes-Benz Star Pattern	EQE350X, EQE350X4	\$0
07H	Natural Grain "Yacht-Design" Norway Maple Wood	EQE350X, EQE350X4	\$1,515
H67	Anthracite 3D Relief-Optic Trim	EQE350X, EQE350X4	\$540
H20+781	Natural Grain Brown Magnolia w/ Aluminum Mercedes-Benz Stars EQE 500 4M Only	EQE500X4	\$0
07H+689	Natural Grain Yacht-Design Norway Maple Wood EQE 500 4M Only	EQE500X4	\$1,515
H08+775	Natural Grain Anthracite Linden Wood EQE 500 4M Only	EQE500X4	\$0



Packages

Code	Packages	Availability	MSRP
DY1	Exclusive Trim Requires Driver Assistance Package (DA2) and DIGITAL LIGHT Package (DA4) 878 - Active Ambient Lighting U19 - MBUX Augmented Reality for Navigation	All Models	\$850
DY2	 Pinnacle Trim Requires Driver Assistance Package (DA2) and DIGITAL LIGHT Package (DA4). Requires Energizing Comfort (PBP or PBR) P21 - Air Balance Package 589 - Front Door Animated Logo Projectors 878 - Active Ambient Light 72B - 100W USB-C Package 581 - Four-Zone Climate Control 444 - Head-Up Display U19 - MBUX Augmented Reality for Navigation 	All Models	\$0
DA4	 DIGITAL LIGHT Package 42U - Projection Function 316 - DIGITAL LIGHT w/ LED Lightband 43U - Animation Projection Function PAX - DIGITAL LIGHT Package 	All Models	\$1,200
DB8	 Front Multicontour Seating Package Not with MB-Tex Upholstery 401 - Ventilated Front Seats 436 - Comfort Front Headrests w/ Pillow 399 - Front Multicontour Seats w/ Massage Function 902 - Rapid-Heating Front Seats 	All Models	\$2,350
DBO	Winter Package Requires Ventilated Front Seats (401) or Front Multicontour Seating Package (DB8) 875 - Heated Windshield Washer System 443 - Heated Steering Wheel 872 - Heated Rear Seats 597 - Heated Windshield 	All Models	\$1,500
DG1	 AMG Line Exterior Package Requires RRT or RWX Wheels 772 - AMG Line Styling AMG Line Rear Bumper with Black and Chrome Accents P31 - AMG Line Exterior Package AMG Line Front Bumper with A-Wing Trim in High-Gloss Chrome Side Skirts in Black 	All Models	\$2,200
DA2	 Driver Assistance Package Requires Exclusive (DY1) or Pinnacle (DY2) K34 - Route-Based Speed Adaptation with End of Traffic Jam Function 272 - Evasive Steering Assist 513 - Traffic Sign Assist 233 - Active Distance Assist DISTRONIC 266 - Active Steering Assist with Hands-Off Warning 237 - Active Blind Spot Assist 292 - PRE-SAFE Impulse Side 546 - Active Speed Limit Assist K33 - Extended Automatic Restart in Traffic 	All Models	\$1,250



Options

Factory Options

Code	Options	Availability	MSRP
216	10-Degree Rear Axle Steering Standard EQE 500 4MATIC	EQE350X, EQE350X4	\$1,300
21U	Dashcam	All Models	\$200
24U	Illuminated Mercedes-Benz Star	All Models	\$500
401	Ventilated Front Seats Also included in Multicontour Front Seat Package (DB8)	All Models	\$450
443	Heated Steering Wheel	All Models	\$250
444	Head-Up Display Requires Exclusive Trim (DY1). Included in Pinnacle Trim (DY2)	All Models	\$1,100
451	3D Instrument Cluster	EQE350X, EQE350X4	\$990
489	AIRMATIC Air Suspension Includes Adaptive Damping System (215)	All Models	\$1,900
5B9	Black Carpeted Trunk Mat Recommended with Neva Grey Interiors	All Models	\$90
61U	Black Microfiber Headliner Not with MB-Tex Uholstery. Requires Black Leather or Nappa Leather.	All Models	\$1,600
846	Illuminated Running Boards	All Models	\$650
PAF+596	Acoustic Comfort Package w/ Heat, Noise & Infrared Glass Requires Exclusive Trim (DY1) or Pinnacle Trim (DY2)	All Models	\$1,100
PBR	Energizing Comfort Package Plus Requires Pinnacle Trim (DY2), Front Multicontour Seat Package (DB8) and either Winter Package (DB0) or Heated Steering Wheel (443)	All Models	\$0
PBP	Energizing Comfort Package Requires Pinnacle Trim (DY2)	All Models	\$0
P53+914	ENERGIZING AIR CONTROL PLUS w/ HEPA Filter	All Models	\$450

883 (New)	Soft Close Doors	All Models	\$0
P55	Night Package Requires AMG Line (DG1)	All Models	\$200
550	Class II Trailer Hitch Available only on 4MATIC models	EQE500X4, EQE350X4	\$600



2025 EQE SUV 04/28/2024 12:28:17 15

VPC Installed Options

Code	Options	Availability	MSRP
D43	All-Season Floormats		\$350
D07	Wheel Locking Bolts		\$175
D49	First-Aid Kit		\$35
D50	Premium Touchscreen Cleaning Cloth Standard EQE 500 4M		\$30
D12 (New)	Chrome Roof Spoiler Trim		\$375
D37	MB Star Set (License Plate Frame & Valve caps)		\$70

Specifications

 \checkmark

EQE350X

Powertrain	
Powertrain	Rear Permanently Synchronous Electric Motor with 215 kW Output
Power	288 Horsepower
Torque	417 lb-ft of Torque
Final Drive Ratio Rear	9.644
Interior Dimensions	
Head Room Front	39.5 in
Leg Room, Driver	40.6 in
Elbow Room, Front (in)	60.98
Hip Room, Front	56.3 in
Shoulder Room, Front	58.8 in
Head Room Rear	39.4 in
Leg Room, Rear	40.6 in
Cargo Room, Behind Second Row Seat (cu-ft)	14.0
Cargo Room, with Second Row Folded (cu-ft)	55.0
Drivetrain and Battery	
Drive Configuration	Rear Wheel Drive
Battery Size	96 kWh Lithium-Ion Battery
Suspension	Comfort Suspension w/ Selective Damping
Number of High-Voltage Modules	10
Number of High-Voltage Battery Cells	180
AC Charging Capacity (240V)	9.6 kW
AC Charging Time (240V)	11.5h (0-100%)
DC Fast Charging Capacity	170 kW
DC Fast Charging Time	32 minutes (10-80%)
Range & Efficiency	
Efficiency Figures	26 k M h / 100 m i
	36 kWh/100mi
City/Hwy MPGe	TBD
City/Hwy MPGe EPA-Certified Range	
EPA-Certified Range	TBD
	TBD
EPA-Certified Range Performance	TBD 307mi
EPA-Certified Range <i>Performance</i> Top Speed Acceleration 0-60 mph	TBD 307mi 130 mph
EPA-Certified Range Performance Top Speed Acceleration 0-60 mph Exterior Dimensions	TBD 307mi 130 mph 6.4 seconds
EPA-Certified Range <i>Performance</i> Top Speed Acceleration 0-60 mph <i>Exterior Dimensions</i> Vehicle Length (in)	TBD 307mi 130 mph
EPA-Certified Range <i>Performance</i> Top Speed Acceleration 0-60 mph <i>Exterior Dimensions</i>	TBD 307mi 130 mph 6.4 seconds 191.85
EPA-Certified Range Performance Top Speed Acceleration 0-60 mph Exterior Dimensions Vehicle Length (in) Vehicle Width (w/ Mirrors)	TBD 307mi 130 mph 6.4 seconds 191.85 84.3 in 76.4 in
EPA-Certified Range Performance Top Speed Acceleration 0-60 mph Exterior Dimensions Vehicle Length (in) Vehicle Width (w/ Mirrors)	TBD 307mi 130 mph 6.4 seconds 191.85 84.3 in
EPA-Certified Range Performance Top Speed Acceleration 0-60 mph Exterior Dimensions Vehicle Length (in) Vehicle Width (w/ Mirrors) Vehicle Width (w/o Mirrors) Vehicle Height (in) Wheelbase	TBD 307mi 130 mph 6.4 seconds 191.85 84.3 in 76.4 in 65.78
EPA-Certified Range Performance Top Speed Acceleration 0-60 mph Exterior Dimensions Vehicle Length (in) Vehicle Width (w/ Mirrors) Vehicle Width (w/o Mirrors) Wheelbase Turning Circle	TBD 307mi 130 mph 6.4 seconds 191.85 84.3 in 76.4 in 65.78 119.3 in
EPA-Certified Range Performance Top Speed Acceleration 0-60 mph Exterior Dimensions Vehicle Length (in) Vehicle Width (w/ Mirrors) Vehicle Width (w/o Mirrors) Vehicle Height (in) Wheelbase Turning Circle Turning Circle w/ 10-Degree Rear Axle Steering	TBD 307mi 130 mph 6.4 seconds 191.85 84.3 in 76.4 in 55.78 119.3 in 40.4 ft 34.4 ft
EPA-Certified Range Performance Top Speed Acceleration 0-60 mph Exterior Dimensions Vehicle Length (in) Vehicle Width (w/ Mirrors) Vehicle Width (w/o Mirrors) Vehicle Height (in) Wheelbase Turning Circle Turning Circle w/ 10-Degree Rear Axle Steering Track Width Front (in)	TBD 307mi 130 mph 6.4 seconds 191.85 84.3 in 76.4 in 65.78 119.3 in 40.4 ft 34.4 ft 60.86
EPA-Certified Range Performance Top Speed Acceleration 0-60 mph Exterior Dimensions Vehicle Length (in) Vehicle Width (w/ Mirrors) Vehicle Width (w/o Mirrors) Vehicle Height (in) Wheelbase Turning Circle Turning Circle w/ 10-Degree Rear Axle Steering Track Width Front (in)	TBD 307mi 130 mph 6.4 seconds 191.85 84.3 in 76.4 in 76.4 in 119.3 in 40.4 ft 34.4 ft 60.86 65.6
EPA-Certified Range Performance Top Speed Acceleration 0-60 mph Exterior Dimensions Vehicle Length (in) Vehicle Width (w/ Mirrors) Vehicle Width (w/o Mirrors) Vehicle Height (in) Wheelbase Turning Circle Turning Circle w/ 10-Degree Rear Axle Steering Track Width Front (in) Track Width Rear (in) Curb Weight (lbs)	TBD 307mi 130 mph 6.4 seconds 91.85 84.3 in 76.4 in 65.78 119.3 in 40.4 ft 60.86 65.78 54.3 in
EPA-Certified Range Performance Top Speed Acceleration 0-60 mph Exterior Dimensions Vehicle Length (in) Vehicle Width (w/ Mirrors) Vehicle Width (w/o Mirrors) Vehicle Height (in) Wheelbase Turning Circle Turning Circle w/ 10-Degree Rear Axle Steering Track Width Front (in) Curb Weight (lbs) Ground Clearance	TBD 307mi 130 mph 6.4 seconds 191.85 84.3 in 76.4 in 65.78 119.3 in 40.4 ft 60.86 65.78 54.3 in 60.86 61.93 65.74 65.75 65.76 65.78 65.78 65.78 65.78 65.78 65.78 65.78 65.78 65.78 65.78 65.79 65.6 65.71 65.72 65.73 65.74 65.75 65.75 65.75 65.75 65.75 65.75 65.75 65.75 65.75 65.75 65.75 65.75 65.75 65.75 65.75 65.75 <t< th=""></t<>
EPA-Certified Range Performance Top Speed Acceleration 0-60 mph Exterior Dimensions Vehicle Length (in) Vehicle Width (w/ Mirrors) Vehicle Width (w/o Mirrors) Vehicle Height (in) Yheelbase Turning Circle Turning Circle w/ 10-Degree Rear Axle Steering Track Width Front (in) Curb Weight (lbs) Ground Clearance Approach Angle at Max Load	TBD 307mi 130 mph 6.4 seconds 191.85 84.3 in 76.4 in 65.78 119.3 in 40.4 ft 64.6 65.78 57.70 63.71 63.72 63.73 75.9 75.9 75.9
EPA-Certified Range Performance Top Speed Acceleration 0-60 mph Exterior Dimensions Vehicle Length (in) Vehicle Width (w/ Mirrors) Vehicle Width (w/o Mirrors) Vehicle Height (in) Wheelbase Turning Circle Track Width Front (in) Track Width Rear (in) Curb Weight (lbs) Ground Clearance Approach Angle at Max Load	TBD 307mi 130 mph 6.4 seconds 191.85 84.3 in 76.4 in 65.78 119.3 in 40.4 ft 60.86 5.74 61.73 61.74 70.75° 21.8°
EPA-Certified Range Performance Top Speed Acceleration 0-60 mph Exterior Dimensions Vehicle Length (in) Vehicle Width (w/ Mirrors) Vehicle Width (w/o Mirrors) Vehicle Height (in) Wheelbase Turning Circle Track Width Front (in) Track Width Rear (in) Curb Weight (lbs) Ground Clearance Approach Angle at Max Load Departure Angle at Max Load Ramp Brakeover Angle at Max Load	TBD 307mi 130 mph 6.4 seconds 91.85 84.3 in 76.4 in 65.78 119.3 in 40.4 ft 34.4 ft 65.6 5.412.3 6.37 17.5° 21.8°
FPA-Certified Range Performance Top Speed Acceleration 0-60 mph Exterior Dimensions Vehicle Length (in) Vehicle Width (w/ Mirrors) Vehicle Width (w/ Mirrors) Vehicle Height (in) Wheelbase Turning Circle Turning Circle w/ 10-Degree Rear Axle Steering Track Width Front (in) Curb Weight (lbs) Ground Clearance Approach Angle at Max Load Penature Angle at Max Load Brake Disc Diameter Front/Rear (in)	TBD 307mi 130 mph 6.4 seconds 91.85 84.3 in 76.4 in 55.78 119.3 in 40.4 ft 60.86 55.78 15.78 119.3 in 10.4 ft 10.4 ft 10.86 5.78 119.3 in 12.3 in 13.4 ft 13.4 ft 14.4 ft 15.4 ft 15.7 ft 15.3 ft 15.4 ft 15.3 ft 15.3 ft 15.3 ft 15.3 ft
EPA-Certified Range Performance Top Speed Acceleration 0-60 mph Exterior Dimensions Vehicle Length (in) Vehicle Width (w/ Mirrors) Vehicle Width (w/o Mirrors) Vehicle Height (in) Wheelbase Turning Circle Turning Circle w/ 10-Degree Rear Axle Steering Track Width Front (in) Track Width Rear (in) Curb Weight (lbs) Ground Clearance Approach Angle at Max Load Ramp Brakeover Angle at Max Load Brake Disc Diameter Front/Rear (in) Front Overhang Length (in)	TBD 307mi 130 mph 6.4 seconds 191.85 84.3 in 76.4 in 65.78 119.3 In 40.4 ft 60.86 5.6 5.78 119.3 In 40.4 ft 10.86 5.78 119.3 In 40.4 ft 10.86 5.6 5.78 13.1 6.37 5.412.3 6.37 13.2° 13.35 / 14.88 5.425 / 14.88
EPA-Certified Range Performance Top Speed Acceleration 0-60 mph Exterior Dimensions Vehicle Length (in) Vehicle Width (w/ Mirrors) Vehicle Width (w/ Mirrors) Vehicle Height (in) Wheelbase Turning Circle Turning Circle w/ 10-Degree Rear Axle Steering Track Width Front (in) Curb Weight (lbs) Ground Clearance Approach Angle at Max Load Brake Over Angle at Max Load Brake Disc Diameter Front/Rear (in)	TBD 307mi 130 mph 6.4 seconds 191.85 84.3 in 76.4 in 76.4 in 19.3 Ni 40.4 ft 63.6 5.78 19.3 in 40.4 ft 63.6 5.76 19.3 in 40.4 ft 10.86 63.6 5.78 19.3 in 40.4 ft 10.3 ft 63.6 5.78 13.1 (2000) 13.2 (2000) 13.2 (2000) 15.35 / 14.88



EQE350X4

Powertrain	
Powertrain	Dual Permanently Synchronous Electric Motors with 215 kW Total Output
Power	288 Horsepower
Torque	564 lb-ft of Torque
Interior Dimensions	
Head Room Front	39.5 in
Leg Room, Driver	40.6 in
Elbow Room, Front (in)	60.98
Head Room Rear	39.4 in
Shoulder Room, Front	58.8 in
Hip Room, Front	56.3 in
Leg Room, Rear	40.6 in
Cargo Room, Behind Second Row Seat (cu-ft)	14.0
Cargo Room, with Second Row Folded (cu-ft)	55.0
Drivetrain and Battery	
Drive Configuration	4MATIC All-Wheel Drive
Battery Size	90.56 kWh Lithium-Ion Battery
Suspension	Comfort Suspension w/ Selective Damping
Number of High-Voltage Modules	
AC Charging Capacity (240V)	9.6 kW 10.75h (0-100%)
AC Charging Time (240V) DC Fast Charging Capacity	170 kW
DC Fast Charging Time	32 minutes (10-80%)
Range & Efficiency	
Efficiency Figures	40 kWh/100mi
City/Hwy MPGe	88/82/85 Combined
EPA-Certified Range	265 mi
Performance	
Top Speed	130 mph
Acceleration 0-60 mph	6.2 seconds
Exterior Dimensions	
Vehicle Length	191.5 in
Vehicle Width (w/ Mirrors)	84.3 in
Vehicle Width (w/o Mirrors)	76.4 in
Vehicle Height (in)	65.78
Wheelbase	119.3 in
Turning Circle	40.4 ft
Turning Circle w/ 10-Degree Rear Axle Steering	34.5 ft
Track Width Front (in)	65.11
Track Width Rear (in)	5 577 6
Curb Weight (lbs) Front Overhang Length (in)	5,577.6 34.76
Rear Overhang Length (in)	37.4
Permissible Gross Vehicle Weight (lbs)	6.790.24
Brake Disc Diameter Front/Rear (in)	15.35 / 14.88
Ramp Brakeover Angle at Max Load	13.2°
Departure Angle at Max Load	21.8°
Approach Apple at Max Load	17 50

Approach Angle at Max Load	17.5°
Ground Clearance	6.37





EQE500X4

Powertrain	
Powertrain	Dual Permanently Synchronous Electric Motors with 300 kW Output
Power	402 Horsepower
Torque	633 lb-ft of Torque
Interior Dimensions	
Cargo Room, with Second Row Folded (cu-ft)	55.0
Cargo Room, Behind Second Row Seat (cu-ft)	14.0
Leg Room, Rear	40.6 in
Head Room Rear	39.4 in
Shoulder Room, Front	58.8 in
Hip Room, Front	56.3 in
Leg Room, Driver	40.6 in
Head Room Front	39.5 in
Elbow Room, Front (in)	60.98
Drivetrain and Battery	
Drive Configuration	4MATIC All-Wheel Drive
Battery Size	96 kWh Lithium-Ion Battery
Suspension	Comfort Suspension w/ Selective Damping
Number of High-Voltage Modules	10
AC Charging Capacity (240V)	9.6 kW
AC Charging Time (240V)	11.5 hours (10-100% SOC)
DC Fast Charging Capacity	170 kW
DC Fast Charging Time	32 minutes (10-80%)
Range & Efficiency	
Efficiency Figures	38 kWh / 100mi
City/Hwy MPGe	91 city / 86 highway / 89 combined
EPA-Certified Range	287 mi
Performance	
Top Speed	130 mph
Acceleration 0-60 mph (sec)	4.7
Exterior Dimensions	
Vehicle Length (in)	192.13
Vehicle Width (w/ Mirrors) (in)	84.3
Vehicle Width (w/o Mirrors) (in)	76.4
Vehicle Height (in)	65.78
Wheelbase	119.3 in
Turning Circle w/ 10-Degree Rear Axle Steering	40.4 ft 34.5 ft
Turning Circle w/ 10-Degree Rear Axle Steering Track Width Front (in)	65.12
Track Width Rear (in)	65.31
Curb Weight (lbs)	5,681.31
Front Overhang Length (in)	34.76
Rear Overhang Length (in)	37.4
Permissible Gross Vehicle Weight (lbs)	6.790.24
Brake Disc Diameter Front/Rear (in)	15.35 / 14.88
Ramp Brakeover Angle at Max Load	13.3°
Departure Angle at Max Load	22.2°

Approach Angle at Max Load	17.7°
Ground Clearance	6.37





Options In Detail

Gallery