2024 GLE SUV Order Guide





Table of Contents

| 1 | General Information |
|-----|-----------------------|
| 2 | What's New |
| 3 | Models |
| 4 | Equipment |
| 4.1 | Standard Equipment |
| 4.2 | Exterior Paint Colors |
| 4.3 | Wheels |
| 4.4 | Interior Upholstery |
| 4.6 | Interior Trims |
| 4.7 | Packages |
| 4.8 | Options |
| 4.9 | Specifications |
| 5 | Options In Detail |
| 6 | Gallery |



General Information

Important Note

The information presented in this guide is based on the most current information available and is intended for internal use only. Mercedes-Benz reserves the right to make changes at any time, without notice, to colors, materials, equipment, special specifications and models.

Pricing may not yet be finalized for some models or options.

Due to variances among monitors and printers the colors that appear on your screen and printouts may not be exact.

For illustrative purposes, some images may show vehicles with European Specification.

Revision History

| Date | Description |
|------------|--|
| 08/22/2023 | MANUFAKTUR Dimond White (799) is discontinued beginning with January production. MANUFAKTUR Moonlight White (885) will be available starting with with April production. |
| 07/14/2023 | AMG GLE63 - Option B07 AMG High-Performance Ceramic Compound Braking System is no longer availble due to global capacity issues fro the remainder of MY24 Production |
| 07/13/2023 | GLE450E4: EPA Electric Range Added: 48 miles |
| 06/22/2023 | AMG GLE53 - Option 465 AMG ACTIVE RIDE CONTROL is currently delayed |
| 06/16/2023 | GLE580W4 DOG go live |
| 05/23/2023 | AMG GLE 53 Winter Package (PAV) required content for all builds through July production. |
| 05/22/2023 | GLE 53 & 63 Wheel avaliblity updated RZW , RWD , RWE |
| 05/02/2023 | PAV Package Price update for GLE53 |
| 04/25/2023 | Base MSRP added for GLE350W4, GLE450W4, and GLE450E4. |
| 03/23/2023 | AMG Option 6U6 AMG fuel cap - Is currently delayed |
| 03/09/2023 | Black (040), Twilight Blue (842), Cirrus SIlver (922), & MANUFAKTUR Cardinal Red (996) are delayed until May production. Emerald Green (989) & MANUFAKTUR Diamond White (799) are delayed until June production. |
| 03/07/2023 | MY24 GLE53W4 & GLE63W4S DOG published |
| 02/21/2023 | GLEPHE4 name updated to GLE450E4. |
| 02/14/2023 | MY24 GLE350W4, GLE450W4, GLEPHE4 DOG published. |



What's New

| Standard Equipment | |
|---|--|
| GLE350W (2WD) is no longer available New Headlight and Taillight design Latest Generation Steering Wheel with capacitive controls Surround View System (P47) with Transparent Hood feature (04U) Two 100W USB-C ports in the rear (U82) | New Front Bumper and Grille Design Latest generation Mercedes-Benz User Experience (MBUX) - NTG7 Passenger Seat Memory (275) Front Air Vents now in chrome finish |
| Optional Equipment | |
| New offering structure with Premium Trim (Standard), Exclusive Trim, and Pinnacle Trim 115V AC Power Outlet (U80) is no longer available | Updated Burmester Surround Sound System w/ Dolby Atmos, Sound Personalization, and Online Music Streaming (810+22U+32U) |
| Paints | |
| Twilight Blue Metallic (842) | MANUFAKTUR Alpine Grey (956) |
| Upholstery | |
| Bahia Brown replaces Espresso Brown | All new Catalana Beige Leather (225) |
| Trim | |
| MANUFAKTUR Brown Linden Wood Flowing Lines (H34) & MANUFAKTUR Natural Grain Black Wood (H35) trims are no longer available MANUFAKTUR Piano Lacquer Flowing Lines (H11) is now available | Brown Linden Wood (04H) replaces Grey Linden Wood (H18) |



Models







GLE350W4 (167.145)

- MSRP: \$62,650
- Transmission: 9G-TRONIC 9-Speed Automatic
 Transmission
- Acceleration 0-60 (sec): 7.0
- Engine Configuration: 2.0L Inline-4 Turbo w/48V Mild Hybrid System
- Power (hp): 255 hp (ICE), 20 hp (ISG)
- Torque (lb-ft): 295 lb-ft (ICE), 148 lb-ft (ISG)
- Launch Date: Q2 2023

GLE450E4 (167.146)

- MSRP: \$69,500
- Transmission: 9G-TRONIC 9-Speed Automatic
 Transmission
- Acceleration 0-60 (sec): 5.8
- Engine Configuration: 2.0L inline-4 turbo Plug-In Hybrid
- Power (hp): 248 hp (ICE) + 134 hp (Battery)
- Torque (lb-ft): 295 lb-ft (ICE) + 325 lb-ft (Battery)
- Launch Date: Q3 2023

GLE450W4 (167.159)

- MSRP: \$69,500
- Transmission: 9G-TRONIC 9-Speed Automatic
 Transmission
- Acceleration 0-60 (sec): 5.3
- Engine Configuration: 3.0L inline-6 turbo engine
 w/ 48V Mild Hybrid System
- Power (hp): 375 hp (ICE) 20 hp (ISG)
- Torque (lb-ft): 369 lb-ft (ICE) 148 lb-ft (ISG)
- Launch Date: Q2 2023



GLE580W4 (167.185)

- MSRP: \$86,700
- Transmission: 9G-TRONIC 9-Speed Automatic
 Transmission
- Acceleration 0-60 (sec): 4.3
- Engine Configuration: 4.0L V8 biturbo w/ 48VMild Hybrid System
- Power (hp): 510 hp (ICE), 22 hp (ISG)
- Torque (lb-ft): 538 lb-ft (ICE), 184 lb-ft (ISG)
- Launch Date: Q3 2023



5

Standard Equipment

GLE350W4

| Performance & Handling | |
|--|---|
| 9G-TRONIC 9-Speed Automatic Transmission | • 19" MB wheels |
| All-Season Tires | • 2.0L Inline-4 Turbo w/ 48V Mild Hybrid System (255 hp, 295 lb-ft) |
| Steel Suspension | 4MATIC® All-Wheel Drive |
| DYNAMIC SELECT | • ECO Start/Stop |
| Comfort & Convenience | |
| • 889 KEYLESS-GO | • 414 Power tilt/sliding sunroof |
| • 632 LED headlamps | L2B Multifunctional steering wheel with Capacitive Controls |
| Touchpad in center console | MBUX User Interface |
| • 12.3" fully digital instrument cluster | • 868 12.3" Media Display with touchscreen |
| • 14U Wireless Smartphone Integration | Apple CarPlay and Android Auto |
| USB-C Ports | • 362 HERMES Communications module LTE |
| • 365 MB Navigation with Live Traffic and Map Updates for 1 year | • 235 Active Parking Assist |
| • 873 Heated Front Seats | P64 Power Front Seats with 4-Way Lumbar Support and Memory |
| • 580 2-Zone Climate control | • 232 Garage Door Opener |
| • 723 Load Compartment Cover | 890 Power Lift gate |
| • 690 Spare tire | • 543 Double Sun Visors |
| • 840 Privacy Glass | P49 Mirror Package (Power Folding Mirrors, Auto-dimming Driver and |
| Roof rails | Rearview Mirrors, Mirror Logo Projector) |
| 876 64 Color Ambient Lighting | HANDS-FREE-ACCESS |
| • 897 Wireless Charging | • 536 SiriusXM Radio |
| Safety & Security | |
| • ATTENTION ASSIST® | 234 Blind Spot Assist |
| • PRE-SAFE® | • 258 Active Brake Assist |
| • 351 eCall-Emergency System | Vehicle Exit Warning |



• P82 GUARD 360 Alarm System

• P47 Surround View System

6

• 608 Adaptive Highbeam Assist

Performance & Handling 9G-TRONIC 9-Speed Automatic Transmission • 19" MB wheels All-Season Tires 2.0L inline-4 turbo Plug-In Hybrid • 23.3 kWh Battery Combined Output - 381hp, 479 lb-ft Steel Suspension 4MATIC® All-Wheel Drive DYNAMIC SELECT Comfort & Convenience • 889 KEYLESS-GO Touchpad in center console • 14U Wireless Smartphone Integration • 365 MB Navigation with Live Traffic and Map Updates for 1 year • 690 Spare tire • 580 2-Zone Climate control Roof rails 897 Wireless Charging HANDS-FREE-ACCESS 543 Double Sun Visors • 232 Garage Door Opener • 235 Active Parking Assist Apple CarPlay and Android Auto MBUX User Interface • 414 Power tilt/sliding sunroof • 632 LED headlamps • 12.3" fully digital instrument cluster USB-C Ports • 723 Load Compartment Cover 873 Heated Front Seats 840 Privacy Glass 876 64 Color Ambient Lighting • L2B Multifunctional steering wheel with Capacitive Controls • 868 12.3" Media Display with touchscreen 362 HERMES Communications module LTE P64 Power Front Seats with 4-Way Lumbar Support and Memory • P49 Mirror Package (Power Folding Mirrors, Auto-dimming Driver and 890 Power Lift gate **Rearview Mirrors, Mirror Logo Projector)** • 536 SiriusXM Radio Safety & Security ATTENTION ASSIST® • 234 Blind Spot Assist • 351 eCall-Emergency System Vehicle Exit Warning • P47 Surround View System • PRE-SAFE® P82 GUARD 360 Alarm System 258 Active Brake Assist



• 608 Adaptive Highbeam Assist

| Performance & Handling | |
|--|--|
| 9G-TRONIC 9-Speed Automatic Transmission | • 19" MB wheels |
| All-Season Tires | • 3.0L inline-6 turbo engine w/ 48V Mild Hybrid System (375 hp, 369 lb-ft) |
| Steel Suspension | 4MATIC® All-Wheel Drive |
| DYNAMIC SELECT | ECO Start/Stop |
| Comfort & Convenience | |
| • 889 KEYLESS-GO | 414 Power tilt/sliding sunroof |
| • 632 LED headlamps | L2B Multifunctional steering wheel with Capacitive Controls |
| • 868 12.3" Media Display with touchscreen | • 12.3" fully digital instrument cluster |
| MBUX User Interface | Touchpad in center console |
| • 14U Wireless Smartphone Integration | Apple CarPlay and Android Auto |
| USB-C Ports | • 362 HERMES Communications module LTE |
| P64 Power Front Seats with 4-Way Lumbar Support and Memory | • 873 Heated Front Seats |
| 235 Active Parking Assist | • 365 MB Navigation with Live Traffic and Map Updates for 1 year |
| • 580 2-Zone Climate control | • 232 Garage Door Opener |
| • 723 Load Compartment Cover | 890 Power Lift gate |
| P49 Mirror Package (Power Folding Mirrors, Auto-dimming Driver and | • 840 Privacy Glass |
| Rearview Mirrors, Mirror Logo Projector) | • 690 Spare tire |
| • 543 Double Sun Visors | • HANDS-FREE-ACCESS |
| Roof rails | • 536 SiriusXM Radio |
| 876 64 Color Ambient Lighting | Metallic Paint |
| 897 Wireless Charging | |
| Safety & Security | |
| Vehicle Exit Warning | ATTENTION ASSIST® |
| 234 Blind Spot Assist | • PRE-SAFE® |
| • 258 Active Brake Assist | 608 Adaptive Highbeam Assist |
| P82 GUARD 360 Alarm System | • 351 eCall-Emergency System |
| P47 Surround View System | |
| | |



Performance & Handling

- 9G-TRONIC 9-Speed Automatic Transmission
- All-Season Tires
- 4MATIC® All-Wheel Drive
- ECO Start/Stop
- Adaptive Damping System (ADS+)

- GLE 580 4M: 20" AMG Wheels
- 4.0L V8 biturbo w/ 48V Mild Hybrid System (510 hp, 538 lb-ft)
- DYNAMIC SELECT
- AIRMATIC® Air Suspension

Comfort & Convenience

- 889 KEYLESS-GO
- 632 LED headlamps
- 868 12.3" Media Display with touchscreen
- MBUX User Interface
- 362 HERMES Communications module LTE
- Apple CarPlay and Android Auto
- P64 Power Front Seats with 4-Way Lumbar Support and Memory
- 235 Active Parking Assist
- 890 Power Lift gate
- 232 Garage Door Opener
- P49 Mirror Package (Power Folding Mirrors, Auto-dimming Driver and **Rearview Mirrors, Mirror Logo Projector)**
- 543 Double Sun Visors
- 536 SiriusXM Radio
- HANDS-FREE-ACCESS
- 897 Wireless Charging
- 810 Burmester® Surround Sound System
- U19 Augmented Video for Navigation

- 414 Power tilt/sliding sunroof
- L2B Multifunctional steering wheel with Capacitive Controls
- 12.3" fully digital instrument cluster
- Touchpad in center console
- USB-C Ports
- 14U Wireless Smartphone Integration
- 873 Heated Front Seats
- 365 MB Navigation with Live Traffic and Map Updates for 1 year
- 723 Load Compartment Cover
- 580 2-Zone Climate control
- 840 Privacy Glass
- 690 Spare tire
- 876 64 Color Ambient Lighting
- Roof rails
- Metallic Paint
- 401 Ventilated Front Seats

Safety & Security

- Vehicle Exit Warning
- P47 Surround View System
- 608 Adaptive Highbeam Assist
- P82 GUARD 360 Alarm System
- 351 eCall-Emergency System

- 258 Active Brake Assist
- ATTENTION ASSIST®
- 234 Blind Spot Assist
- PRE-SAFE®



9

Paint

Non-Metallic Paints





040U - Black

149U - Polar White

Metallic Paints









197U - Obsidian Black

922U - Cirrus Silver


989U - Emerald Green

842U - Twilight Blue



992U - Selenite Grey

MANUFAKTUR Paints






799U - MANUFAKTUR Diamond **White Metallic** No longer available after December



996U - MANUFAKTUR Cardinal Red Metallic



956U - MANUFAKTUR Alpine Grey



White Metallic

885U - MANUFAKTUR Moonlight

Available beginning with April Production

| production | | | |
|--------------------------------|--|--------------|--|
| Code | Description | Availability | Price |
| 040U | Black | All Models | \$0 |
| 149U | Polar White | All Models | \$0 |
| 197U | Obsidian Black | All Models | \$750 (GLE350W4) \$0 (GLE450E4, GLE450W4, GLE580W4) |
| 922U | Cirrus Silver | All Models | \$750 (GLE350W4) \$0 (GLE450E4, GLE450W4, GLE580W4) |
| 989U | Emerald Green | All Models | \$750 (GLE350W4) \$0 (GLE450E4, GLE450W4, GLE580W4) |
| 842U (New) | Twilight Blue | All Models | \$750 (GLE350W4) \$0 (GLE450E4, GLE450W4, GLE580W4) |
| 992U | Selenite Grey | All Models | \$750 (GLE350W4) \$0 (GLE450E4, GLE450W4, GLE580W4) |
| 799U (Limited Availability) | MANUFAKTUR Diamond White Metallic No longer available after December production | All Models | \$1,750 |
| 996U | MANUFAKTUR Cardinal Red Metallic | All Models | \$1,750 |
| 956U (New) | MANUFAKTUR Alpine Grey | All Models | \$1,750 |
| 885U (New) | MANUFAKTUR Moonlight White Metallic Available beginning with April Production | All Models | \$1,750 |

Wheels



27R - 19" 10-Spoke Wheels

For GLE450E4, Extended Mobility Tires (R66) replaces spare wheel (690)

19"

R02 (All-Season tires), 690 (Spare Wheel) 19" Twin 5-Spoke Wheels 255/50 R19 on 8 J x 19 ET 61 (Front) 255/50 R19 on 8 J x 19 ET 61 (Rear)



30R - 20" Twin 5-Spoke Wheels

For GLE450E4, Extended Mobility Tires (R66) replaces spare wheel (690) 20"

R02 (All-Season tires), 690 (Spare Wheel) 20" Twin 5-Spoke Wheels

275/50 R20 on 8.5 J x 20 ET 55.5 (Front) 275/50 R20 on 8.5 J x 20 ET 42 (Rear)



60R - 20" 10-Spoke Wheels

For GLE450E4, Extended Mobility Tires (R66) replaces spare wheel (690) 20"

R02 (All-Season tires), 690 (Spare Wheel) 20" 10-Spoke Wheels

275/50 R20 on 8.5 J x 20 ET 55.5 (Front) 275/50 R20 on 8.5 J x 20 ET 42 (Rear)



RZV - 20" AMG Twin 5-Spoke Wheels

Standard on GLE 580 4M. Requires AMG Line Exterior (DG1PKG) . For GLE450E4, Extended Mobility Tires (R66) replaces spare wheel (690)

20"

R02 (All-Season tires), 690 (Spare Wheel) 20" AMG Twin 5-Spoke Wheels 275/50 R20 on 9 J x 20 ET 57 (Front) 275/50 R20 on 9 J x 20 ET 44 (Rear)



RZW - 20" AMG Twin 5-Spoke Wheels w/ Black Accents

Requires AMG Line Exterior (DG1PKG).
Requires Night Package (DC1PKG). For GLE450E4, Extended Mobility Tires (R66) replaces spare wheel (690)

20"

R02 (All-Season tires), 690 (Spare Wheel)
20" AMG 5-Spoke Wheels w/ Black Accents
275/50 R20 on 9 J x 20 ET 57 (Front) 275/50
R20 on 9 J x 20 ET 44 (Rear)



RWA - 21" AMG Multispoke Wheels

Requires AMG Line Exterior (DG1PKG). For GLE450E4, TIREFIT (B51) replaces spare wheel (690)

21"

R02 (All-Season tires), 690 (Spare Wheel)
21" AMG Multispoke Wheels
275/45 R21 on 10 J x 21 ET 54 (Front) 315/40

R21 on 11 J x 21 ET 49 (Rear)

(DC1PKG). Requires AIRMATIC Suspension Package (DC8PKG)



RYA - 21" AMG 5-Spoke Wheels w/ Black Accents

Requires AMG Line Exterior (DG1PKG). Requires Night Package (DC1PKG). For GLE450E4, TIREFIT (B51) replaces spare wheel (690)

21"

R02 (All-Season tires), 690 (Spare Wheel) 21" AMG Twin 5-Spoke Wheels w/ Black

Accents

275/45 R21 on 10 J x 21 ET 54 (Front) 315/40 R21 on 11 J x 21 ET 49 (Rear)



RPJ - 22" AMG Twin 5-Spoke Wheels - Black

Requires AMG Line Exterior (DG1PKG).
Requires Night Package (DC1PKG). Requires
AIRMATIC Suspension Package (DC8PKG)
22"

R01 (High-Performance tires), 690 (Spare Wheel)

22" AMG Twin 5-Spoke Wheels - Black 285/40 R 22 on 10 J 22 ET 56.1 (Front) 325/35 R 22 on 11 J 22 ET 50 (Rear)

| Code | Wheel Size | Description | Wheel Dimensions | Mobility | Availability | MSRP |
|--------------|---------------|--|--|---|------------------------------------|---------|
| 27R (New) | 19" | 19" Twin 5-Spoke Wheels For GLE450E4, Extended Mobility Tires (R66) replaces spare wheel (690) | 255/50 R19 on 8 J x 19 ET 61 (Front) 255/50 R19 on 8 J x 19 ET 61 (Rear) | R02 (All-Season tires), 690 (Spare Wheel) | GLE350W4, GLE450W4, GLE450E4 | \$0 |
| 30R (New) | 20" | 20" Twin 5-Spoke Wheels For GLE450E4, Extended Mobility Tires (R66) replaces spare wheel (690) | 275/50 R20 on 8.5 J x 20 ET 55.5 (Front) 275/50 R20 on 8.5 J x 20 ET 42 (Rear) | R02 (All-Season tires), 690 (Spare Wheel) | GLE350W4, GLE450W4, GLE450E4 | \$1,050 |
| 60R (New) | 20" | 20" 10-Spoke Wheels For GLE450E4, Extended Mobility Tires (R66) replaces spare wheel (690) | 275/50 R20 on 8.5 J x 20 ET 55.5 (Front) 275/50 R20 on 8.5 J x 20 ET 42 (Rear) | R02 (All-Season tires), 690 (Spare Wheel) | GLE350W4, GLE450W4, GLE450E4 | \$1,050 |
| RZV | 20" | 20" AMG Twin 5-Spoke Wheels Standard on GLE 580 4M. Requires AMG Line Exterior (DG1PKG) . For GLE450E4, Extended Mobility Tires (R66) replaces spare wheel (690) | 275/50 R20 on 9 J x 20 ET 57 (Front) 275/50 R20 on 9 J x 20 ET 44 (Rear) | R02 (All-Season tires), 690 (Spare Wheel) | All Models | \$0 |
| RZW | 20" | 20" AMG 5-Spoke Wheels w/ Black Accents Requires AMG Line Exterior (DG1PKG). Requires Night Package (DC1PKG). For GLE450E4, Extended Mobility Tires (R66) replaces spare wheel (690) | 275/50 R20 on 9 J x 20 ET 57 (Front) 275/50 R20 on 9 J x 20 ET 44 (Rear) | R02 (All-Season tires), 690 (Spare Wheel) | All Models | \$0 |
| RWA | 21" | 21" AMG Multispoke Wheels Requires AMG Line Exterior (DG1PKG). For GLE450E4, TIREFIT (B51) replaces spare wheel (690) | 275/45 R21 on 10 J x 21 ET 54 (Front) 315/40 R21 on 11 J x 21 ET 49 (Rear) | R02 (All-Season tires), 690 (Spare Wheel) | All Models | \$1,100 |
| RYA (New) | 21" | 21" AMG Twin 5-Spoke Wheels w/ Black Accents Requires AMG Line Exterior (DG1PKG). Requires Night Package (DC1PKG). For GLE450E4, TIREFIT (B51) replaces spare wheel (690) | 275/45 R21 on 10 J x 21 ET 54 (Front) 315/40 R21 on 11 J x 21 ET 49 (Rear) | R02 (All-Season tires), 690 (Spare Wheel) | All Models | \$1,100 |
| RPJ (New) | 22" | 22" AMG Twin 5-Spoke Wheels - Black Requires AMG Line Exterior (DG1PKG). Requires Night Package | 285/40 R 22 on 10 J 22 ET 56.1 (Front) 325/35 R 22 on 11 J 22 ET 50 | R01 (High-Performance tires), 690 (Spare Wheel) | GLE580W4, GLE450W4 | \$2,750 |

(Rear)




Upholstery

MB Tex



111A - Black MB-Tex MB-Tex not with Pinncale Trim (DX2)




124A - Bahia Brown / Black MB-Tex MB-Tex not with Pinnacle Trim (DX2)


135A - Macchiato/ Black MB-Tex

MB-Tex not with Pinnacle Trim (DX2)

Leather




201A - Black leather Textured Leather



224A - Bahia Brown/ Black Leather

Textured Leather




215A - Macchiato/ Black Leather



225A - Catalana Beige/ Black Leather

Nappa Leather



801A - Black Nappa Leather

Requires AMG Line Interior (DG2PKG). Not with Multicontour Seats (399). AMG Line upholstery (801/885) only available with headliner black (51U)



885A - White/ Black Nappa Leather

Requires AMG Line Interior (DG2PKG). Not with Multicontour Seats (399). AMG Line upholstery (801/885) only available with headliner black (51U)

Exclusive Nappa Leather



951A - Black Exclusive Nappa Leather



12

| Code | Description | Availability | Price |
|---------------|---|------------------------------------|---|
| 111A | Black MB-Tex MB-Tex not with Pinncale Trim (DX2) | GLE350W4, GLE450W4, GLE450E4 | \$0 |
| 124A (New) | Bahia Brown / Black MB-Tex MB-Tex not with Pinnacle Trim (DX2) | GLE350W4, GLE450W4, GLE450E4 | \$0 |
| 135A | Macchiato/ Black MB-Tex MB-Tex not with Pinnacle Trim (DX2) | GLE350W4, GLE450W4, GLE450E4 | \$0 |
| 201A | Black leather | All Models | \$1,620 (GLE350W4, GLE450E4, GLE450W4) \$0 (GLE580W4) |
| 224A (New) | Bahia Brown/ Black Leather | All Models | \$1,620 (GLE350W4, GLE450E4, GLE450W4) \$0 (GLE580W4) |
| 215A | Macchiato/ Black Leather | All Models | \$1,620 (GLE350W4, GLE450E4, GLE450W4) \$0 (GLE580W4) |
| 225A (New) | Catalana Beige/ Black Leather | All Models | \$1,620 (GLE350W4, GLE450E4, GLE450W4) \$0 (GLE580W4) |
| 801A | Black Nappa Leather Requires AMG Line Interior (DG2PKG). Not with Multicontour Seats (399). AMG Line upholstery (801/885) only available with headliner black (51U) | All Models | \$0 |
| 885A | White/ Black Nappa Leather Requires AMG Line Interior (DG2PKG). Not with Multicontour Seats (399). AMG Line upholstery (801/885) only available with headliner black (51U) | All Models | \$0 |
| 951A | Black Exclusive Nappa Leather | All Models | \$2,990 (GLE350W4, GLE450E4, GLE450W4) \$1,370 (GLE580W4) |

| Code | Upholstery | Seats | Floor Mats | Upper Dash/Lower Dash | Seat Belts | Steering Wheel | Headliner |
|---------------|--|-------------------|---------------|-----------------------------|---------------|-------------------|---|
| 111A | Black MB-Tex MB-Tex not with Pinncale Trim (DX2) | Black | Black | Black/Black | Black | Black | Crystal Grey (58U) or Black (51U) |
| 124A (New) | Bahia Brown / Black MB-Tex MB-Tex not with Pinnacle Trim (DX2) | Bahia brown | Black | Black/Bahia brown | Black | Black | Crystal Grey (58U) or Black (51U) |
| 135A | Macchiato/ Black MB-Tex MB-Tex not with Pinnacle Trim (DX2) | Macchiato | Black | Black / Macchiato | Macchiato | Black | Macchiato (55U) or Black (51U) |
| 201A | Black leather | Black | Black | Black/Black | Black | Black | Crystal Grey (58U) or Black (51U) |
| 224A (New) | Bahia Brown/ Black Leather | Bahia brown | Black | Black/ Bahia brown | Black | Black | Crystal Grey (58U) or Black (51U) |
| 215A | Macchiato/ Black Leather | Macchiato | Black | Black / Macchiato | Macchiato | Black | Macchiato Beige (55U) or Black (51U) |
| 225A (New) | Catalana Beige/ Black Leather | Catalana Beige | Black | Black / Catalana Beige | Black | Black | Black (51U) or Crystal Grey (58U) |
| 801A | Black Nappa Leather Requires AMG Line Interior (DG2PKG). Not with Multicontour Seats (399). AMG Line upholstery (801/885) only available with headliner black (51U) | Black | Black | Black/Black | Black | Black | Black |
| 885A | White/ Black Nappa Leather Requires AMG Line Interior (DG2PKG). Not with Multicontour Seats (399). AMG Line upholstery (801/885) only available with headliner black (51U) | Black white | Black | Black/Black | Black | Black | Black |
| 951A | Black Exclusive Nappa Leather | Black | Black | Black / Black | Black | Black | Black (51U) or Crystal Grey (58U) |



13


Trims



H46 - Brushed Aluminum with Longitudinal Grain



H31 - Natural Grain Grey Oak



04H - Brown Linden



H22 - Natural Grain Brown Walnut



H11 - MANUFAKTUR Piano Lacquer Flowing Lines

| Code | Description | Availability | Price |
|--------------|--|--------------|-------|
| H46 | Brushed Aluminum with Longitudinal Grain | All Models | \$0 |
| H31 | Natural Grain Grey Oak | All Models | \$160 |
| 04H (New) | Brown Linden | All Models | \$160 |
| H22 | Natural Grain Brown Walnut | All Models | \$160 |
| H11 (New) | MANUFAKTUR Piano Lacquer Flowing Lines | All Models | \$850 |



Packages

| Code | Packages | Availability | MSRP |
|-------------------------------|--|------------------------------------|--|
| DX1 (New) | Exclusive Trim Standard on GLE580W4 401 - Ventilated Front Seats U19 - Augmented Video for Navigation 810 - Burmester Surround Sound System w/ Dolby Atmos (incl. 22U Music Streaming & 32U Sound Personalization) | GLE350W4, GLE450W4, GLE450E4 | \$1,600 |
| DX2 (New) | Pinnacle Trim Requires U09 - MB-Tex Dashboard and Door Beltlines (\$350) 640 - LED Intelligent Light System P21 - AIR-BALANCE Package with Fragrance U19 - Augmented Video for Navigation 311 - Temperature Controlled Cupholders 810 - Burmester Surround Sound System w/ Dolby Atmos (incl. 22U Music Streaming & 32U Sound Personalization) 77B - MBUX Interior Assistant 399 - Multicontour Front Seats w/ Massage Function 463 - Head-Up Display 902 - Rapid Heating Front Seats 401 - Ventilated Front Seats C53 - Mercedes Star Pattern Logo Projectors (Front Doors) | All Models | \$5,600 (GLE350W4, GLE450E4, GLE450W4) \$4,150 (GLE580W4) |
| DA2 | Driver Assistance Package 233 - Active Distance Assist DISTRONIC K33 - Extended Reatar in Stop-and-Go Traffic 266 - Active Steering Assist 546 - Active Speed Limit Assist K32 - Active Lane Change Assist K34 - Route-Based Speed Adaptation P20 - Driver Assistance Package Plus 243 - Active Lane Keeping Assist | All Models | \$1,950 |
| DG1 | AMG Line Exterior Standard on GLE580W4 DG1 Wheel - Choice of: RZV - 20" AMG Twin 5-Spoke Wheels (+\$0) RWA - 21" AMG Multispoke Wheels (+\$1,100) 772 - AMG Line Body Styling U28 - Perforated Brake Discs P31 - AMG Line Exterior | GLE350W4, GLE450W4, GLE450E4 | \$3,150 |
| DG2 | AMG Line Interior U26 - AMG Line Floor Mats L5C - Sport steering wheel with flat bottom in Nappa Leather P29 - AMG Line Interior 8xx - Nappa Leather Upholestry (801 or 885) | All Models | \$3,400 (GLE350W4, GLE450E4, GLE450W4) \$1,800 (GLE580W4) |
| DC1 | Night Package Requires AMG Line Exterior (DG1) 720 - Black Roof Rails DC1 Wheel - Choice of: RPJ - 22" AMG Twin 5-Spoke Wheels - Black (+\$2,450) RZW - 20" AMG 5-Spoke Wheels w/ Black Accents (+\$0) RYA - 21" AMG 5-Spoke Wheels w/ Black Accents (+\$1,100) P55 - High-Gloss Black Elements: Front wing, grille lamellas, rear diffuser insert, exterior mirrors, beltline and window trim | All Models | \$400 |
| DB0 | Warmth & Comfort Package \$575 with Pinnacle Trim (DX2) 906 - Heated Armrest 902 - Rapid Heating for Front Seats P68 - Warmth Comfort package | All Models | \$1,050 |
| DB4 | 3rd Row Seat Package Includes Runflat Tires (R66) with 19-20" wheels Includes Tire fit (B51) with 21" wheels. Not with Spare wheel (690). Not available for GLE450E4 847 - 3rd Row Seat Additional 2 USB Type-C ports in 3rd row 567 - Power 2nd Row Seat | GLE350W4, GLE580W4, GLE450W4 | \$2,100 |
| DC5 | Acoustic Comfort Package 596 - Heat and noise insulated laminated glass PAF - Acoustic Comfort Package | GLE580W4, GLE450W4, GLE450E4 | \$1,100 |
| DC8 (Limited Availability) | AIRMATIC Package Standard on GLE580W4. 489 - AIRMATIC Package | GLE450W4, GLE450E4 | \$1,710 |



Options

Factory Options

| Code | Options | Availability | MSRP |
|--------------|---|--------------|---------|
| L2D | Wood/Leather Steering Wheel Requires MANUFAKTUR Piano Lacquer Flowing Lines Trim (H11) and Winter Package (PAV) | All Models | \$600 |
| 293 | Rear Side Airbags | All Models | \$700 |
| 413 | Panorama Power Tilt/Sliding Sunroof | All Models | \$1,000 |
| PAV | Winter Package Includes Heated Steering Wheel (443) & Heated Washer System (875) | All Models | \$450 |
| 550 | Trailer Hitch Includes Increased Towing Capacity (557) Not available as accessory retrofit | All Models | \$600 |
| 553 (New) | Trailer Maneuvering Assist Requires Trailer Hitch (550) | All Models | \$350 |
| 581 | 4-Zone Climate Control | All Models | \$860 |
| 846 | Illuminated Running Boards Not available as accessory retrofit | All Models | \$650 |
| 872 | Heated Rear Seats | All Models | \$500 |
| 883 | Soft Close Doors | All Models | \$550 |
| U09 | MB-Tex Dashboard and Door Beltlines | All Models | \$350 |
| 21U | Dashcam Requires Augmented Video for Navigation (U19) | | \$200 |



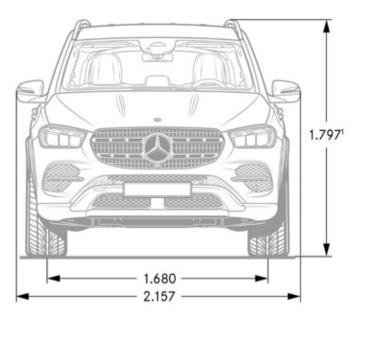
VPC Installed Options

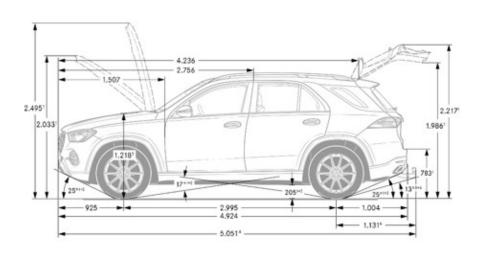
| Code | Options | Availability | MSRP |
|------|---|--------------|-------|
| D03 | Illuminated Star Not with Driver Assistant Package Plus (DA2PKG) | All Models | \$535 |
| D07 | Wheel Locking Bolts | All Models | \$160 |
| D08 | Chrome Door Handle Inserts | All Models | \$100 |
| D11 | Roof Spoiler | All Models | \$685 |
| D26 | Load Sill Protection | All Models | \$220 |
| D43 | All-Season Front/Rear Floormats | All Models | \$170 |
| D53 | All-Season Front/Rear Floormats for Vehicles w/ DB4 | All Models | \$170 |
| D49 | First Aid Kit | All Models | \$35 |



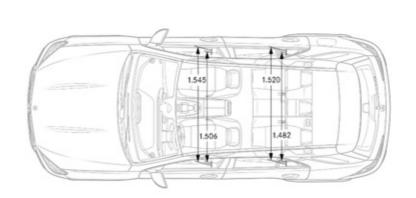
GLE350W4

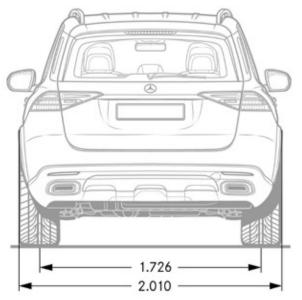
| Drivetrain | |
|---|---|
| Transmission | 9G-TRONIC 9-Speed Automatic Transmission |
| Drive Configuration | All-wheel drive |
| Engine | |
| Engine Configuration | 2.0L Inline-4 Turbo w/ 48V Mild Hybrid System |
| Power (hp) | 255 hp (ICE), 20 hp (ISG) |
| Torque (lb-ft) | 295 lb-ft (ICE), 148 lb-ft (ISG) |
| Compression Ratio | 10:1 |
| Fuel Requirement (Octane) | 91 |
| Fuel Tank Size (gallons) | 22.5 |
| Displacement (cc) | 1,991 |
| Performance | |
| Acceleration 0-60 (sec) | 7.0 |
| Top Speed (mph) | 130 |
| Transmission Speeds | 9 |
| Maximum Load (lbs) | TBD |
| Towing Capacity (lbs) | 7700 |
| Fuel Economy | |
| City Fuel Economy | TBD |
| Highway Fuel Economy | TBD |
| Emission Certification | TBD |
| Exterior Dimensions | |
| Vehicle Length (in.) | 193.9 |
| Vehicle Height (in.) | 70.8 |
| Vehicle Width w/ exterior mirrors (in.) | 84.9 |
| Wheelbase (in.) | 117.9 |
| Curb Weight (lbs) | 4916 |
| Track Width Front/Rear (in.) | 66.14/67.95 |
| Interior Dimensions | |
| Cargo Capacity | TBA |

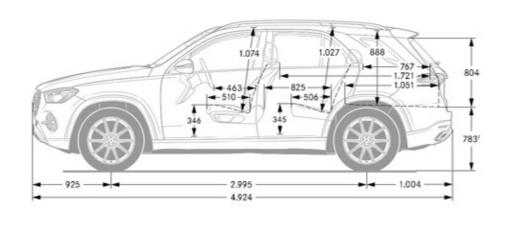


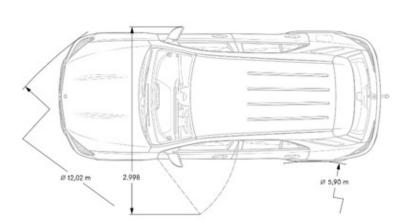


TBA

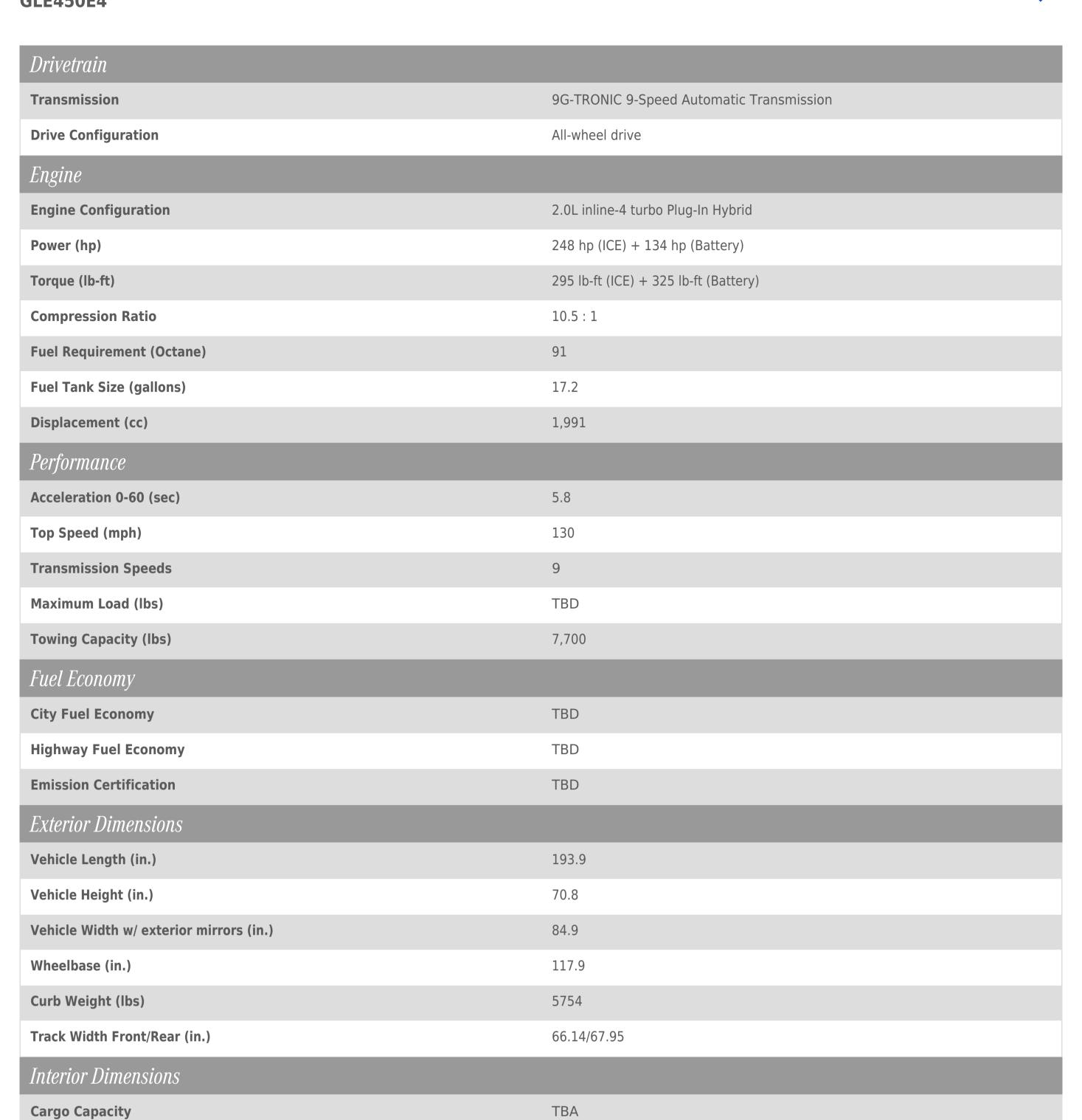


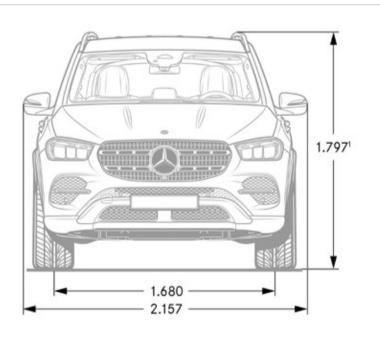


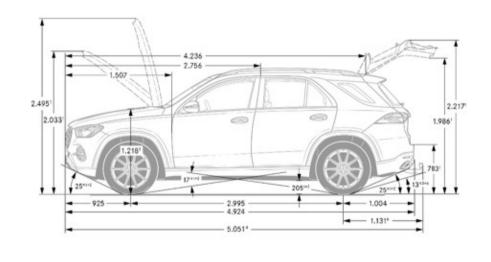




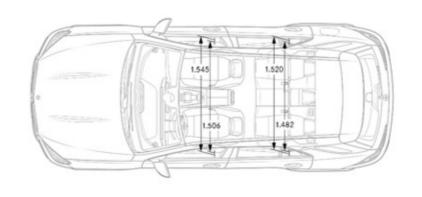


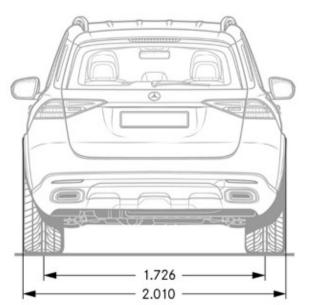


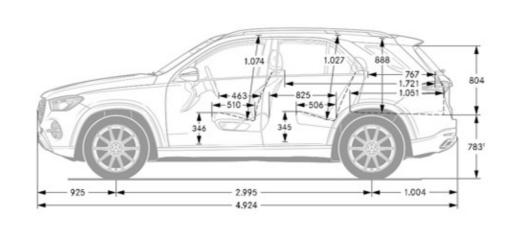


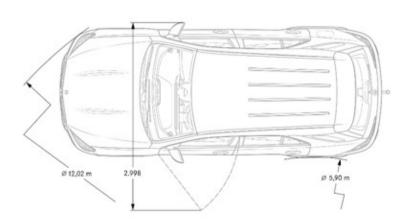


TBA

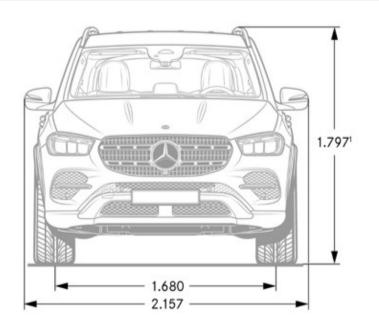










| Drivetrain | |
|---|--|
| Transmission | 9G-TRONIC 9-Speed Automatic Transmission |
| Drive Configuration | All-wheel drive |
| Engine | |
| Engine Configuration | 3.0L inline-6 turbo engine w/ 48V Mild Hybrid System |
| Power (hp) | 375 hp (ICE) 20 hp (ISG) |
| Torque (lb-ft) | 369 lb-ft (ICE) 148 lb-ft (ISG) |
| Compression Ratio | 10.5 : 1 |
| Fuel Requirement (Octane) | 91 |
| Fuel Tank Size (gallons) | 22.5 |
| Displacement (cc) | 2,999 |
| Performance | |
| Acceleration 0-60 (sec) | 5.3 |
| Top Speed (mph) | 130 |
| Transmission Speeds | 9 |
| Maximum Load (lbs) | TBD |
| Towing Capacity (lbs) | 7700 |
| Fuel Economy | |
| City Fuel Economy | TBD |
| Highway Fuel Economy | TBD |
| Emission Certification | TBD |
| Exterior Dimensions | |
| Vehicle Length (in.) | 193.9 |
| Vehicle Height (in.) | 70.8 |
| Vehicle Width w/ exterior mirrors (in.) | 84.9 |
| Wheelbase (in.) | 117.9 |
| Curb Weight (lbs) | 5060 |
| Track Width Front/Rear (in.) | 66.14/67.95 |
| Interior Dimensions | |

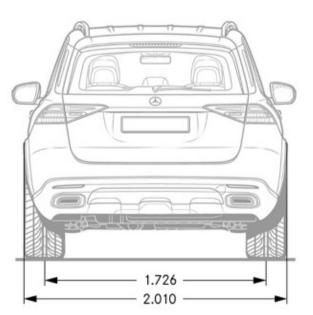


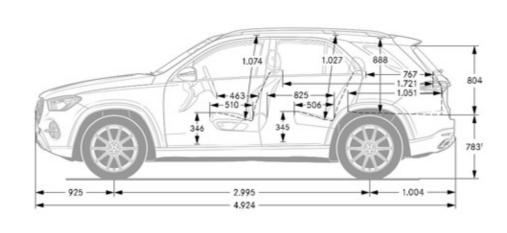


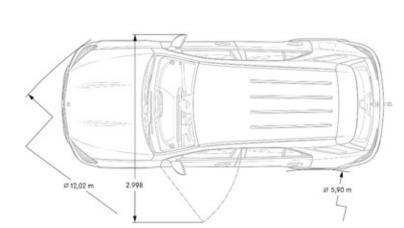
TBA

TBA



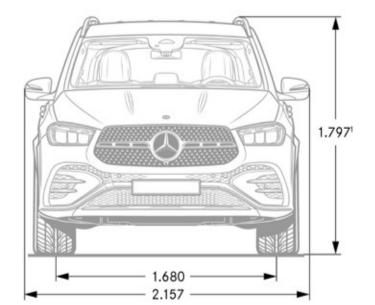


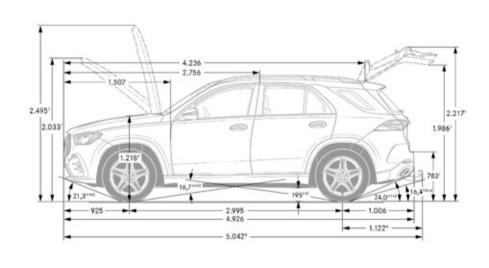




Cargo Capacity

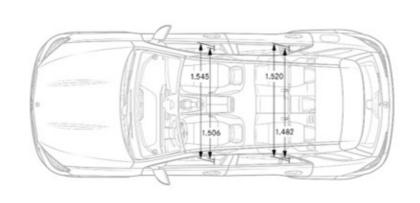
| Transmission9G-TRONIC 9-Speed Automatic TransmissionDrive ConfigurationAll-wheel driveEngine4.0L V8 biturbo w/ 48V Mild Hybrid SystemPower (hp)510 hp (ICE), 22 hp (ISG)Torque (lb-ft)538 lb-ft (ICE), 184 lb-ft (ISG)Compression Ratio10.5:1 | |
|---|--|
| Engine Configuration 4.0L V8 biturbo w/ 48V Mild Hybrid System Power (hp) 510 hp (ICE), 22 hp (ISG) Torque (lb-ft) 538 lb-ft (ICE), 184 lb-ft (ISG) | |
| Engine Configuration4.0L V8 biturbo w/ 48V Mild Hybrid SystemPower (hp)510 hp (ICE), 22 hp (ISG)Torque (lb-ft)538 lb-ft (ICE), 184 lb-ft (ISG) | |
| Power (hp) 510 hp (ICE), 22 hp (ISG) Torque (lb-ft) 538 lb-ft (ICE), 184 lb-ft (ISG) | |
| Torque (lb-ft) 538 lb-ft (ICE), 184 lb-ft (ISG) | |
| | |
| Compression Ratio 10.5:1 | |
| | |
| Fuel Requirement (Octane) 91 | |
| Fuel Tank Size (gallons) 22.5 | |
| Displacement (cc) 3,982 | |
| Performance | |
| Acceleration 0-60 (sec) 4.3 | |
| Top Speed (mph) 130 | |
| Transmission Speeds 9 | |
| Maximum Load (lbs) TBD | |
| Towing Capacity (lbs) 7700 | |
| Fuel Economy | |
| City Fuel Economy TBD | |
| Highway Fuel Economy TBD | |
| Emission Certification TBD | |
| Exterior Dimensions | |
| Vehicle Length (in.) 193.9 | |
| Vehicle Height (in.) 70.8 | |
| Vehicle Width w/ exterior mirrors (in.) 84.9 | |
| Wheelbase (in.) 117.9 | |
| Curb Weight (lbs) TBD | |
| | |
| Track Width Front/Rear (in.) 66.14/68.07 | |




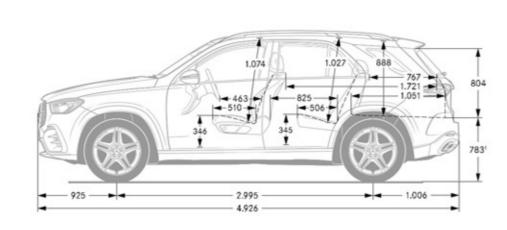


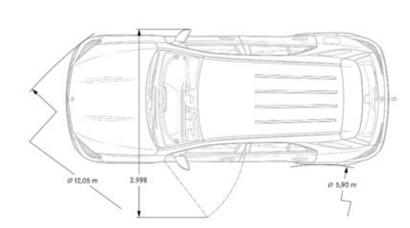
TBA

TBA









Cargo Capacity

GLE 450e 4MATIC Plug-in Hybrid Introduction of the GLE 450e 4MATIC Plug-in Hybrid New GEN4 Plug-In Hybrid Technology • 2.0 L I4 Engine that produces 248 hp paired with an Electric Motor with an

output of 134 hp for a combined 381 hp

Standard AC and DC Charging- up to 60kW (83B)

• EPA Electric Range of 48 Miles

• 23.3kWh battery

Options In Detail

Headlamps LED Headlamps (632) daytime running light Standard Excellent illumination of the road. Unmistakable look by day or night Long operating life LED Reflector technology Color spectrum close to natural daylight high beam reflector low beam reflectors Low energy consumption Adaptive Highbeam Assist is also now standard

LED Intelligent Light System *Included with Pinnacle Trim (DX2)* Advanced LED headlamps and ULTRA RANGE Highbeams • Ultra Range Highbeam produce light at an increased range for maximum illumination of the road and surround area • 84 high-performance LEDs per MULTIBEAM LED module • Low beam and high beam featuring LED projection technology

Standard Exterior vs. AMG Line Exterior

AMG Line Exterior (DG1)

AMG Line Interior (DG2PKG)

Sports steering wheel with flat bottom and shift paddles in silver

Sports seats in Nappa Leather with contrasting topstitching

Floor mats with AMG lettering; sport pedals in stainless steel;

AMG Sport Steering

Requires AMG Line Interior (DG2PKG)

with flattened bottom

• Sport 3-twin-spoke steering wheel

• Finished in nappa leather, heavily

Horizontal twin spokes in high-gloss

black, vertical twin spokes in silver

embossed in the grip area

• Shift paddles in silver chrome

Burmester® Surround Sound System (810) w/

• 13 high-performance speakers precisely configured for the vehicle interior to

• 9-channel DSP amplifier with a total output of 590 watts (7 x 50 W and 2 x

• 2 sound presets: "Pure" as well as "Surround" to generate a virtual all-round

• Smartphone Integration connects the mobile phone with the multimedia

convenient access to the most important apps on your smartphone.

system wirelessly via Apple CarPlay™ or Android Auto™. This gives you

sound, including multi-channel format support for authentic surround sound

120 W) for maximum sound quality with very high volume reserves

• Frontbass® technology with woofers integrated into the body-in-white

Dolby Atmos®, Music Streaming & Sound

ensure well-balanced and very dynamic music reproduction

Control via touch control panels

Wheel (L5C)

chrome

AMG Line Interior (DG2PKG)

Steering Wheel

chrome

Steering Wheel

Wood/Leather Steering

Requires MANUFAKTUR Piano Lacquer

Spokes in high-gloss black with

• Steering wheel paddle shifters in

Operation via Touch Control panels

Personalization

Included in Exclusive Trim (DX1)

• Sound personalisation (32U)

Sound optimisation for the front and rear seats

Option Price: \$350. Only with Trailer Hitch (550)

length.

The Trailer Maneuvering Assist now works via a camera-based system and is also

assist system makes maneuvering with a trailer even easier, more convenient and

speed of 3 mph and an uphill gradient of up to 15 percent. It is also integrated into

MBUX and can be operated intuitively via the touchscreen. In addition to stabilizing

the vehicle/trailer combination when reversing, the system can also guide the trailer

corresponding function once the trailer has reached the desired direction and needs

to reverse in a straight line. The entire maneuvering process can be followed from

different camera perspectives on the central display. Dynamic guide lines show the

path ahead and the vehicle width. The system must be briefly trained. However, no

S MB 1441

European images shown, pre facelift - wheels n/a in US

Load Sill Protection (D26)

markings on the trailer are necessary for the visual measurement of the drawbar

suitable for trailers equipped with a separate stabilization device. The optional

safer. It automatically regulates the steering angle of the towing vehicle up to a

around freely selectable turns of up to 90 degrees. The steering of the towing

allows more precise positioning of the trailer. The driver can also select a

vehicle is operated automatically so that the selected angle is maintained. This

Pre-installation for Online Music Streaming (22U)

with Dolby Atmos®

Standard

Flowing Lines Trim (H11) and Winter

• 3-spoke steering wheel in

silver chrome surround

Wood/leather finish

silver chrome

Wheel (L2D)

Option Price: \$600

Package (PAV)

Upholstery

Other Equipment

interior elements in silver chrome

Standard Exterior

Standard Interior

Nappa Leather Multifunction Steering Wheel (L2B) Standard • 3-spoke steering wheel in nappa leather

• Spokes in high-gloss black with silver chrome surround Steering wheel paddle shifters in silver chrome Operation via Touch Control panels Burmester® Surround Sound System

Wireless Smartphone Integration

10:10

Trailer Maneuvering Assist (553) **7 10.10** Specify trailer type

Trailer Manoeuvring Assist. Start: Start button

9.

Roof Spoiler (D11) 0 S 1 1678 European images shown, pre facelift- wheels n/a in US Load Sill Protector (D26)

Driver Assistance Package (DA2)

Active Distance Assist DISTRONIC (233)

O Active Speed Limit Assist (546)

O Route-based speed adaptation

Active Stop-and-Go Assist

Active Steering Assist

• Evasive Steering Assist

Active Blind Spot Assist

• Traffic Sign Assist (513)

PRE-SAFE® PLUS

Active Lane Keeping Assist

Exit warning function

Active Brake Assist

Extended automatic restart function

O Cornering and Cross-Traffic function

Option price: \$1,950

Option price: \$150 • Contrary to GLE W166, the new GLE will no longer feature a standard chrome load sill guard • The load sill guard is specifically designed for the new GLE bumper shape and does not only cover load sill but also load sill-bumper edge Head-Up Display (463)

Optical and audible warning

Immediate emergency braking

2024 GLE SUV

10/27/2023 13:32:38

22

• Key driver information at a glance (e.g. speed, speed limits, navigation prompts, warnings or settings for the driving assistance systems) without the driver having to take their eyes off the road • Projection of a virtual image measuring approx. 9.45" x 3.15" into the driver's field of vision • Presentation of information in high-resolution and in color, making it clearly legible even on sunny days and at night • Height position of the image, brightness and displayed content can be changed individually via a menu in the instrument cluster and can be stored conveniently via the optional memory function for the driver's seat The climatized seats for driver and front passenger comprise seat heating and seat ventilation – for an ideal seat climate all year round. On hot days they provide you with a pleasantly refreshing temperature thanks to cooling ventilation. On cold days,

Head-Up Display (463) **Included with Pinnacle Trim (DX2)** The Head-Up Display at a glance: Availability of Ventilated Front Seats (401) with MB-Tex Ventilated Front Seats (401) Option Price: \$450

meanwhile, the seat cushions and backrests emit a pleasant warmth. Driver Assistance Package

Gallery

