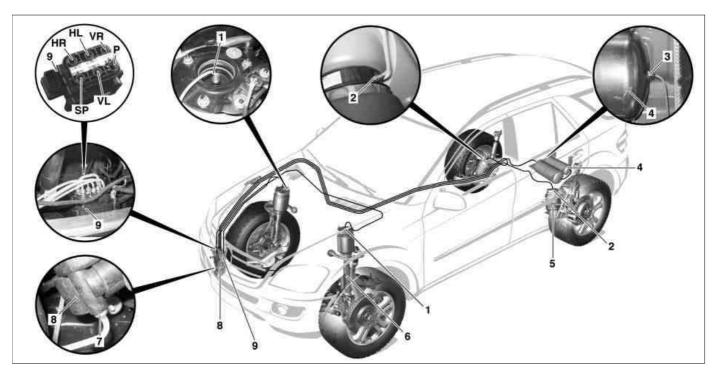
AR32.22-P-8100GZ Check AlRmatic for leaks. 16.08.2016

# Model 164, 166, 292 with code 489 (AIRMATIC)



P32.22-2590-09


#### Show on model 164.1

- 1 Pressure line connection
- 2 Pressure line connection
- 3 Pressure line connection

### Shown on model 166.057

- 3 Pressure line connection
- 4 Central reservoir


- 4 Central reservoir
- 5 Rear air spring
- 6 Front suspension strut
- 7 Pressure line connection
- 8 AIRmatic compressor
- 9 AIRmatic valve unit



P32.22-2498-06

### Shown on model 166.873

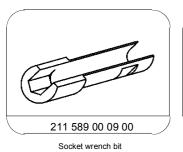
- 3 Pressure line connection
- 4 Central reservoir

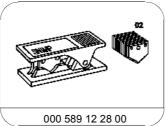


P32.22-2517-06

| i         | Notes on AIRmatic  |  | AH32.22-P-1000-02G2 |
|-----------|--|--|---------------------|
| XX        | Remove/install   |  |                     |
|           | Open engine hood and raise to vertical position                    | Model 164  | AR88.40-P-1000GZ    |
|           | ·  | Model 166  | AR88.40-P-1000GQ    |
|           | Remove covers over suspension strut towers                         | Model 166, 292   |                     |
|           |  | with code 489 (AIRMATIC)   |                     |
| 1         | Check  |  |                     |
| }         | Check pressure line connections (1) on front suspension struts (6) | Wait for approximately 10 to 15 minutes after spraying the leakage detection spray.            |                     |
|           |  | This allows smaller leaks to be detected (bubbles form). Larger leaks are visible immediately. |                     |
|           |  | Leakage detection spray for USA  | *BR00.45-Z-1004-03A |
|           |  | Leak detection spray   | *BR00.45-Z-1002-03A |
|           |  | Socket wrench bit  | *211589000900       |
|           |  |  | *000589122800       |
|           |  | If necessary, use leakage detection spray to check for leakages                                |                     |
|           |  | ↓ Repair AlRmatic pressure line connection   | AR32.22-P-2001-02G  |
| ⚠ Danger! | Risk of death caused by vehicle slipping or                        | Align vehicle between vehicle lift columns and   |                     |
|           | toppling off of the lifting platform.                              | position the four support plates at the vehicle  |                     |
|           |  | lift support points specified by the vehicle manufacturer.                                     |                     |
| ļ         | Lift vehicle on vehicle lift                                       | Thanalactaror.   | AR00.60-P-1000GZ    |
| 5         | Check pressure line connections (2) on rear air springs (5)        | Leakage detection spray for USA  | *BR00.45-Z-1004-03A |
|           |  | Leak detection spray   | *BR00.45-Z-1002-03A |
|           |  | Socket wrench bit  | *211589000900       |
|           |  |  | *000589122800       |
|           |  | If necessary, use leakage detection spray to check for leakages                                |                     |
|           |  | ↓  |                     |
|           |  | Repair AIRmatic pressure line connection   |                     |
|           |  |  | AR32.22-P-2001-02G  |
| 5.1       | Remove rear underfloor paneling                                    | Model 164<br>with code 489 (AIRMATIC)  |                     |
|           |  |  | AR61.30-P-1001GZ    |
| 3.2       | Remove cover of right side cover and remove load compartment floor | Model 166.0<br>with code 489 (AIRMATIC)  |                     |
| 3.3       | Remove lining on the right-hand side of the trunk                  | Model 292<br>with code 489 (AIRMATIC)  |                     |

|    |  |  | AR68.30-P-4800GQC   |
|----|--|--|---------------------|
| 7  | Check pressure line connections (3) on central reservoirs (4)      | Leakage detection spray for USA  | *BR00.45-Z-1004-03A |
|    | (,   | Leak detection spray   | *BR00.45-Z-1002-03A |
|    |  | Socket wrench bit  | *211589000900       |
|    |  | S Knife  | *000589122800       |
|    |  | If necessary, use leakage detection spray to check for leakages  |                     |
|    |  | ↓ Repair AIRmatic pressure line connection   | AR32.22-P-2001-02GZ |
| 0  | Dames of front postion of foundary linear in wight                 | Madal 404  |                     |
| 8  | Remove front section of fender liner in right front fender         | Model 164<br>with code 489 (AIRMATIC)  | AR88.10-P-1310GZ    |
|    |  | Model 166, 292<br>with code 489 (AIRMATIC)   | AR88.10-P-1310GQ    |
| 9  | Check pressure line connection (7) to AIRmatic compressor unit (8) | Leakage detection spray for USA  | *BR00.45-Z-1004-03A |
|    |  | Leak detection spray   | *BR00.45-Z-1002-03A |
|    |  | Socket wrench bit  | *211589000900       |
|    |  | S Knife  | *000589122800       |
|    |  | If necessary, use leakage detection spray to check for leakages  |                     |
|    |  | ↓ Repair AIRmatic pressure line connection   |                     |
|    |  |  | AR32.22-P-2001-02GZ |
| 10 | Remove right front fog lamp  | Model 164.1/8 with code 489 (AIRMATIC)   |                     |
|    |  | Model 164.1  | AR82.10-P-5103GZ    |
|    |  | Model 164.8  | AR82.10-P-5103GY    |
| 11 | Check pressure line connections to AIRmatic valve unit (9)         |  | *BR00.45-Z-1004-03A |
|    |  | Leak detection spray   | *BR00.45-Z-1002-03A |
|    |  | Socket wrench bit  | *211589000900       |
|    |  | S Knife  | *000589122800       |
|    |  | If necessary, use leakage detection spray to check for leakages  |                     |
|    |  | Repair AIRmatic pressure line connection   |                     |
|    |  | The second of th | AR32.22-P-2001-02GZ |
| 12 | Install in the reverse order                                       |  |                     |





Knife

# Repair materials

| Number             | Designation                     | Order number                                  |
|--------------------|---------------------------------|---|
| BR00.45-Z-1002-03A |                                 | Christof Fischer GmbH<br>www.kaeltefischer.de |
| BR00.45-Z-1004-03A | Leakage detection spray for USA | LIQUI MOLY<br>www.liqui-moly.com              |