

R350	Released September 2005	\$48,000
R 500	Released September 2005	\$55,500



Positioning

Class


 Developed to be the innovative solution for multi-faceted lives, the GST is the pinnacle of progressive design

Rationale

- Creates entirely new sports touring segment and sets GST as benchmark within new category
- Acknowledges the GST's new and innovative styling
- Reaffirms Mercedes leadership in design and technology
- Creates solution for those trend setters looking for next big automotive idea



Product Highlights - Exterior








Product Highlights - Interior

Seating Configurations



	Cargo Capacity	Cargo Length
3rd Row Folded Flat	Approx. 42.2 cu. ft.	43"
3rd and 2nd Row Folded Flat	Approx. 85 cu. ft.	63-92"



Product Highlights

R-Class

- 3-Rows of Seats with individual seating for 6 adults
- Longest and widest vehicle in its class for maximum comfort
- · Longest wheelbase in its class for optimum ride stability
- Auxiliary plug for MP3 devices
- Available dual-screen, dual-source Rear Seat Entertainment System*
- Independent audio source in rear control panel for second row seats



Rear Seat Entertainment* - Factory Option

- Optional second-row center console houses optional dual screen Rear Seat Entertainment System.
- Console holds CD/DVD player with AUX sockets
- Allows one occupant to watch movie on one screen, while another passenger can play a game on a second screen.

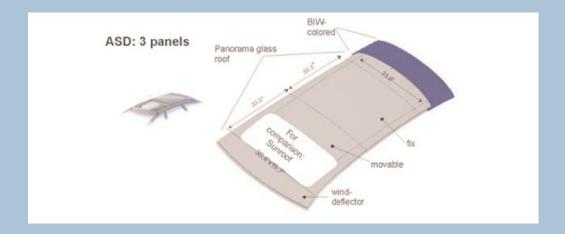




Product Highlights

Panorama Roof

• A large glass Panorama Roof stretches nearly the entire distance between the windshield and the tailgate.







Product Highlights

Key Safety Features

- Two crash boxes of high-strength steel bolted to longitudinal members to absorb low-speed frontal collisions
- Reinforced passenger cell with reinforced doors
- Two-stage front air bags
- Standard window curtain airbags spanning all three rows of seats
- Seat occupancy sensor in front passenger seat for deployment of front passenger airbag
- Rollover sensor to activate belt tensioners and curtain airbags
- Electronic Stability Systems; 4ETS/ESP and ABS/BAS





Product Highlights

Optional Features


- Air Suspension with Active Damping System (+3" ground clearance)
- Bi-Xenon Active curve-illuminating lights with headlamp washers
 - Corner-illuminating foglamps
- harman/kardon Logic 7 System with 6-disc CD Changer (in glove box)
- Power liftgate
- Keyless-Go (only for V8)
- DVD Navigation
- · Power steering column and folding mirrors
- Multi-contour front seats
- Dual-Screen, Dual Source Rear Seat Entertainment System*
- 3-zone climate control



⁼ Delayed Availability



Target Demographics



	Chrysler Pacifica	Cadillac SRX	Nissan Murano	Infiniti FX	(Target)
Gender					
Male	55%	57%	57%	79%	50%
Female	45%	43%	43%	20%	50%
Marital Status					
Married	90%	83%	76%	77%	85%
Single	07%	12%	20%	21%	15%
Age Bracket					
Median	55	61	50	50	52
Total Family Pre-Tax Income					
Median	\$ 93,229	\$ 141,988	\$ 98,413	\$ 145,572	\$150,000
Ethnic Group					
A frican A merican	3%	6%	5%	7%	
Hispanic	3%	3%	3%	4%	Strong Emerged
Asian	2%	1%	7%	3%	Market Targets
White/Caucasian	89%	89%	83%	86%	



Product Highlights

Ordering Process

- The R-Class Dealer Ordering Guide has been streamlined to avoid some of the restrictions experienced with the new M-Class
- Almost all of the various packages can be ordered independently of each other or all together
 - Rear Seat Entertainment System* option requires 2nd Row Center Console
 - Wood/leather steering wheel can only be ordered with the Trim Package on the R350

Typical R-Class Build (Suggested, not required)

R350:

- Choose: one Interior and Exterior color
- Select:
- Premium Package (Which contains)
 - Entertainment Package
 - Panoramic Roof Package
 - DVD Navigation
 - Power Liftgate
 - Tele-Aid (Std. V8)
- Select:
 - Heated Front Seats (Std. V8)
 - Parktronic
 - 3-Zone Climate Control
- · Select one or more of the following
 - Rear Seat Entertainment*
 - Lighting Package
 - Air Suspension Package

<u>R 500:</u>

- Choose: one Interior and Exterior color
- Select:
- Premium Package (Which contains)
 - Entertainment Package
 - Panoramic Roof Package
 - DVD Navigation
 - Power Liftgate
 - Tele-Aid (Std. V8)
- Select one or more of the following:
 - Rear Seat Entertainment*
 - Lighting Package
 - Air Suspension Package
 - 3-Zone Climate Control
 - Parktronic

^{* =} Delaved Availability



Standard Equipment Overview

R350 Engine and Drivetrain

- 3.5L V6 (268 hp)
- 7 Speed automatic transmission
- Permanent 4-Wheel Drive

R500 Engine and Drivetrain

- 5.0L V8 (302 hp)
- 7 Speed automatic transmission
- Permanent 4-Wheel Drive

Codes	Description	R 350	R 500
SM	Rain Sensor	S	S
SM	Window Curtain Airbags for all 3 rows	S	S
SM	Seating for 6 adults (2+2+2)	S	S
SM	6 Cupholders	S	S
100A	Leather Front Seat Inserts w/M-B Tex	S	S
213	Speed-sensitive Steering	0	S
232	Homelink	S	S
242	3-way Memory System (Right)	0	S
245	Compass	S	S
275	3-way Memory System (Left)	0	S
280	Leather Wrapped Steering Wheel	S	S
359	Tele-Aid	0	S
441	Power Steering Column	0	S
494	Occupant Sensor	S	S
528	MCS 2 without Navigation Module	S	S
551	Anti-theft System	S	S
560	8-Way Power Front Seats	S	S
580	2-Zone Climate Control System	S	S
669	Inflatable Spare Tire	S	S
731	Burl Walnut Wood Trim	0	S
840	Privacy Glass	S	S
873	Heated Front Seats	0	S
900	Chrome Exterior Options Package	N/A	S
H04	Brown Birds-eye Maple	S	N/A
R10	18" 5-Twin Spoke Alloy Wheels	N/A	S
R44	17" 7-Spoke Alloy Wheels	S	N/A
U12	Velour Floor Mats	S	S



Optional Equipment Availability

Code	Optional Equipment	R350	R 500
220	Parktronic	\$750	\$750
289	Wood/leather steering wheel (Burl Walnut wood)	\$530	\$530
293	Rear side airbags	\$385	\$385
404/ 405	Multi-Contour front seats	\$780	\$780
536	SIRIUS Satellite Radio - includes 6 month subscription. Factory installed only.	\$500	\$500
575	2nd row Center Console	\$400	\$400
581	3-Zone Climate Control	\$1,050	S
873	Heated front seats	\$690	S
889	Keyless-Go	N/A	\$1,080
890	Power Tailgate	\$520	\$520
R41	18" Wheels (Design II)	\$900	\$250

O = Optional Equipment S = Standard Equipment

^{* =} Delayed Availability N/A = Not Available



Option Package Availability

Opu	on Package Availability		
Code	Value-Added Option Package	R350	R500
326	Premium Package Entertainment Package (6-disc CD Std. V8), Panoramic Roof Package, Power liftgate, DVD Navigation, Tele-Aid (Std. V8).	\$5,400	\$4,400
317	Comfort Package Auto-dimming mirrors, Memory Seats/mirrors (Std. V8), Power folding mirrors, Power steering column (Std. V8), cargo cover & net.	\$1,350	\$625
318	Trim Package Full leather seat surfaces, Burl Walnut Wood (Std. V8), Premium interior lighting (includes chrome exterior trim - Std. V8).	\$1,750	\$1,200
319	Lighting Package Bi-Xenon-Curve illuminating headlights, Headlight Cleaning System & Corner illuminating front foglamps.	\$890	\$890
320	Entertainment Package harman/kardon Logic 7 System, Rear audio controls, CD Changer in glovebox (Std. V8).	\$1,190	\$790
321	AMG Sport Package 19" 5-spoke Wheels, Unique AMG front and rear bumpers.	\$4,500	\$4,200
323	Heating Package Heated rear seats, Heated front seats (Std. V8).	\$1,190	\$690
324	Sunroof Package Electric sunroof, Rear pop-out windows, Double sunvisors.	\$1,490	\$1,490
353	Air Suspension Package 4-wheel air suspension, Speed Sensitive Steering (Std. V8), ADS (Active Damping System).	\$1,400	\$1,200
424	Panoramic Roof Package Panorama roof, Rear pop-out windows, Double sunvisors includes sunshades.	\$2,390	\$2,390
864	Rear Seat Entertainment Package¹ Dual screen-dual sourced system integrated in headrests. Includes 2nd Row Center Console.	\$3,000	\$3,000

^{1 =} Available as of January 2006 Production

MY 2006 R350



Paint and Upholstery Matrix

R350		Standard			Trim Package	
Interior >	Black Leather	Macadamia Leather	Ash Leather	Black	Macadamia	Ash
	Inserts with	Inserts with	Inserts with	Leather	Leather	Leather
	M-B Tex	M-B Tex	M-B Tex	(201)	(204)	(208)
	(101)	(104)	(108)			
Trim >						
	Brown Bi	rdseye Maple Wo	od (H04)	Bur	l Walnut Wood (731)
Exterior y						
Black (040)	X	X	X	X	X	X
Obsidian Black* (197)	X	X	X	X	X	X
Alpine Rain* (349)	X	X	X	X	X	X
Capri Blue* (359)	X	X	X	X	X	X
Barolo Red* (544)	X	X	X	X	X	X
Desert Silver* (693)	X	X	X	X	X	X
Pewter* (723)	X	X	X	X	X	X
Iridium Silver* (775)	X	X	X	X	X	X
Everest Green*1 (816)	X	X	X	X	X	X
Alabaster White (960)	X	X	X	X	X	X

X = Standard Offering
* = Metallic Paint

1 = Delayed Availability

MY 2006 R 500



Paint and Upholstery Matrix

R500		Standard			Trim Package	
Interior >	Black Leather Inserts with M-B Tex (101)	Macadamia Leather Inserts with M-B Tex (104)	Ash Leather Inserts with M-B Tex (108)	Black Leather (201)	Macadamia Leather (204)	Ash Leather (208)
Trim ►	Burl Walnut Wood (731)		Burl Walnut Wood (731)		731)	
Exterior Y						
Black (040)	X	X	X	X	X	X
Obsidian Black* (197)	X	X	X	X	X	X
Alpine Rain* (349)	X	X	X	X	X	X
Capri Blue* (359)	X	X	X	X	X	X
Barolo Red* (544)	X	X	X	X	X	X
Desert Silver* (693)	X	X	X	X	X	X
Pewter* (723)	X	X	X	X	X	X
Iridium Silver* (775)	X	X	X	X	X	X
Everest Green*1 (816)	X	X	X	X	X	X
Alabaster White (960)	X	X	X	X	X	X

X = Standard Offering
* = Metallic Paint

1 = Delayed Availability



Wheels



7-Spoke Design -Std. on V6 235/65 R17"



5-Spoke Design - AMG Optional on V6 or V8 255/50 R19"



10-Spoke Design Optional on V6 or V8 255/55 18"



5-Twin-Spoke Design Std. on V8 255/55 18"



Technical Specifications

	R350	R 500		
Vehicle Type	Four-door, six-passenger sports touring vehicle			
Chassis				
Engine	90-degree V6	90-degree V8		
Engine Material	Alum			
Valvetrain	Double overhead camshaft per cylinder bank,	Single overhead camshaft per cylinder bank,		
Valvetiani	two intake valves and two exhaust valves per cylinder	two intake valves and one exhaust valve per cylinder		
Displacement (cu. in./cc)	227 / 3,498	303.0 / 4,966		
Bore (in./mm)	3.66 / 92.9	3.81 / 96.8		
Stroke (in./mm)	3.39 / 86	3.31 / 84		
Compression ratio	10.5:1	10.0:1		
Horsepower @ rpm	268 @ 6,000	302 @ 5,600		
Torque (lb-ft.) @ rpm	258 @ 2,400 - 5,000	339 @ 2,700 - 4,750		
Intake System	Sequential fuel injection, electronic throttle control, t			
Engine management	ME 9.7 engine control with one ignition coil	ME 2.8 engine control with phase-shifted twin		
Lingine management	over one spark plug per cylinder	spark plugs per cylinder, two coils per cylinder		
Maximum engine speed	6,0			
Transmission	· · · · · · · · · · · · · · · · · · ·	d automatic, Touch Shift manual controls		
Gear ratios	Seven-speed electronically controlled	d automatic, Touch Shirt manual controls		
Total ratios	4.38:1	4.38:1		
2	2.86: 1	2.86: 1		
3	1.92: 1	1.92: 1		
4	1.37:1	1.37:1		
5	1.00:1	1.00:1		
6	0.82:1	0.82:1		
7	0.73:1	0.73:1		
R	3.42:1	3.42:1		
R2 "comfort mode"	2.23:1	2.23:1		
Final drive	3.90:1	3.70:1		
Stability control	ESP Electronic Stability program integrating			
Traction control		with brake and throttle intervention		
Suspension	Four-wheel in			
front	Upper and lower control arms, coil springs, gas shock absorbers, stabilizer bar			
	(optional Airmatic system with air springs and ADS adaptive damping)			
rear	Four-link, coil spring	e shook ahsorbars		
i cai		ith air springs and ADS adaptive damping)		
Steering		draulic power assist		
Turns, lock-to-lock	3.6			
Turning radius (ft.)	40.7			
Wheels	7.5 x 17-inch alloy	8.0 x 18-inch alloy		
Tires standard	235 / 65 R17 104H (all season)	255 / 55 R18 105H (all season)		
optional				
Brakes	Hydraulic power assisted 4-wheel discs with 4-channel ABS anti-lock, Brake Assist Syst			
Disc diameter (in./mm) front	13.0 / 330; vented	13.8 / 351; vented		
rear	13.0 / 330; solid	13.0 / 330; vented		
Disc thickness (in./mm) front	1.26	1.26		
rear	0.55	0.87		



Technical Specifications

	R350	R500		
Exterior Dimensions (in./mm)				
Wheelbase	126.6 / 3,215			
Length	203 / 5,157			
Width (mirrors folded)	75.7 /	1,968		
Height (without Roof Rails)	65.2 /	1,656		
Ground Clearance	5.8			
Track front	65.5 /	1,665		
rear	65.3 /	1,658		
Curb weight (lbs.)	4,766	4,845		
Aerodynamic drag (Cd)	0.31	0.32		
Frontal area	2.74	2.76		
Interior Dimensions (in./mm)				
Head room (with sunroof) front	39.8" / 1	,010 mm		
2nd row	40.4" / 1	,027 mm		
3rd row	37.2" / 9	946 mm		
Leg room front	39.8" / 1	,012 mm		
2nd row	36.2" / 9	920 mm		
3rd row	32.4" / 8	825 mm		
Shoulder room front	60.3 / 1,530 mm			
2nd row	59.6" / 1,514 mm			
3rd row	52.8" / 1,342 mm			
Cargo Length 3rd row up	19.4"			
3rd row backrest down	43	3"		
2nd & 3rd row folded flat	63-9			
Cargo floor width	44.	5"		
Capacities				
Cabin volume (cu. ft.)	TBD			
Cargo volume (cu. ft.) seats up	15.3			
3rd row down	42			
2nd & 3rd rows down	8,			
Gross vehicle weight (lbs.)	6,305 6,382			
Maximum total payload	1,620			
(includes 5 passengers, lbs.)				
Fuel Tank (gallons)	21.3			
Performance				
0-60 (seconds)	8.1 6.7			
Top speed (mph)	130 (electronically limited)			
Fuel mileage, city/hwy	16 city / 21 hwy 13 city / 18 hwy			

Technical information is preliminary and is subject to change