

MODEL 221.0 /1














P82.86-5361-09

- 1 Covering
- 2 Bolts
- 3 Cover frame
- 4 Cover

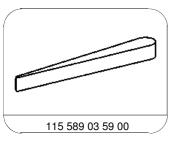
5 Bolt

**Bolts** 

6

- 7 Electrical connectors
- 8 Electrical connector (for code (864) Rear entertainment system)
- A40/3 COMAND control unit

XX	Remove/install		
<b>(3)</b>	Information on preventing damage to electronic components due to electrostatic discharge		AH54.00-P-0001-01A
1.1	Temporarily store basic data of COMAND control unit (A40/3) in STAR DIAGNOSIS	When replacing COMAND control unit (A40/3).	
		i Installation: Copy temporarily stored basic data to new COMAND control unit (A40/3).	
<b>⊯</b> AD	Connect STAR DIAGNOSIS and read out fault memory		AD00.00-P-2000-04A
		STAR DIAGNOSIS diagnosis system	*WH58.30-Z-1048-13A
2	Switch off ignition and remove transmitter key or Keyless Go start/stop button from EIS [EZS] control unit	i Keyless Go start/stop button only for vehicles with code (889) Keyless Go.	
3	Unclip panel (1)	3	*115589035900
4	Unscrew bolts (2)	Rechargeable drill / screwdriver	*WH58.30-Z-1007-20A
5	Open cover frame (3) and fold covers (4) of bolts (5) inwards and up		
6	Undo bolts (5) and close covers (4)	Rechargeable drill / screwdriver	*WH58.30-Z-1007-20A
7	Close and remove cover frame (3)		
8	Undo bolts (6) and remove COMAND control unit (A40/3), until the electrical connectors (7) are accessible	Rechargeable drill / screwdriver	*WH58.30-Z-1007-20A
		The bolts (6) remain on the COMAND control unit (A40/3).	
		(i) Installation: Carefully slide in COMAND control unit (A40/3) to avoid damage to electrical lines and fiber optic cables.	
9	Disconnect electrical connectors (7)		
(9)	Notes on avoiding damage to fiber optical cables during repair work		AH82.60-P-0001-05AK
10.1	Disconnect electrical plug (8)	For vehicles with code (864) Rear entertainment system	
11	Remove COMAND control unit (A40/3)		
12	Install in the reverse order		



Long wedge

## Commercially available tools

Number	Designation	
WH58.30-Z-1048-13A	STAR DIAGNOSIS diagnosis system, Compact Passenger Car	6511 1801 00
WH58.30-Z-1007-20A	Cordless drill/driver	