

MODEL 222.0/1/9







P68.10-4604-09

- 1 Glove compartment
- 2 Screw
- 3 Electrical connector

- 4 Electrical connector
- 5 Screw

- 1 Glove compartment
- 6 Screw
- 7 Screw
- 8 Air duct
- 9 Hose
- 10 Fragrance generator connection





P68.10-4612-04

| XX | Remove/install | | |
|----|--------------------------------------------------------------------------------------------------------------------|------------------------------------------------------------------------------------------|---------------------|
| 1 | Remove flacon from glove compartment | Vehicles with CODE P21 (AIR BALANCE package) | |
| 2 | Remove trim piece from passenger side instrument panel | | AR68.10-P-1180LF |
| 3 | Remove cover below right dashboard | | AR68.10-P-1520LF |
| 4 | Unscrew bolt (7) and remove air duct | | |
| 5 | Remove screw/bolt (6) | | |
| 6 | Remove screw/bolt (5) | Nm Bolt, front passenger airbag unit to cross | *BA91.60-P-1002-01I |
| | | member | |
| 7 | Remove bolts (2) | | |
| 8 | Pull glove compartment (1) out of instrument panel basic carrier until electrical connectors (3, 4) are accessible | | |
| 9 | Detach electrical connections (3, 4) | i Electrical connector (3) only present on vehicles with CODE P21 (AIR BALANCE package). | Page 4 of 0 |

| 10 | Remove hose from glove compartment ventilation | | |
|----|-------------------------------------------------------|----------------------------------------------|--|
| 11 | Separate hose (9) from odor generator connection (10) | Vehicles with CODE P21 (AIR BALANCE package) | |
| 12 | Remove glove compartment (1) | | |
| 13 | Install in the reverse order | | |

Nm Airbag

| Number | Designation | MODEL 222 |
|--------------------|------------------------------------------------------|-----------|
| BA91.60-P-1002-01I | Bolt, front passenger airbag unit to cross member Nm | 3,5 |