
AH01.30-P-1000-02MM	Notes on sealant path for front cover to cylinder	
	head xxx	


Engine 152.9, 157, 176, 177, 178, 276, 278

Shown on engine 157, 276, 278



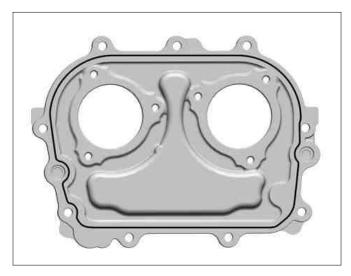
P01.30-2548-11

Shown on engine 152.9



P01.30-2406-11

Shown on engine 176, 177, 178



P01.30-2481-11

 $\begin{tabular}{ll} \hline {\bf i} & Only apply sealant to specified area in the form of a bead with a height and width of 1.0 mm (<math>\pm 0.3$ mm). Process the sealant within a period of 10 minutes. Do not spread the sealant bead.

The sealing surface must be cleaned.
Use only the sealant listed in the repair products.
Install front cover within a period of 10 minutes after applying the sealant.