Model 204.0 (except 204.077), 204.2 (except 204.277), 204.3

with code 409 (Left/right front multicontour seat)

Model 207, 212, 218

with code 409 (Left/right front multicontour seat)

Model 463.202/236/237

as of model year 2010 up to model year 2013 with code SM7 (Left front multicontour seat) with code SM8 (Front passenger multicontour seat)

463.222/270/271/303/340/341

as of model year 2010 up to model year 2013 with code SM7 (Left front multicontour seat)

with code SM8 (Front passenger multicontour seat)

Model 463,242

Model

as of model year 2013 up to model year 2015

with code S52 (Left/right individual seats in rear with seat heater)

Model 463.306/336


as of model year 2010 up to model year 2013 with code SM7 (Left front multicontour seat)

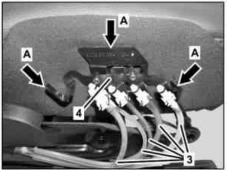
with code SM8 (Front passenger multicontour seat)


Model 463.346

as of model year 2010 up to model year 2013 with code SM7 (Left front multicontour seat) with code SM8 (Front passenger multicontour seat)

/FACELIFT 2012







P91.25-2419-09

Shown on model 204, on removed left front seat

1 Control valve 3 Pneumatic lines 2 Catch hook 4 Bracket

\mathbb{X}	Remove/install	

	shown, upwards at an angle out of the holder (4) and the pneumatic lines (3) and remove	i Installation: Check sealing rings of pneumatic lines (3) for damage, replace if necessary. Ensure that control valve (1) is correctly seated in the guides (arrows A) of the bracket (4).	
2	Install in the reverse order		