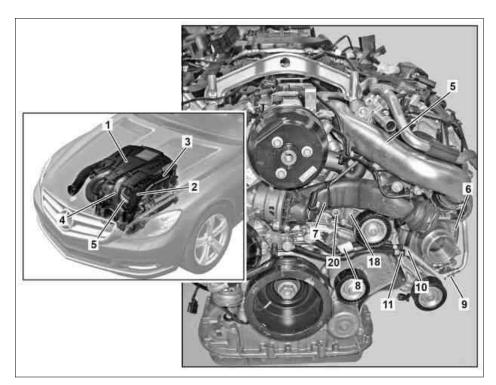
Engine 157, 278 in model 212, 218

Engine 278 in model 207

AR18.20-P-3471ELB

Shown on model 207 with engine 278 except code 139 (measures for engine coolingM157/M278) and except code 803 (model year 2013)


- 1 Central engine cover
- 2 Left engine air intake duct
- 3 Left air filter housing
- 4 Engine charge air duct
- 5 Engine charge air duct
- 6 Turbocharger
- 7 Coolant thermostat housing
- 8 Bracket
- 9 Bracket
- 10 Coolant line
- 11 Retaining clamp
- 18 Oil filter housing
- 20 Screw plug



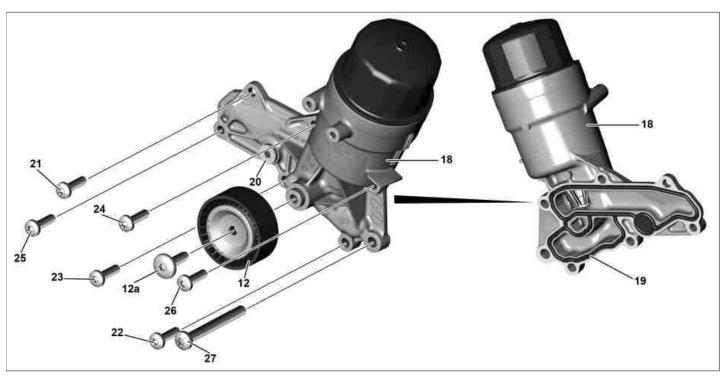
P18.20-2102-06

Shown on model with engine 278 except code 139 (measures for engine cooling M157/M278) and except code 803 (model year 2013)

- 9 Bracket
- 10 Coolant lines
- 11 Retaining clips
- 12 Guide pulley
- 18 Oil filter housing
- 20 Screw plug
- 21 Screw
- 22 Screw
- 23 Screw
- 24 Screw
- 25 Screw
- 26 Screw27 Screw



P18.20-2104-06



P18.20-2103-09

12	Guide pulley	20	Screw plug	24	Screw
12a	Screw	21	Screw	25	Screw
18	Oil filter housing	22	Screw	26	Screw
19	Seal	23	Screw	27	Screw

⚠ Warning	Risk of injury to skin and eyes suffering scalding from contact with hot coolantspray. Risk of poisoning from swallowing coolant.	Do not open cooling system unless coolant temperature is below 90 °C. Open cap slowly and release the pressure. Do not pour coolant into beverage containers. Wear protective gloves, protective clothing and safety glasses.	AS20.00-Z-0001-01A
⚠ Warning	Risk of injury . Skin or eye injuries may result when handling hot or glowing objects.	Wear protective gloves, protective clothing and safety glasses, if necessary.	AS00.00-Z-0002-01A
⚠ Caution	Risk of injury caused by scraping or cutting body parts on sharp vehicle parts	Always wear protective gloves when working on or near sharp and non-deburred vehicle parts. Deburr repair panels.	AS00.00-Z-0017-01A
⚠ Caution	Risk of injury to skin and eyes due to handling of engine oil. Risk of poisoning caused by swallowing engine oil	Wear protective gloves, protective clothing and safety glasses. Do not fill engine oil into beverage containers.	AS18.00-Z-0001-01A
	Notes on avoiding damage through contamination and foreign objects		AH00.00-P-5000-01A
	Notes on safety-relevant components		AH00.00-Z-0019-01A
XX	Remove/install		
1	Remove central engine cover (1)	i Installation: Only install central engine cover (1) after the leak test.	
2	Remove left engine intake air duct (2)		
3	Remove oil lines of engine oil cooler with brackets for oil filter housing (18), cylinder head cover and timing case cover, set aside and close off connections using suitable stop plugs	Engine 157, 278 in model 212, 218 with code 139 (M157/M278 engine cooling measures) with code 803 (Model year 2013) Engine 278 in model 207 with code 139 (M157/M278 engine cooling measures) with code 803 (Model year 2013) Mm Bolt, bracket for oil cooler line to engine Mm Bolt, oil cooler line to oil filter housing	*BA18.30-P-1006-01G *BA18.30-P-1005-01G

		Record plug	*129589009100
4	Remove left air filter housing (3)		
5	Remove engine charge air duct (4, 5)		AR09.41-P-8620ELB
6	Drain off coolant	Engine 278 in model 207	AR20.00-P-1142FH
		Engine 157, 278 in model 212, 218	AR20.00-P-1142EL
		i Installation: Only install lower engine compartment paneling after leak test.	
7	Remove poly-V belt		AR13.20-P-0001ELB
8	Remove coolant thermostat housing (7)		AR20.10-P-2460ELB
9	Remove bracket (8) from timing case cover	Nm M6×1	*BA00.10-P-1002-04A
10	Remove bracket (9)	Nm Bolt, coolant line clamp to bracket	*BA09.40-P-1009-01R
11	Remove retaining clamp (11)	Engine 157, 278 in model 212, 218 except code 139 (M157/M278 engine cooling measures) except code 803 (Model year 2013) Engine 278 in model 207 except code 139 (M157/M278 engine cooling measures) except code 803 (Model year 2013)	
12	Remove bolt (12a) and remove guide pulley (12)		AR13.20-P-0001ELB
13	Remove coolant lines (10) from coolant pump and close off connections using suitable stop plugs	Engine 157, 278 in model 212, 218 except code 139 (M157/M278 engine cooling measures)	AR20.20-P-7440ELB
		except code 803 (Model year 2013) Engine 278 in model 207 except code 139 (M157/M278 engine cooling measures) except code 803 (Model year 2013)	
		Engine 157, 278 in model 212, 218 with code 139 (M157/M278 engine cooling measures) with code 803 (Model year 2013) Engine 278 as of 3/1/12 in model 207.3/4 with code 139 (M157/M278 engine cooling measures) with code 803 (Model year 2013)	AR20.20-P-7443ELB
		S Record plug	*129589009100
14	Remove screw/bolts (21, 22, 23, 24, 25, 26, 27) and remove oil filter housing (18) from timing case cover	Bolt plan for oil filter housing	AR18.20-P-3471-01MMB
		Installation: Always observe tightening sequence for oil filter housing (18). Damage and leaks can occur on oil filter housing (18) or timing case cover otherwise. Installation: Replace seal (19).	
		Nm Engine 157Screw plug to oil filter housing	*BA18.20-P-1002-01Z
		Engine 1578olt, oil filter housing to timing case cover	*BA18.20-P-1003-01Z
		Im Engine 278Screw plug to oil filter housing	*BA18.20-P-1005-01Y
		Engine 278Bolt, oil filter housing to timing case cover	*BA18.20-P-1006-01Y
15	Install in the reverse order		
16	Check engine oil level and correct		
⊯ AP			AP18.00-P-1811MP
⚠ Warning	Risk of accident from vehicle starting off by itself when engine running. Risk of injury (bruises and burns) resulting from working on the engine while it is being started or when it is running.	Secure vehicle to prevent it from starting off by itself. Wear buttoned-up and snug-fitting work clothes. Do not touch hot or rotating parts.	AS00.00-Z-0005-01A
17	Perform an engine test run and check engine for proper operation and leaktightness		
19	Install lower engine compartment paneling Install central engine cover (1)		AR61.20-P-1105EW

Nm Metric screws/bolts and nuts as per MBN 10 105, 10 143

Number	Designation		8.8	10.9
BA00.10-P-1002-04A	M6×1	Nm	9	13

Nm Turbocharger

Number	Designation		Engine 157	Engine 278
BA09.40-P-1009-01R	Bolt, coolant line clamp to bracket	Nm	9	9

Nm Oil filter

Number	Designation E		Engine 157		
BA18.20-P-1002-01Z	Screw plug to oil filter housing	j N	V12	Nm	20

Nm Oil filter

Number	Designation				Engine 157
BA18.20-P-1003-01Z	Bolt, oil filter housing to timing case cover	M7	Stage 1	Nm	5
			Stage 2	Nm	14
		M8	Stage 1	Nm	5
			Stage 2	Nm	20

Nm Oil filter

Number	Designation		Engine 278	
BA18.20-P-1005-01Y	Screw plug to oil filter housing	M12	Nm	20

Nm Oil filter

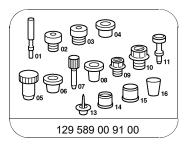
Number	Designation				Engine 278
BA18.20-P-1006-01Y	Bolt, oil filter housing to timing case cover	M7	Stage 1	Nm	5
			Stage 2	Nm	14
		M8	Stage 1	Nm	5
			Stage 2	Nm	20

Nm Oil cooling system

Number	Designation		Engine 157	Engine 278
BA18.30-P-1005-01G	Bolt, oil cooler line to oil filter housing	Nm	9	8

Nm Oil cooling system

Number	Designation		Engine 157	Engine 278
BA18.30-P-1006-01G	Bolt, bracket for oil cooler line to engine	Nm	_	8



Record plug